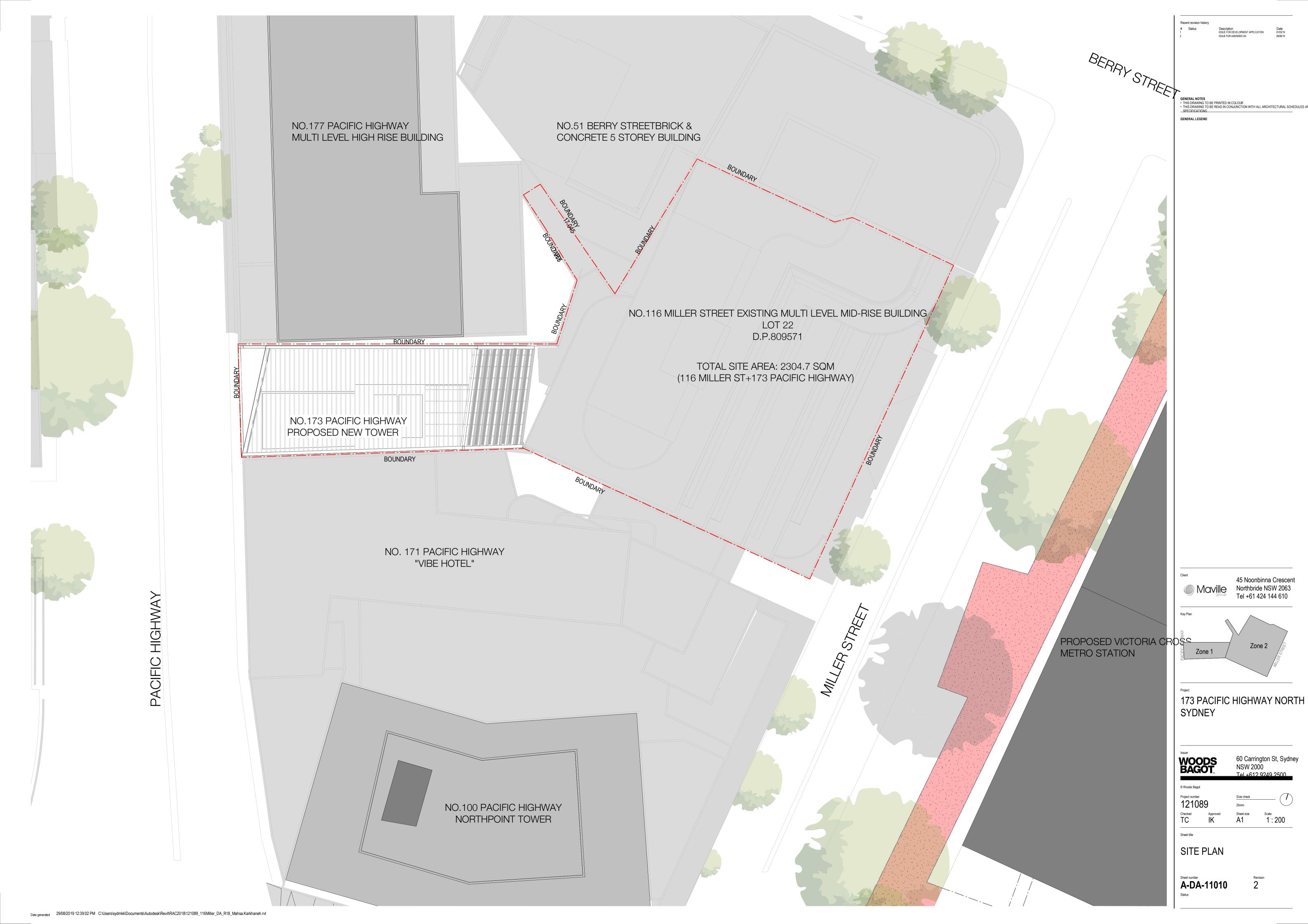
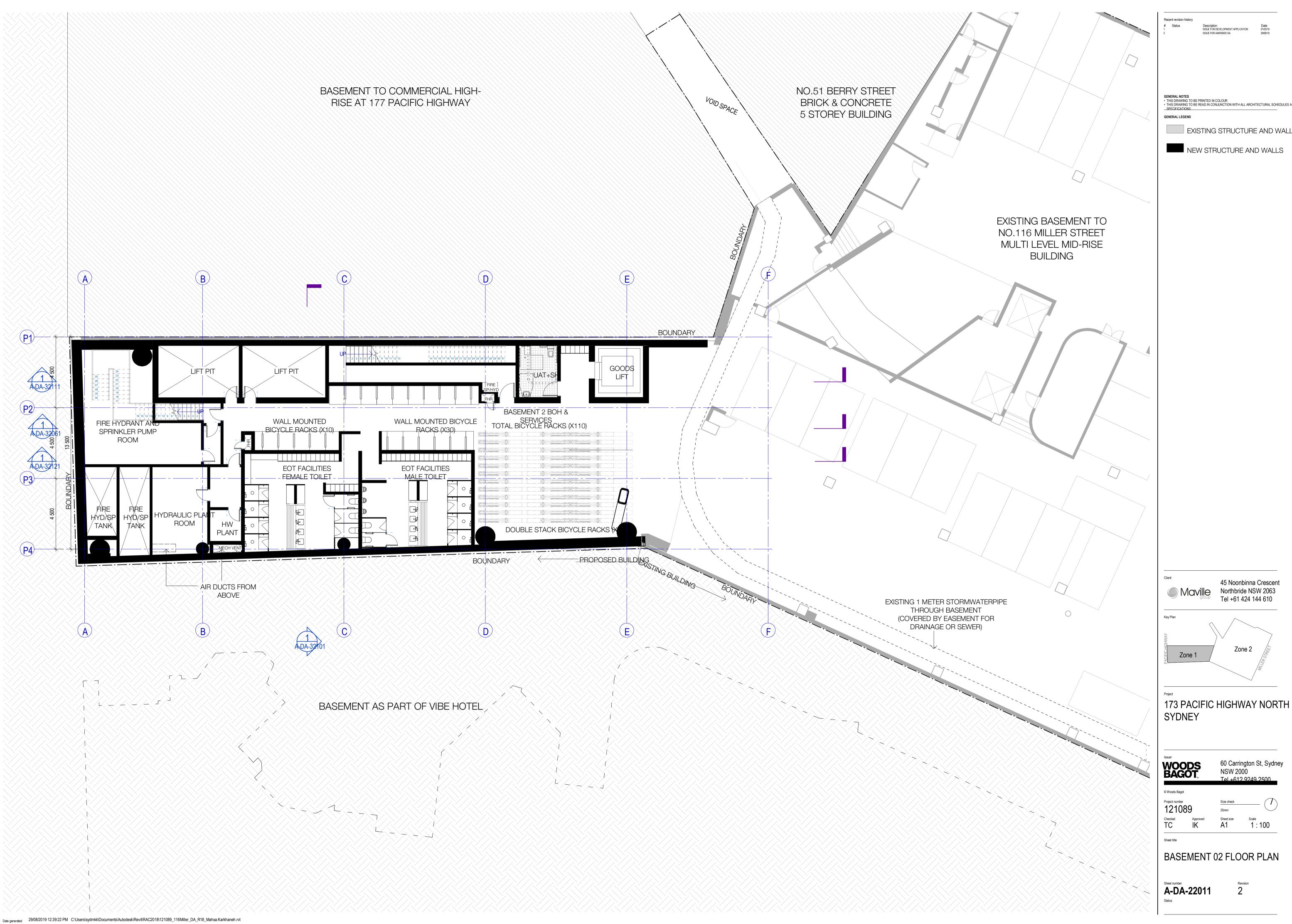
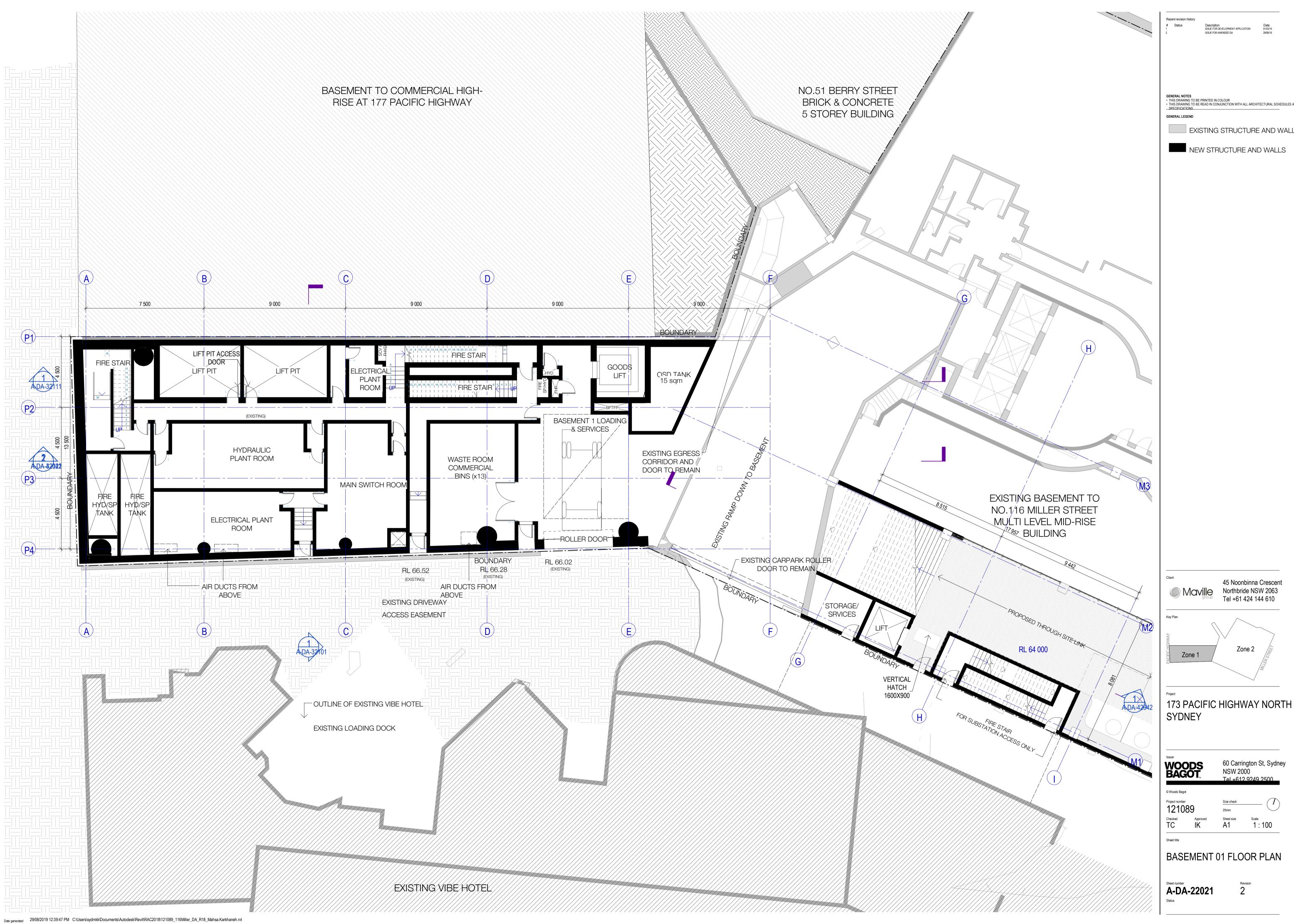


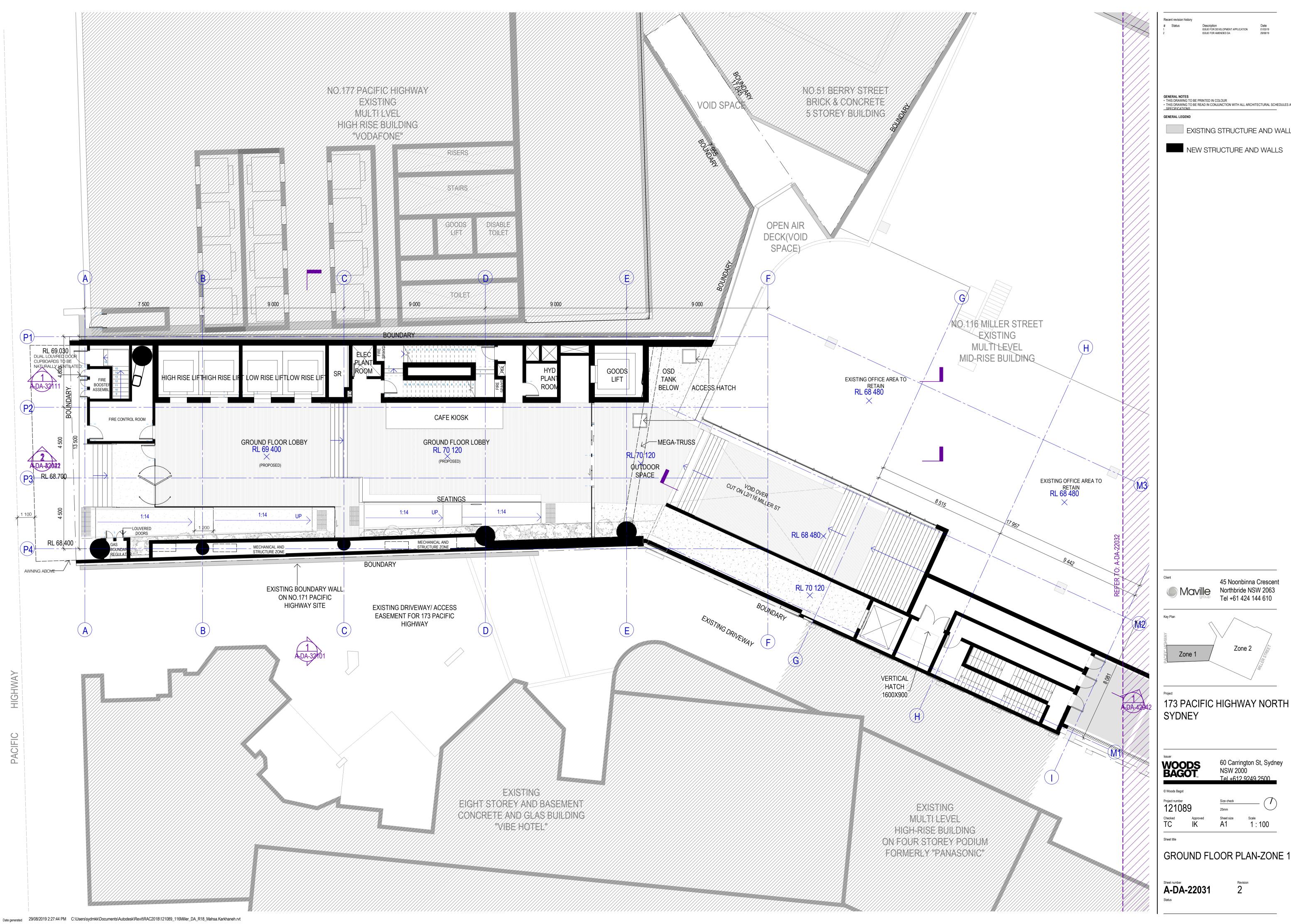
DRAWING LIST								
Drawing Number	Sheet Title	Current Revision	Current Revision Date	Current Revision Description				
A-DA-00001	COVER SHEET	2	29/08/19	ISSUE FOR AMENDED DA				
A-DA-11010		2	29/08/19	ISSUE FOR AMENDED DA				
A-DA-22011 A-DA-22021	BASEMENT 02 FLOOR PLAN BASEMENT 01 FLOOR PLAN	2 2	29/08/19 29/08/19	ISSUE FOR AMENDED DA				
A-DA-22031	GROUND FLOOR PLAN-ZONE 1	2	29/08/19	ISSUE FOR AMENDED DA				
A-DA-22032	GROUND FLOOR PLAN-ZONE 2	2	29/08/19	ISSUE FOR AMENDED DA				
A-DA-22041		2	29/08/19					
A-DA-22051 A-DA-22061	LEVEL 02 FLOOR PLAN LEVEL 03 FLOOR PLAN	2 2	29/08/19 29/08/19	ISSUE FOR AMENDED DA				
A-DA-22071	LEVEL 04 FLOOR PLAN	2	29/08/19	ISSUE FOR AMENDED DA				
A-DA-22081	LEVEL 05 FLOOR PLAN	2	29/08/19	ISSUE FOR AMENDED DA				
A-DA-22091 A-DA-22101	LEVEL 06 FLOOR PLAN LEVEL 07 FLOOR PLAN	2 2	29/08/19 29/08/19	ISSUE FOR AMENDED DA				
A-DA-22101 A-DA-22111	LEVEL 07 FLOOR FLAN	2	29/08/19	ISSUE FOR AMENDED DA				
A-DA-22121	LEVEL 09 FLOOR PLAN	2	29/08/19	ISSUE FOR AMENDED DA				
A-DA-22131	LEVEL 10 FLOOR PLAN	2	29/08/19	ISSUE FOR AMENDED DA				
A-DA-22141 A-DA-22151	LEVEL 11 FLOOR PLAN LEVEL 12 FLOOR PLAN	2 2	29/08/19 29/08/19	ISSUE FOR AMENDED DA				
A-DA-22161	LEVEL 13 FLOOR PLAN	2	29/08/19	ISSUE FOR AMENDED DA				
A-DA-22171	LEVEL 14 FLOOR PLAN	2	29/08/19	ISSUE FOR AMENDED DA				
A-DA-22181	LEVEL 15 FLOOR PLAN	2	29/08/19	ISSUE FOR AMENDED DA				
A-DA-22191 A-DA-22201	LEVEL 16 FLOOR PLAN LEVEL 17 FLOOR PLAN	2 2	29/08/19 29/08/19	ISSUE FOR AMENDED DA				
A-DA-22201	LEVEL 18 FLOOR PLAN	2	29/08/19	ISSUE FOR AMENDED DA				
A-DA-22221	LEVEL 19 FLOOR PLAN	2	29/08/19	ISSUE FOR AMENDED DA				
A-DA-22231	LEVEL 20 FLOOR PLAN	2	29/08/19	ISSUE FOR AMENDED DA				
A-DA-22241 A-DA-22251	LEVEL 21 FLOOR PLAN LEVEL 22 FLOOR PLAN	2 2	29/08/19 29/08/19	ISSUE FOR AMENDED DA				
A-DA-22251 A-DA-22261	LEVEL 23 FLOOR PLAN	2	29/08/19	ISSUE FOR AMENDED DA				
A-DA-22271	LEVEL 24 FLOOR PLAN	2	29/08/19	ISSUE FOR AMENDED DA				
A-DA-22281	LEVEL 25 FLOOR PLAN	2	29/08/19	ISSUE FOR AMENDED DA				
A-DA-22291	LEVEL 26 FLOOR PLAN LEVEL 27 FLOOR PLAN	2 2	29/08/19 29/08/19	ISSUE FOR AMENDED DA				
A-DA-22301 A-DA-22311	LEVEL 28 FLOOR PLAN	2 2	29/08/19	ISSUE FOR AMENDED DA				
A-DA-22321	LEVEL 29 FLOOR PLAN	2	29/08/19	ISSUE FOR AMENDED DA				
A-DA-22331	LEVEL 30 FLOOR PLAN	2	29/08/19	ISSUE FOR AMENDED DA				
A-DA-22341		2	29/08/19	ISSUE FOR AMENDED DA				
A-DA-22400 A-DA-22401	THROUGH SITE LINK-LOWER GROUND THROUGH SITE LINK-GROUND		29/08/19 29/08/19	ISSUE FOR AMENDED DA				
A-DA-32011	WEST ELEVATION	2	29/08/19	ISSUE FOR AMENDED DA				
A-DA-32021	SOUTH ELEVATION	2	29/08/19	ISSUE FOR AMENDED DA				
A-DA-32031		2	29/08/19	ISSUE FOR AMENDED DA				
A-DA-32041 A-DA-32101	NORTH ELEVATION CROSS SECTION	2 2	29/08/19 29/08/19	ISSUE FOR AMENDED DA				
A-DA-32111	LONGITUDANAL SECTION THROUGH CORE	2	29/08/19	ISSUE FOR AMENDED DA				
A-DA-32121	LONGITUDANAL SECTION THROUGH OFFICE	2	29/08/19	ISSUE FOR AMENDED DA				
A-DA-42011	DETAIL ELEVATION AND SECTION SOUTH	2	29/08/19	ISSUE FOR AMENDED DA				
A-DA-42021 A-DA-42031	DETAIL ELEVATION AND SECTION-WEST DETAIL ELEVATION AND SECTION-EAST	2 2	29/08/19 29/08/19	ISSUE FOR AMENDED DA				
A-DA-42042	ELEVATION AND SECTION-LINK	1	29/08/19	ISSUE FOR AMENDED DA				
A-DA-94011	SHADOW DIAGRAM FOR MARCH-JUNE-SEPTEMBER	2	29/08/19	ISSUE FOR AMENDED DA				
A-DA-94021	DETAIL SHADOW DIAGRAM FOR 21ST OF MARCH DETAIL SHADOW DIAGRAM FOR 21ST OF APRIL	2 2	29/08/19	ISSUE FOR AMENDED DA				
A-DA-94031 A-DA-94041	DETAIL SHADOW DIAGRAM FOR 21ST OF APRIL	2	29/08/19 29/08/19	ISSUE FOR AMENDED DA				
A-DA-94051	DETAIL SHADOW DIAGRAM FOR 21ST OF JUNE	2	29/08/19	ISSUE FOR AMENDED DA				
A-DA-94061	DETAIL SHADOW DIAGRAM FOR 21ST OF JULY	2	29/08/19	ISSUE FOR AMENDED DA				
A-DA-94071 A-DA-94081	DETAIL SHADOW DIAGRAM FOR 21ST OF AUGUST DETAIL SHADOW DIAGRAM FOR 21ST OF SEPTEMBER	2	29/08/19 29/08/19	ISSUE FOR AMENDED DA				
A-DA-94081 A-DA-94091	DETAIL SHADOW DIAGRAM FOR 21ST OF SEPTEMBER	2 2	29/08/19	ISSUE FOR AMENDED DA				
A-DA-94310	VIEW FROM SUN DIAGRAMS FOR 21ST OF MARCH	1	29/08/19	ISSUE FOR AMENDED DA				
A-DA-94320	VIEW FROM SUN DIAGRAMS FOR 21ST OF MARCH	1	29/08/19	ISSUE FOR AMENDED DA				
A-DA-94330	VIEW FROM SUN DIAGRAMS FOR 21ST OF MARCH	1	29/08/19	ISSUE FOR AMENDED DA				
A-DA-94340 A-DA-94350	VIEW FROM SUN DIAGRAMS FOR 21ST OF MARCH		29/08/19 29/08/19	ISSUE FOR AMENDED DA				
A-DA-94410	VIEW FROM SUN DIAGRAMS FOR 21ST OF APRIL	1	29/08/19	ISSUE FOR AMENDED DA				
A-DA-94420	VIEW FROM SUN DIAGRAMS FOR 21ST OF APRIL	1	29/08/19	ISSUE FOR AMENDED DA				
A-DA-94430	VIEW FROM SUN DIAGRAMS FOR 21ST OF APRIL		29/08/19					
A-DA-94440 A-DA-94450	VIEW FROM SUN DIAGRAMS FOR 21ST OF APRIL		29/08/19 29/08/19	ISSUE FOR AMENDED DA				
A-DA-94430 A-DA-94510	VIEW FROM SUN DIAGRAMS FOR 21ST OF AFRIC		29/08/19	ISSUE FOR AMENDED DA				
A-DA-94520	VIEW FROM SUN DIAGRAMS FOR 21ST OF MAY	1	29/08/19	ISSUE FOR AMENDED DA				
A-DA-94530	VIEW FROM SUN DIAGRAMS FOR 21ST OF MAY		29/08/19	ISSUE FOR AMENDED DA				
A-DA-94540 A-DA-94550	VIEW FROM SUN DIAGRAMS FOR 21ST OF MAY VIEW FROM SUN DIAGRAMS FOR 21ST OF MAY		29/08/19 29/08/19	ISSUE FOR AMENDED DA				
A-DA-94550 A-DA-94610	VIEW FROM SUN DIAGRAMS FOR 21ST OF MAT		29/08/19	ISSUE FOR AMENDED DA				
A-DA-94620	VIEW FROM SUN DIAGRAMS FOR 21ST OF JUNE	1	29/08/19	ISSUE FOR AMENDED DA				
A-DA-94630	VIEW FROM SUN DIAGRAMS FOR 21ST OF JUNE		29/08/19	ISSUE FOR AMENDED DA				
A-DA-94640 A-DA-94650	VIEW FROM SUN DIAGRAMS FOR 21ST OF JUNE VIEW FROM SUN DIAGRAMS FOR 21ST OF JUNE		29/08/19 29/08/19	ISSUE FOR AMENDED DA				
A-DA-94030 A-DA-94710	VIEW FROM SUN DIAGRAMS FOR 21ST OF JUNE		29/08/19	ISSUE FOR AMENDED DA				
A-DA-94720	VIEW FROM SUN DIAGRAMS FOR 21ST OF JULY	1	29/08/19	ISSUE FOR AMENDED DA				
A-DA-94730	VIEW FROM SUN DIAGRAMS FOR 21ST OF JULY		29/08/19	ISSUE FOR AMENDED DA				
A-DA-94740 A-DA-94750	VIEW FROM SUN DIAGRAMS FOR 21ST OF JULY VIEW FROM SUN DIAGRAMS FOR 21ST OF JULY		29/08/19 29/08/19	ISSUE FOR AMENDED DA				
A-DA-94750 A-DA-94810	VIEW FROM SUN DIAGRAMS FOR 21ST OF JULY		29/08/19	ISSUE FOR AMENDED DA				
A-DA-94820	VIEW FROM SUN DIAGRAMS FOR 21ST OF AUGUST	1	29/08/19	ISSUE FOR AMENDED DA				
A-DA-94830	VIEW FROM SUN DIAGRAMS FOR 21ST OF AUGUST	1	29/08/19	ISSUE FOR AMENDED DA				
A-DA-94840 A-DA-94850	VIEW FROM SUN DIAGRAMS FOR 21ST OF AUGUST VIEW FROM SUN DIAGRAMS FOR 21ST OF AUGUST		29/08/19 29/08/19	ISSUE FOR AMENDED DA				
A-DA-94850 A-DA-94910	VIEW FROM SUN DIAGRAMS FOR 21ST OF AUGUST		29/08/19	ISSUE FOR AMENDED DA				
A-DA-94910 A-DA-94920	VIEW FROM SUN DIAGRAMS FOR 21ST OF SEPTEMBER		29/08/19	ISSUE FOR AMENDED DA				
A-DA-94930	VIEW FROM SUN DIAGRAMS FOR 21ST OF SEPTEMBER	1	29/08/19	ISSUE FOR AMENDED DA				
A-DA-94940	VIEW FROM SUN DIAGRAMS FOR 21ST OF SEPTEMBER		29/08/19	ISSUE FOR AMENDED DA				
A-DA-94950	VIEW FROM SUN DIAGRAMS FOR 21ST OF SEPTEMBER PHOTOMONTAGE 1	1 2	29/08/19 29/08/19	ISSUE FOR AMENDED DA				
A-DA-95011			23100/13					

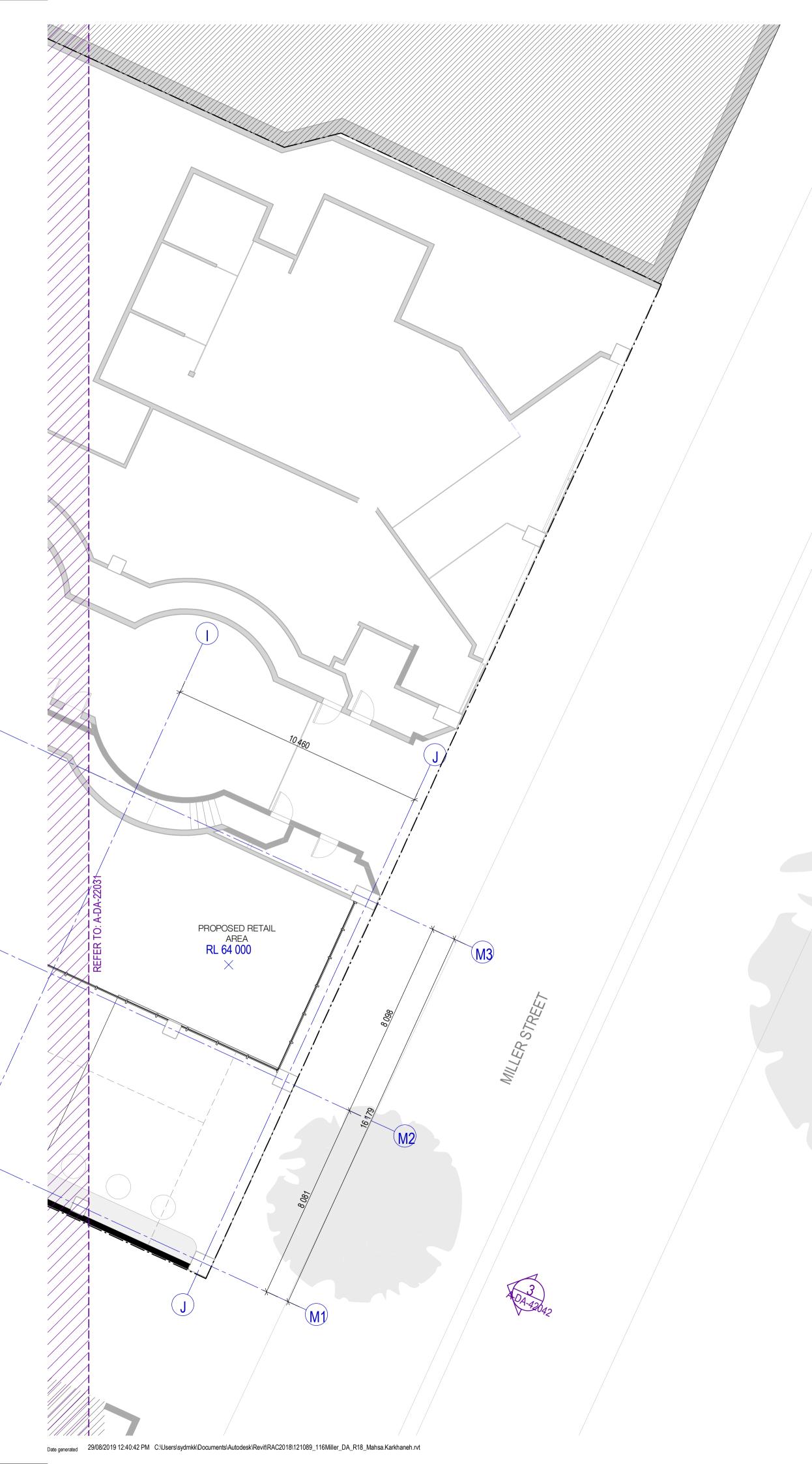
Recent revision history # Status 1 2	Description ISSUE FOR DEVELOPMENT APPLICATION ISSUE FOR AMENDED DA	Date 01/03/19 29/08/19
GENERAL NOTES • THIS DRAWING TO BE PF • THIS DRAWING TO BE RE SPECIFICATIONS GENERAL LEGEND	RINTED IN COLOUR EAD IN CONJUNCTION WITH ALL A	RCHITECTURAL SCHEDULES
Client		
Key Plan	Zone	2 2
Project 173 PACI SYDNEY	FIC HIGHWA	Y NORTH
	60 Carringt NSW 2000 Tel +612 93	on St, Sydney 249 2500
© Woods Bagot Project number 121089 Checked Approv TC IK	Size check 25mm ed Sheet size A1	Scale
Sheet title Cover She COVER S	eet HEET	
Sheet number A-DA-000 Status	101 Revision	





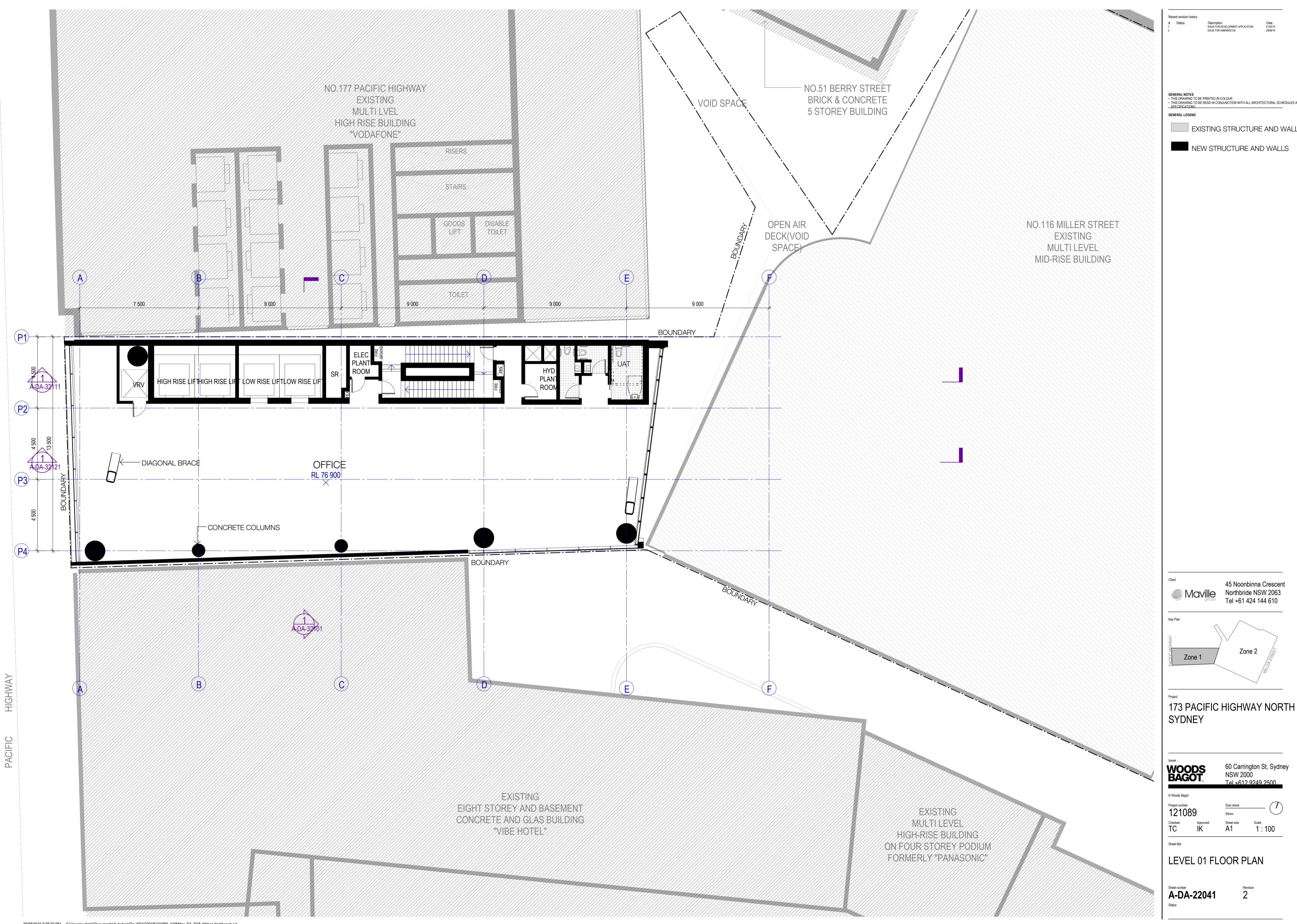




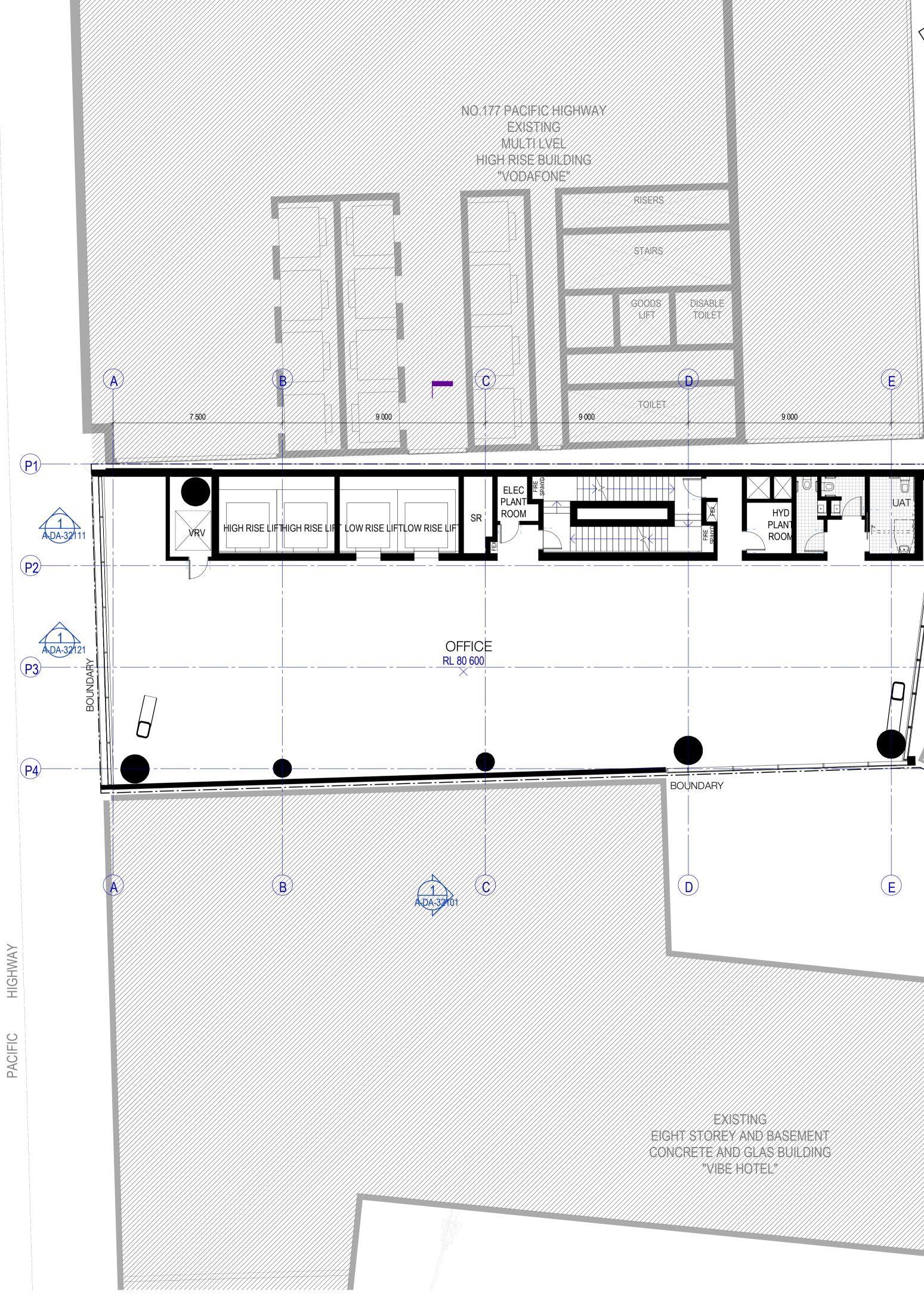


PROPOSED VICTORIA CROSS ME

			Dtion OR DEVELOPMENT APPLICATION OR AMENDED DA	Date 01/03/19 29/08/19
		GENERAL NOTES • THIS DRAWING TO BE PRINTED • THIS DRAWING TO BE READ IN C SPECIFICATIONS	IN COLOUR CONJUNCTION WITH ALL ARCHIT	ECTURAL SCHEDULES AN
			G STRUCTURE	AND WALL
		NEW ST	RUCTURE AND	D WALLS
		Client	45 Noonbinna	Crescent
		Maville group	Northbride NS Tel +61 424 14	
		Key Plan		<u> </u>
ETRO STATION		Zone 1	Zone 2	REET
				MILER SPREET
		Project		
		173 PACIFIC SYDNEY	; HIGHWAY	NORTH
			60 Carrington	St, Sydney
			NSW 2000 Tel +612 9249	
		© Woods Bagot Project number 121089	Size check	- ()
		Checked Approved	Sheet size Scale A1 1	: 100
		Sheet title		1-70NF 2
		Sheet number A-DA-22032 Status	Revision 2	
/	<i>(</i>			



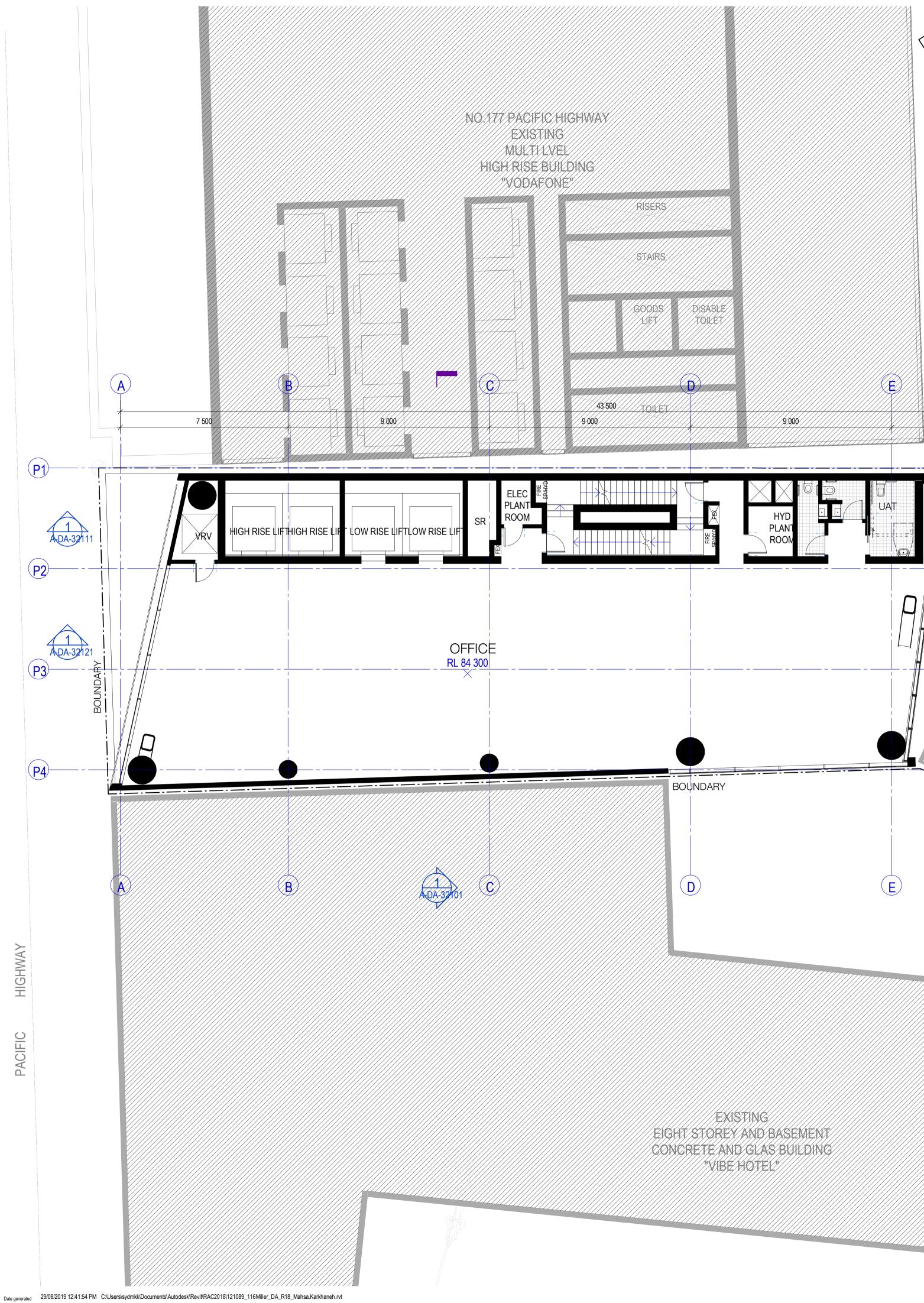
Date generated 29/08/2019 2:28:32 PM C:\Users\sydmkk\Documents\Autodesk\Revit\RAC2018\121089_116Miller_DA_R18_Mahsa.Karkhaneh.rvt



Date generated 29/08/2019 12:41:30 PM C:\Users\sydmkk\Documents\Autodesk\Revit\RAC2018\121089_116Miller_DA_R18_Mahsa.Karkhaneh.rvt

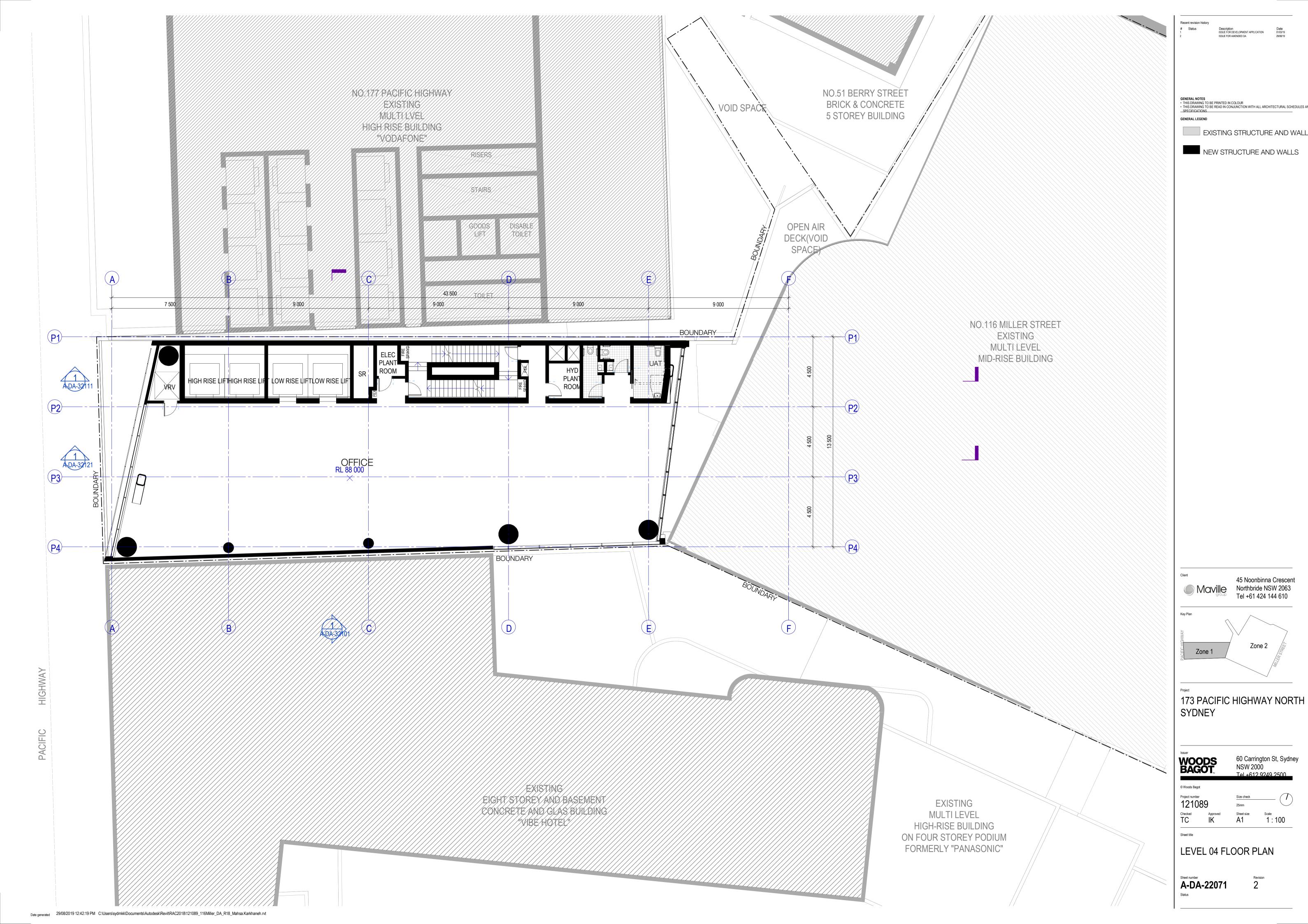
NO.51 BERRY STREET **BRICK & CONCRETE** VOID SPACE **5 STOREY BUILDING** DISABLE TOILET **OPEN AIR** ANDARY. DECK(VOID SPACE E 9.000 9 000 BOUNDARY -(P1)PLAN ROOI -(P2) -(P3) -(P4) ____ BOUNDARY (D) (E) F EXISTING EIGHT STOREY AND BASEMENT EXISTING CONCRETE AND GLAS BUILDING MULTILEVEL "XIBE HOTEL" HIGH-RISE BUILDING

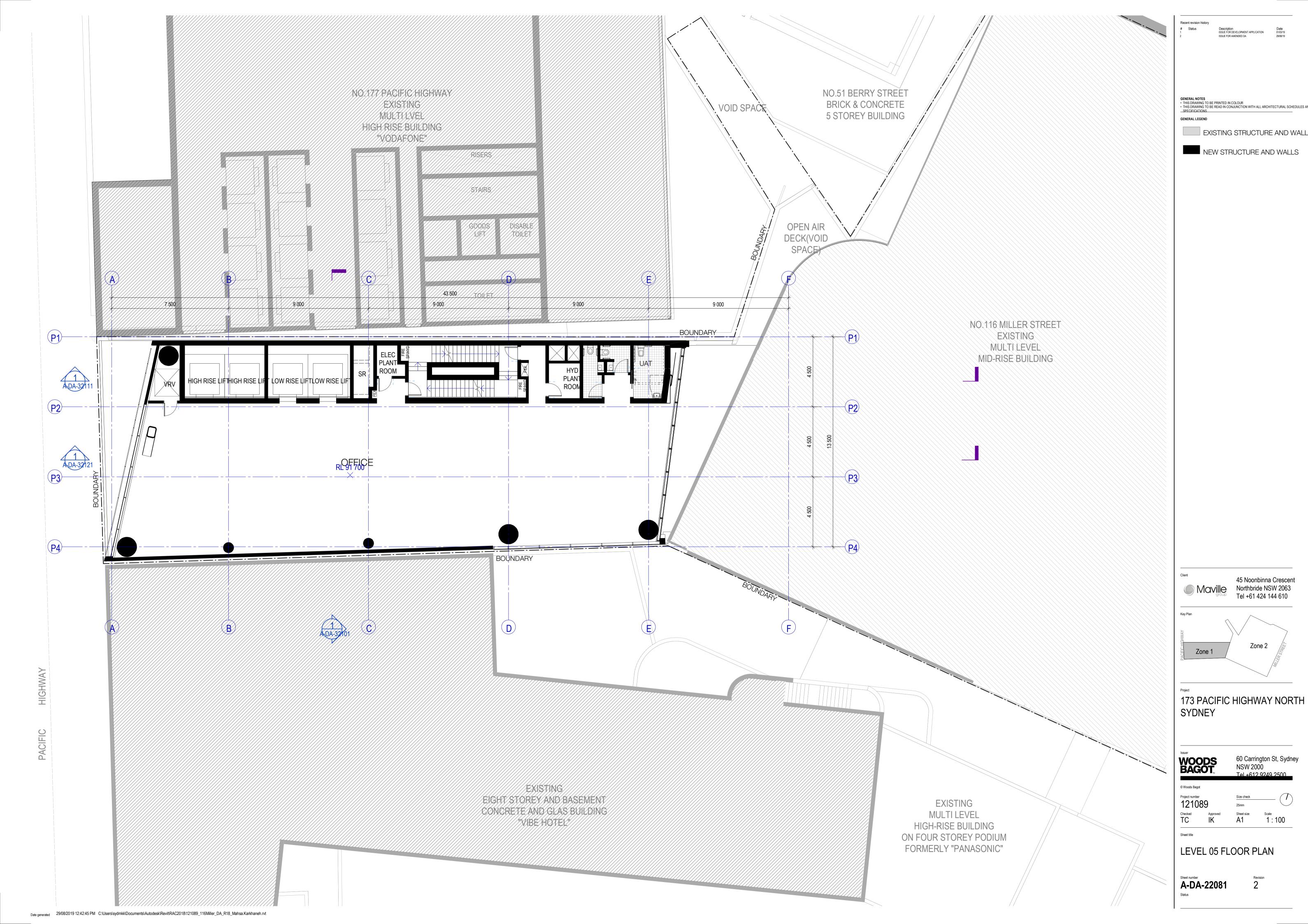


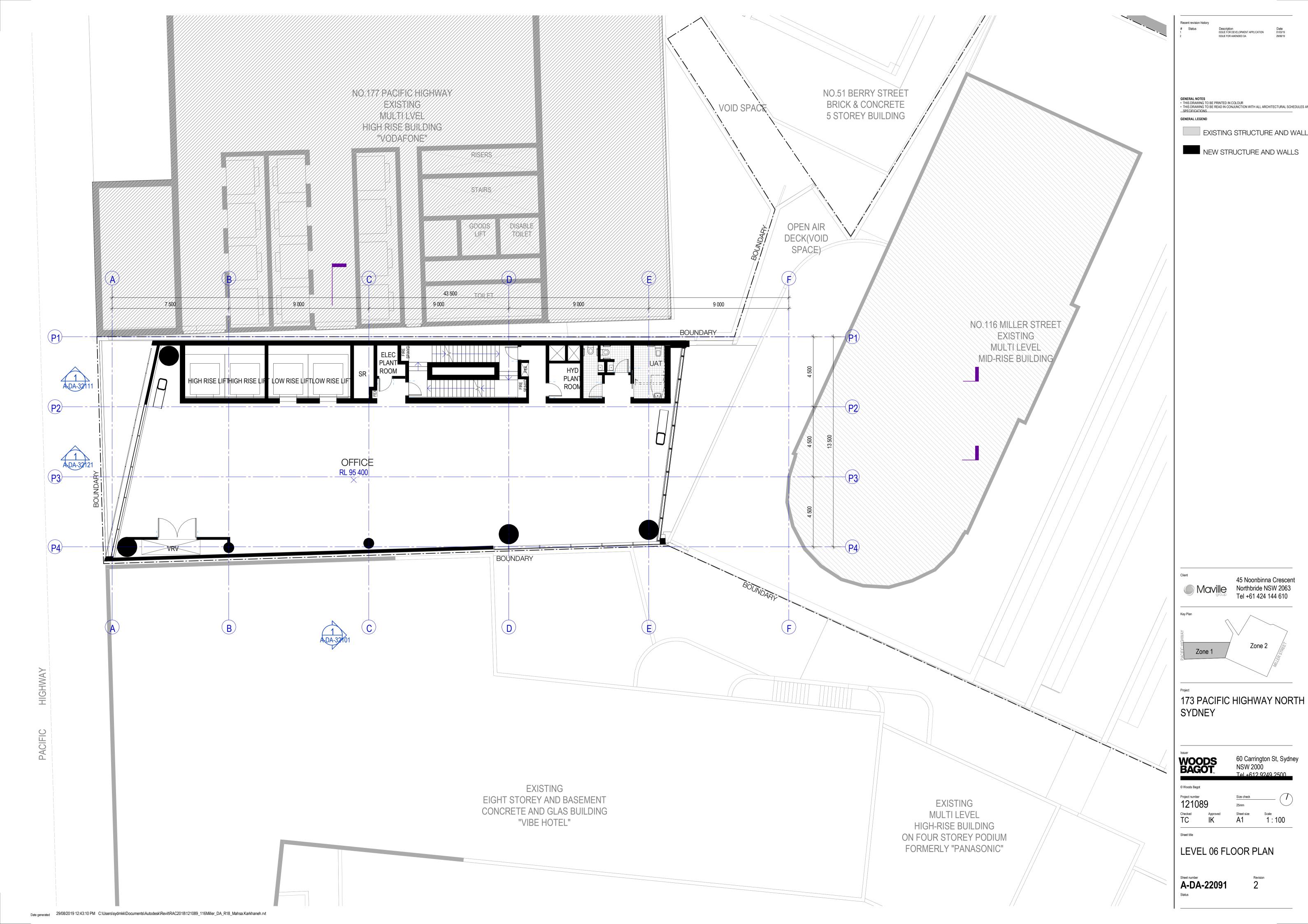


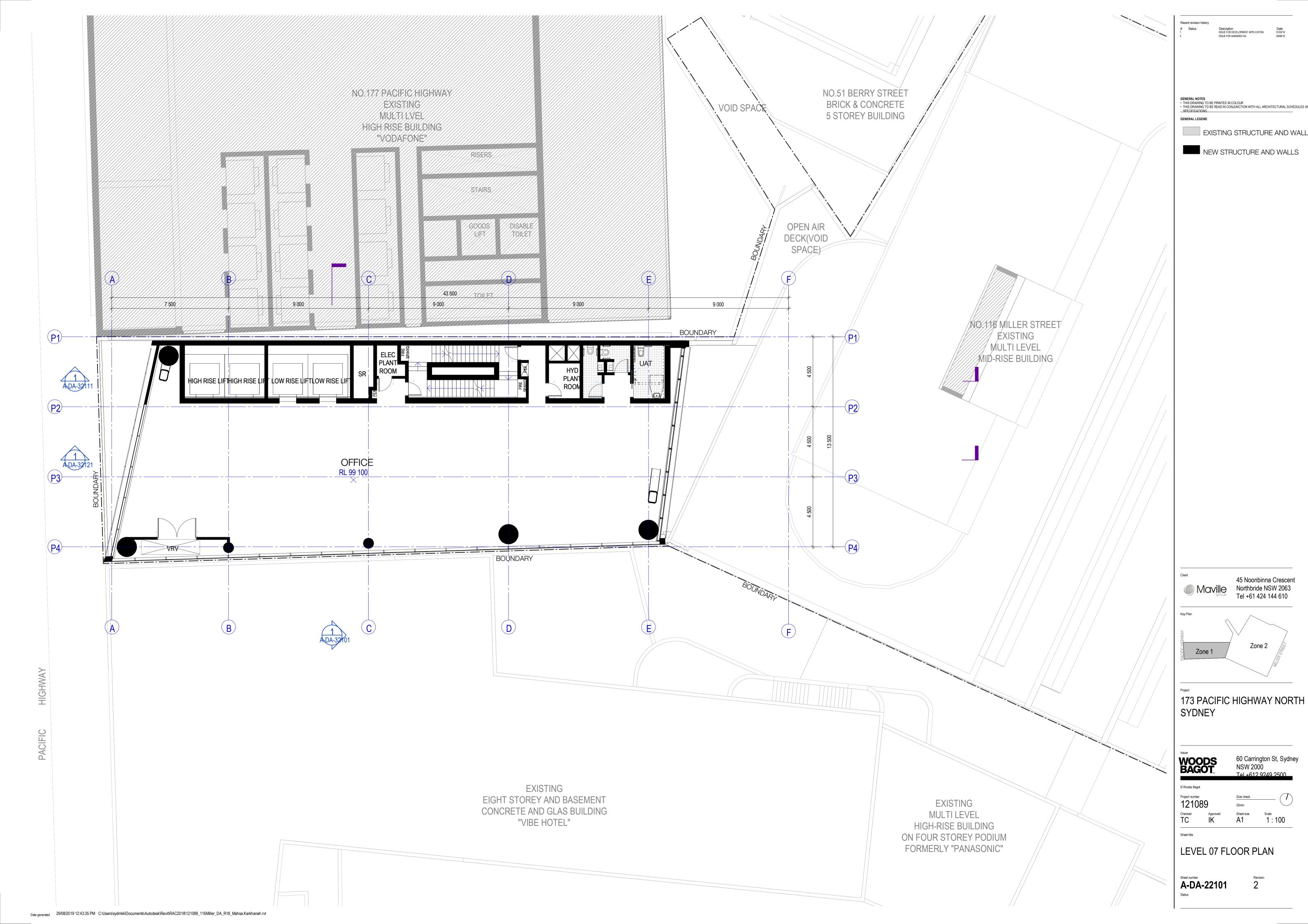
NO.51 BERRY STREET **BRICK & CONCRETE** VOID SPACE **5 STOREY BUILDING** DISABLE TOILET **OPEN AIR** AND DECK(VOID SPACE E 9.000 9 000 BOUNDARY + (P1) PLAN ROO -(P2) **P3** -(P4) · ____ · ___ · ___ · .____ BOUNDARY (D) (E) (F) EXISTING EIGHT STOREY AND BASEMENT EXISTING CONCRETE AND GLAS BUILDING MULTILEVEL "XIBE HOTEL" HIGH-RISE BUILDING

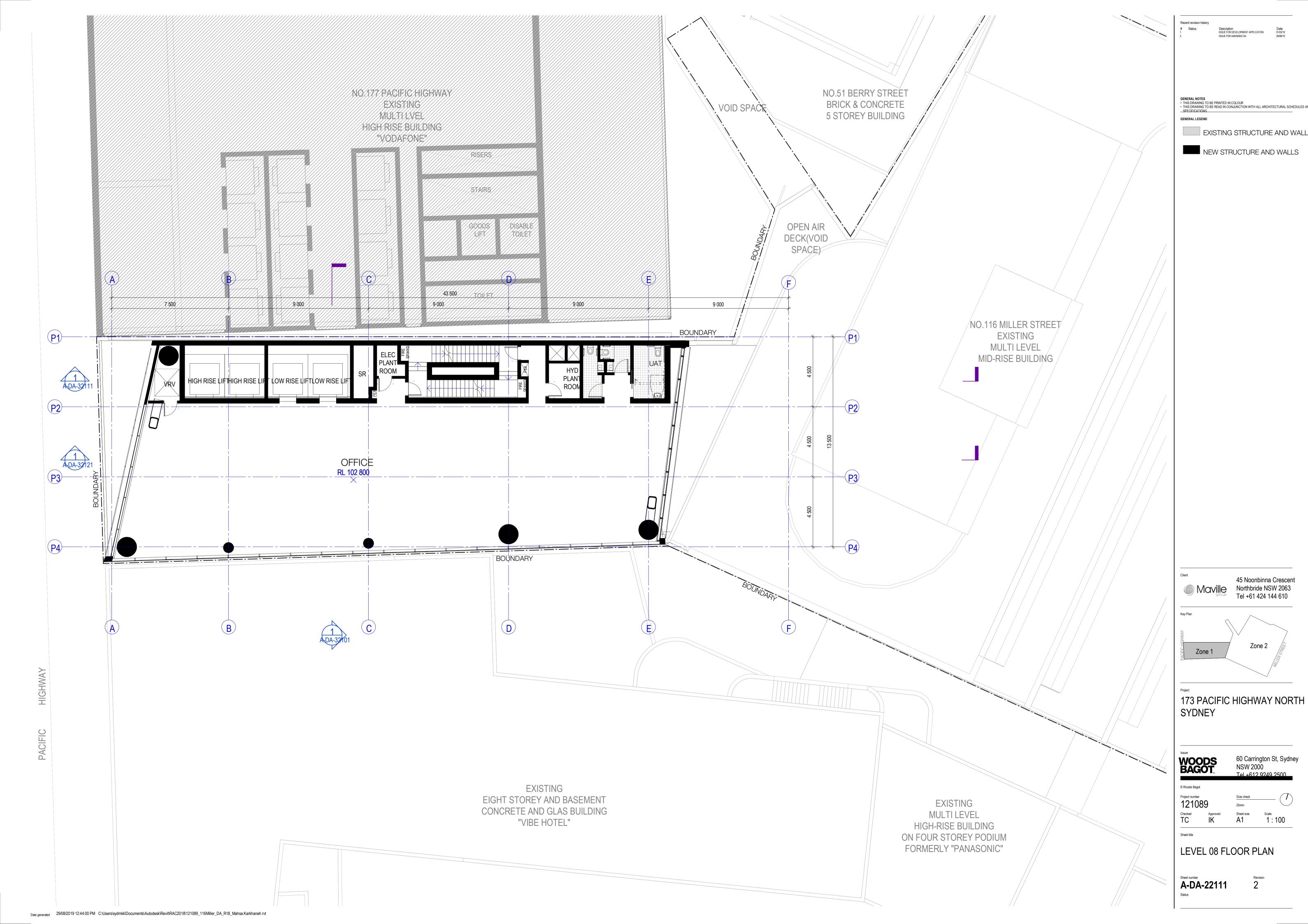


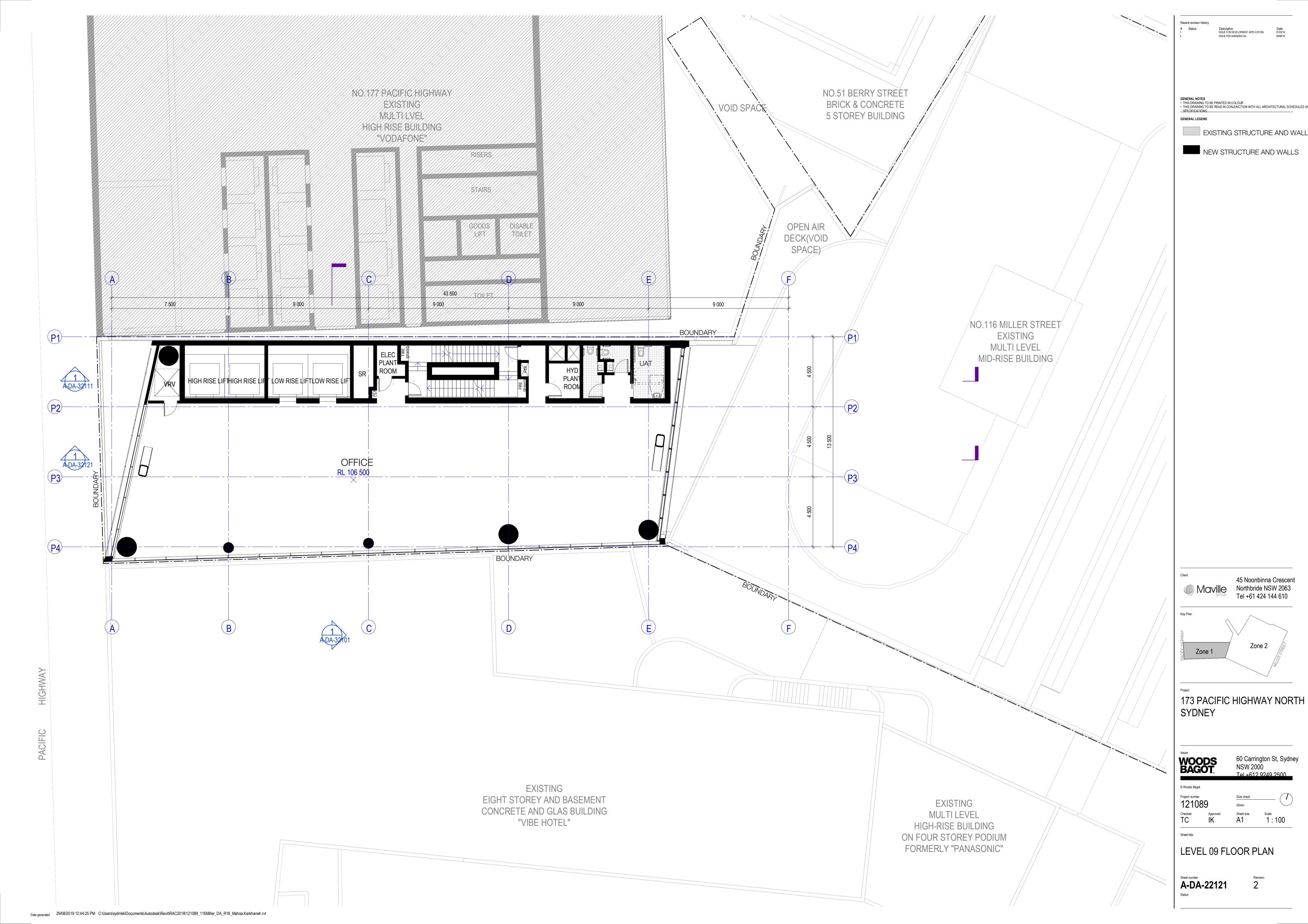


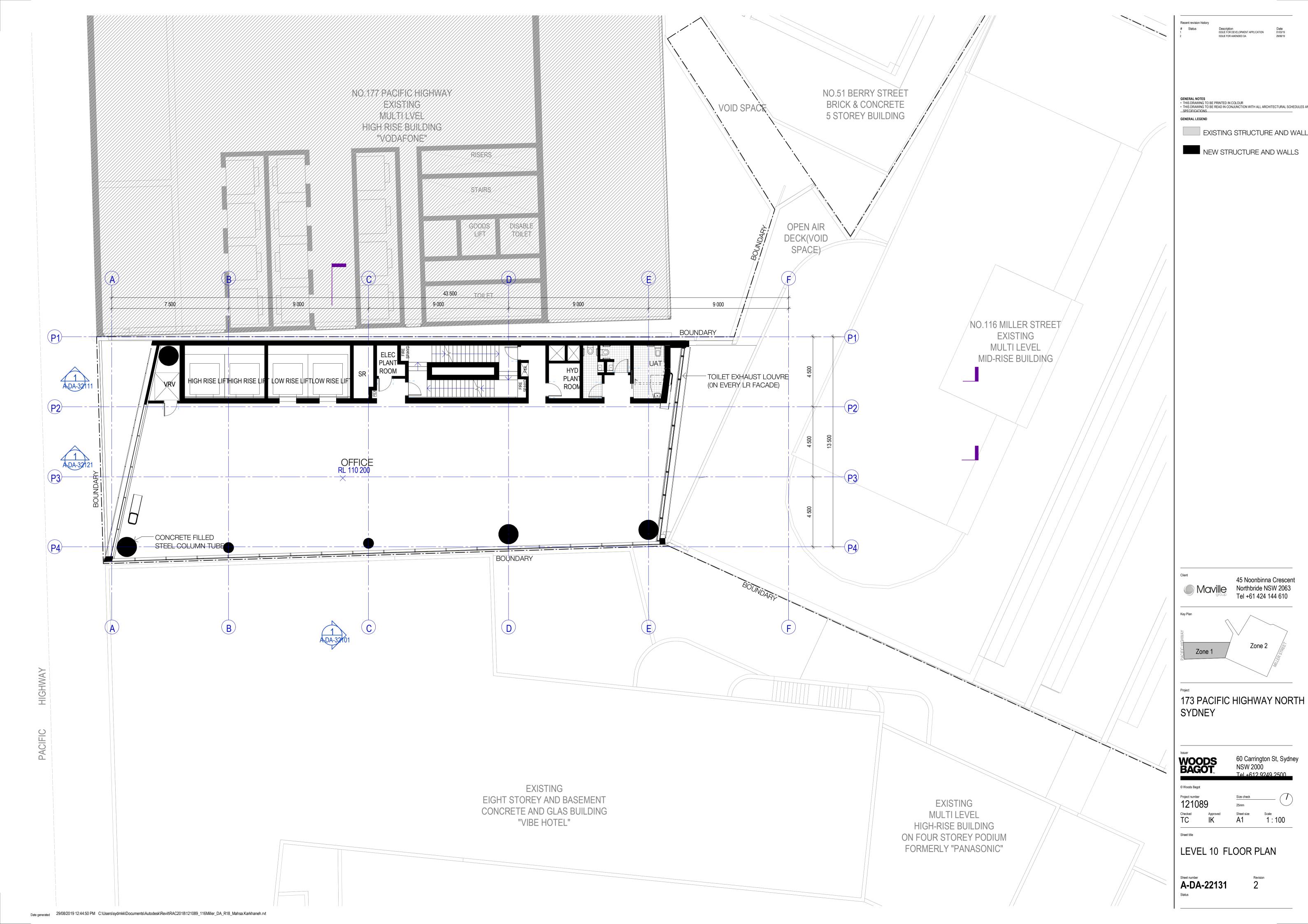


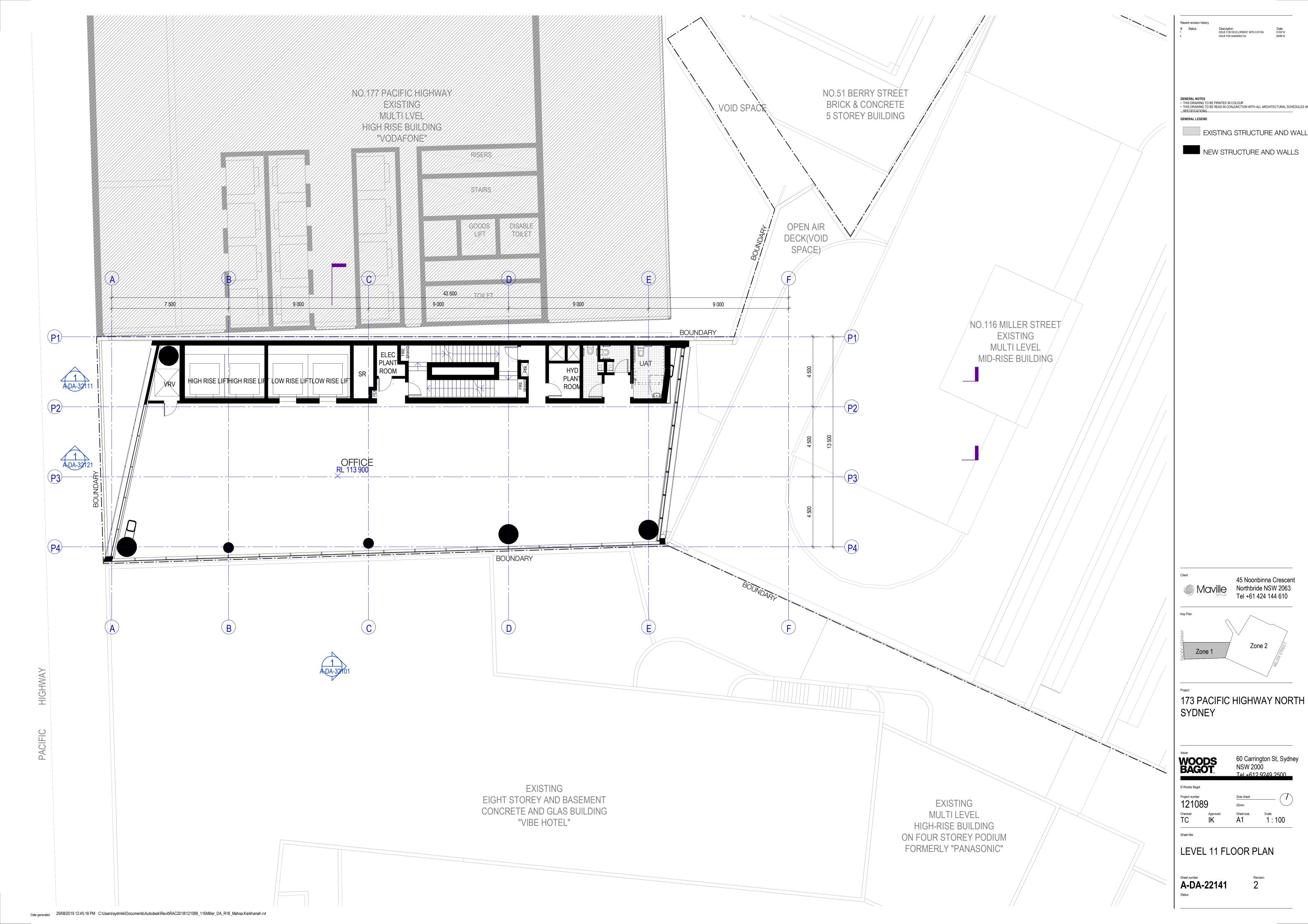


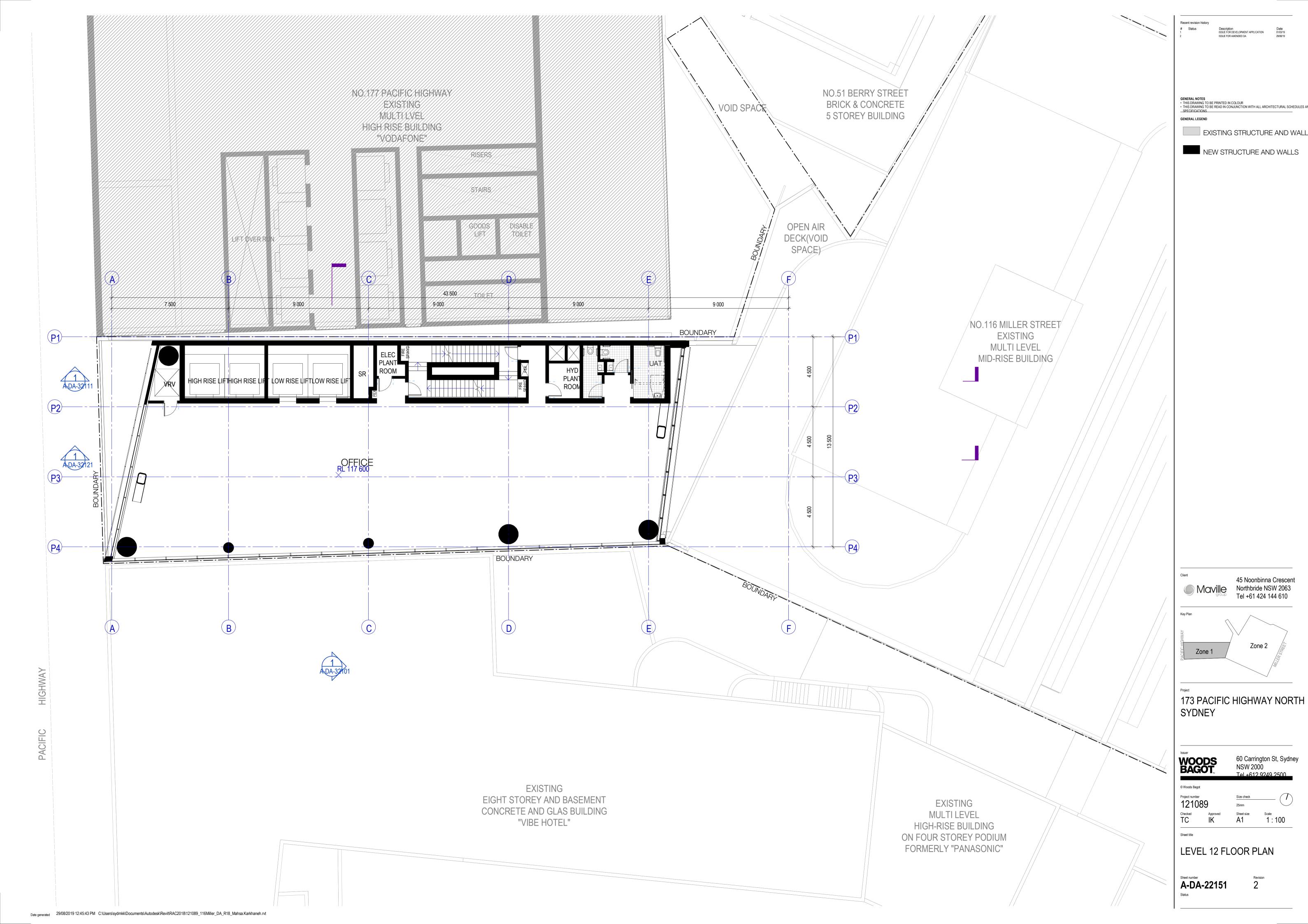


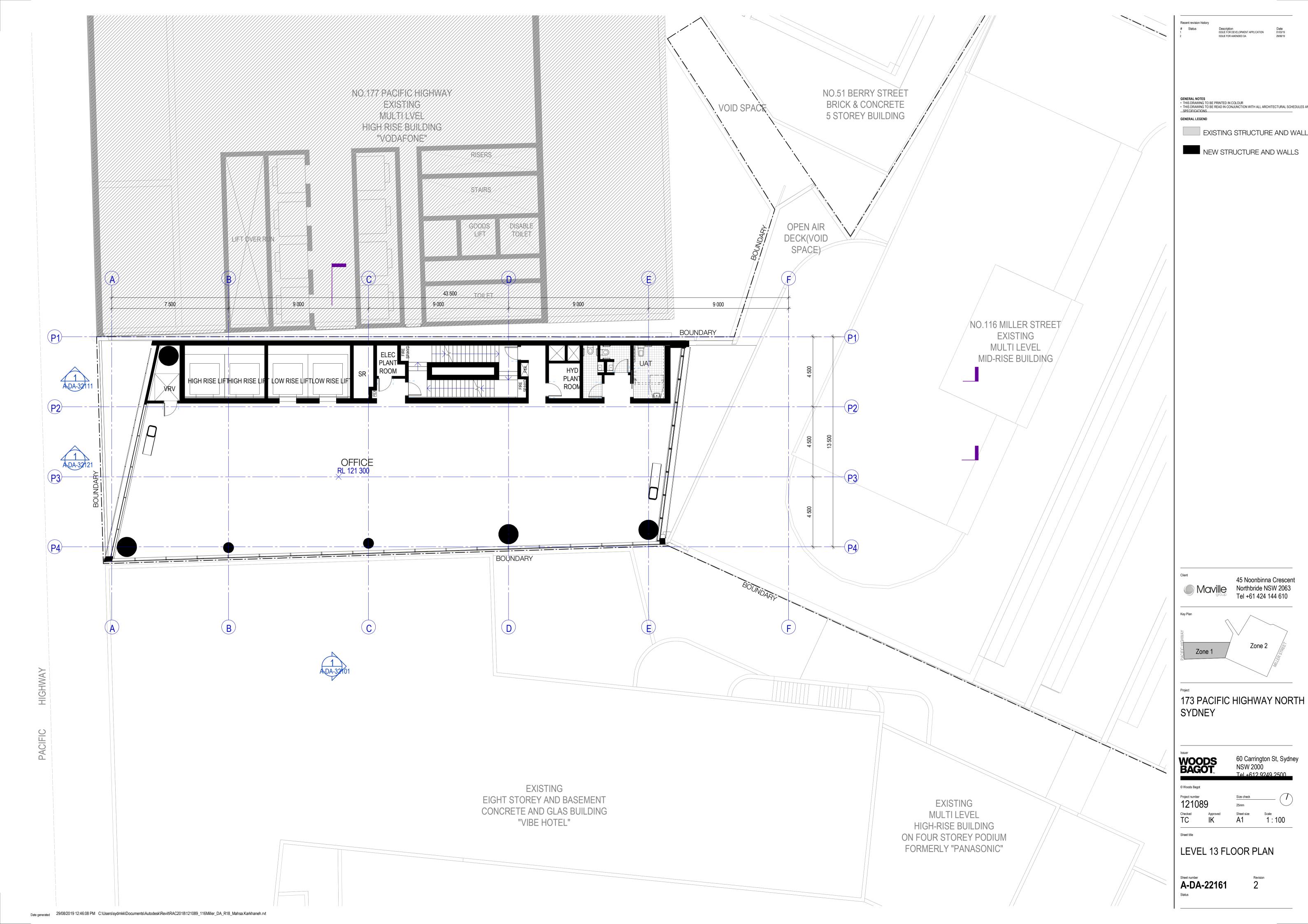


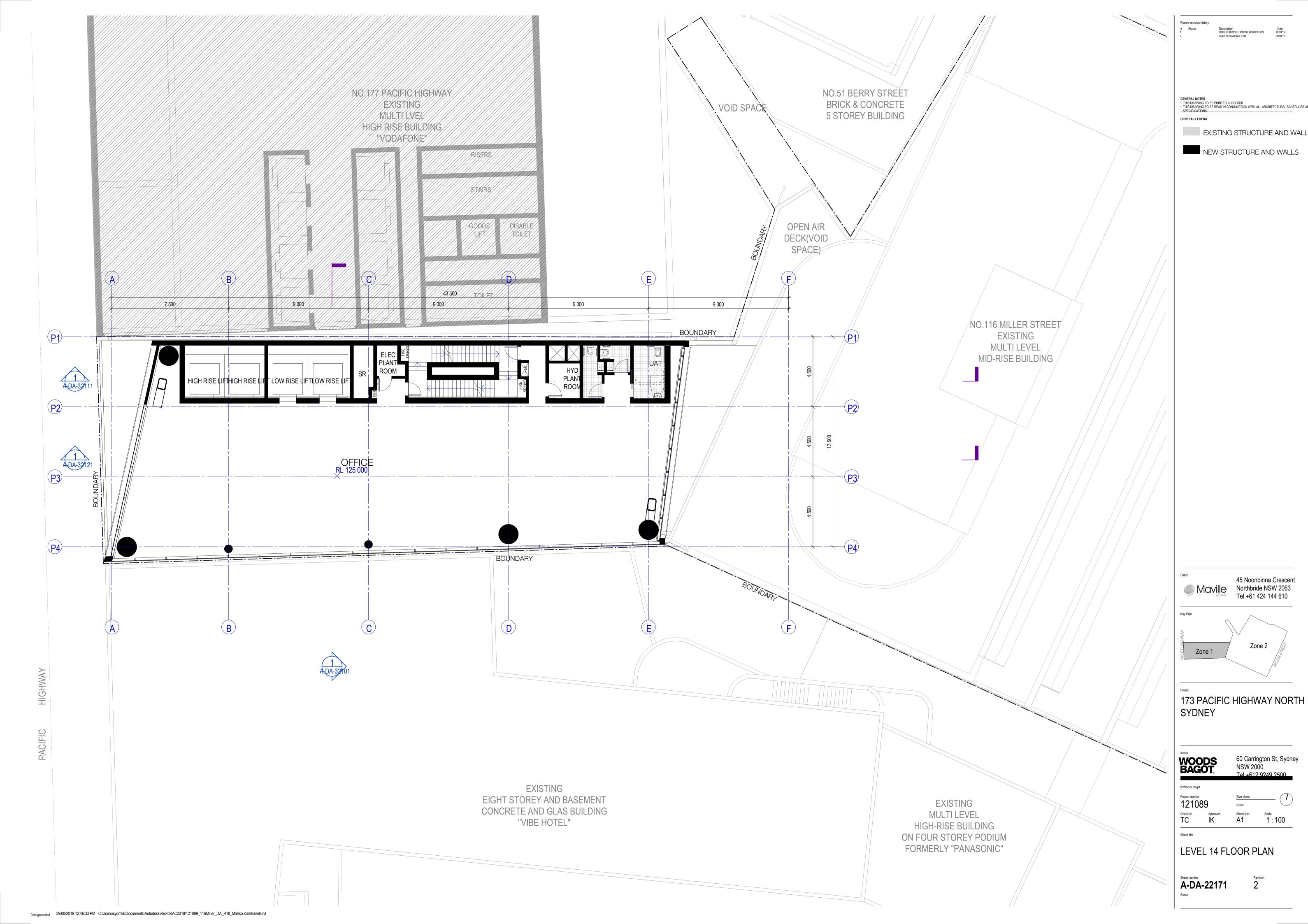


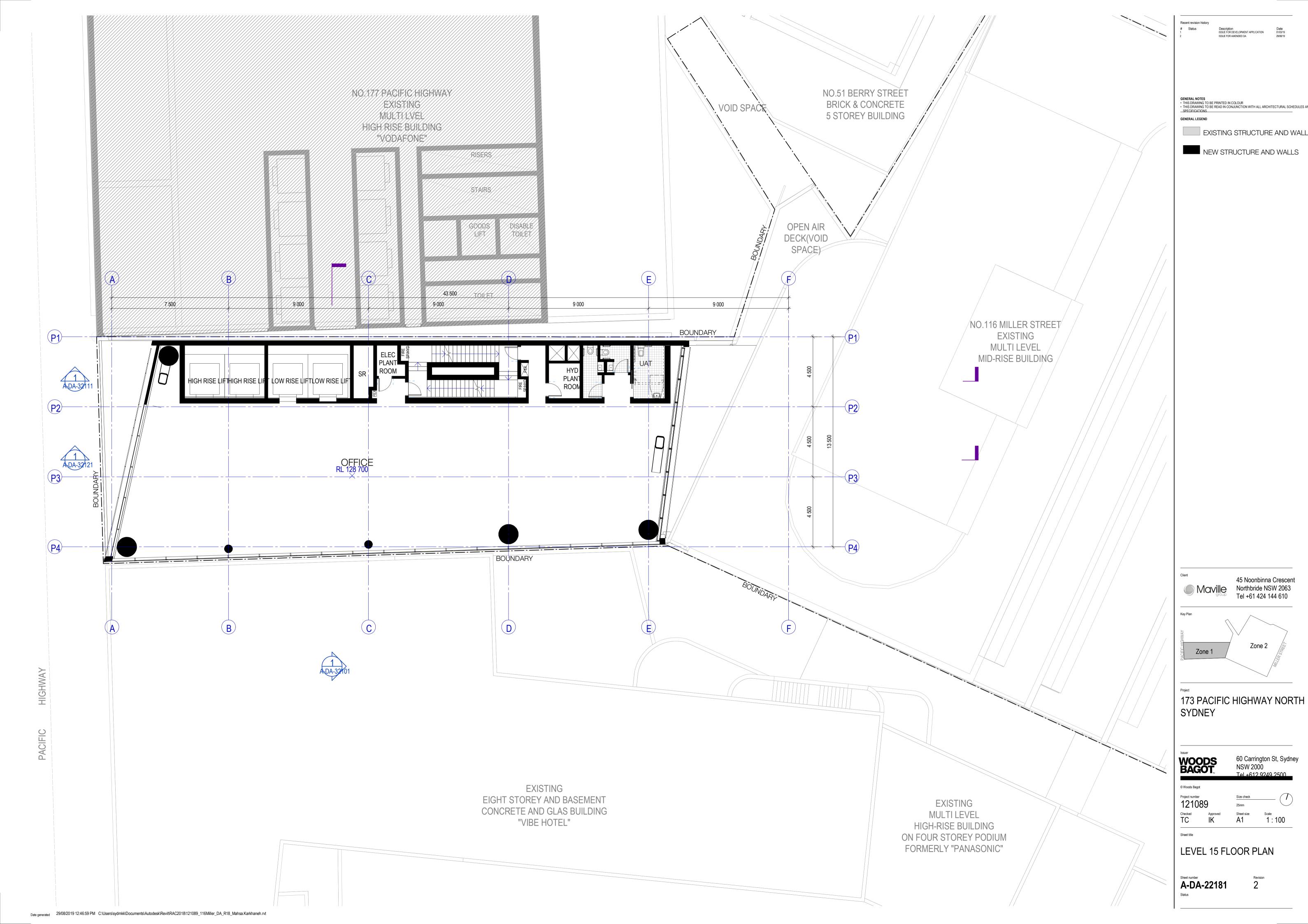


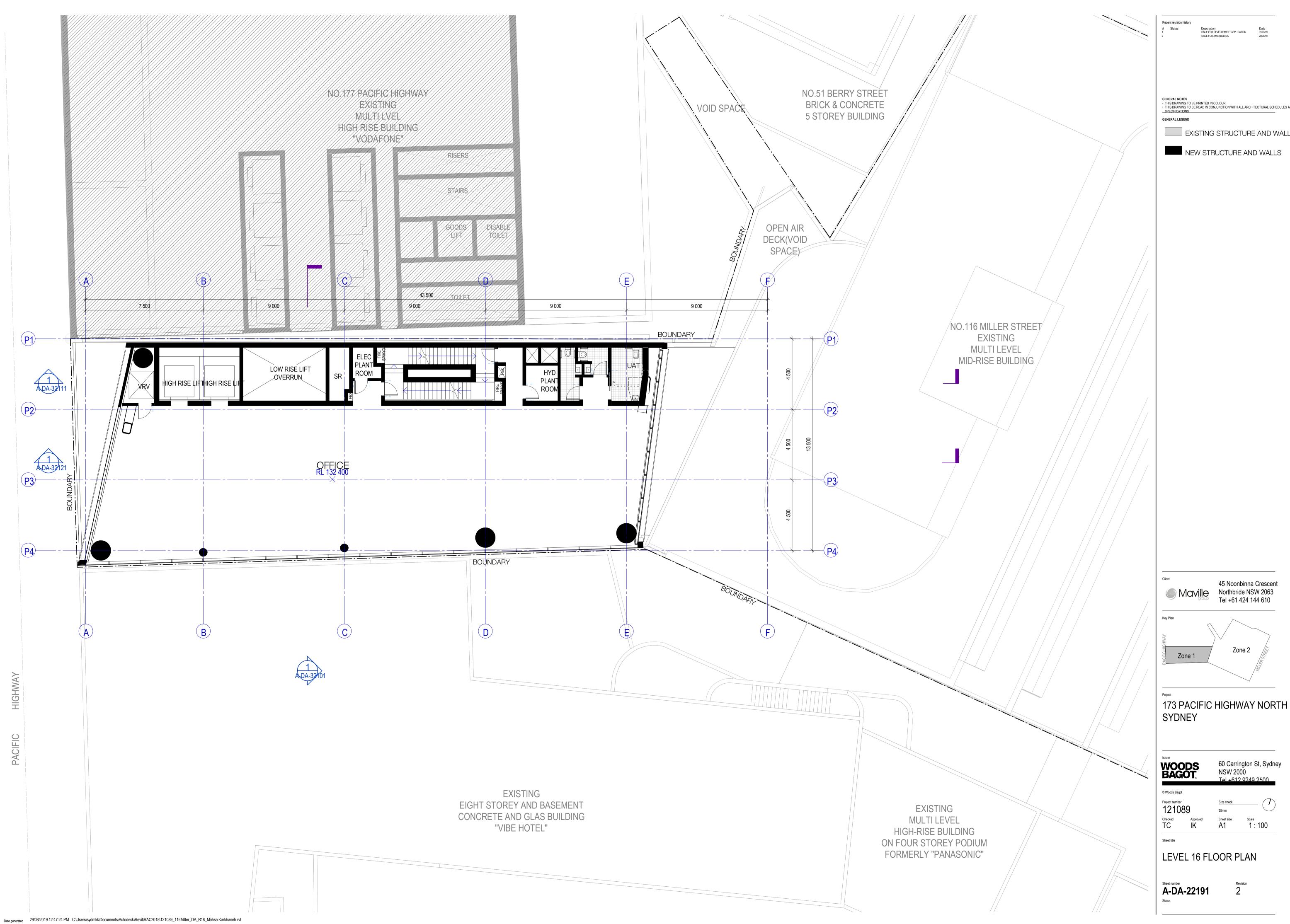


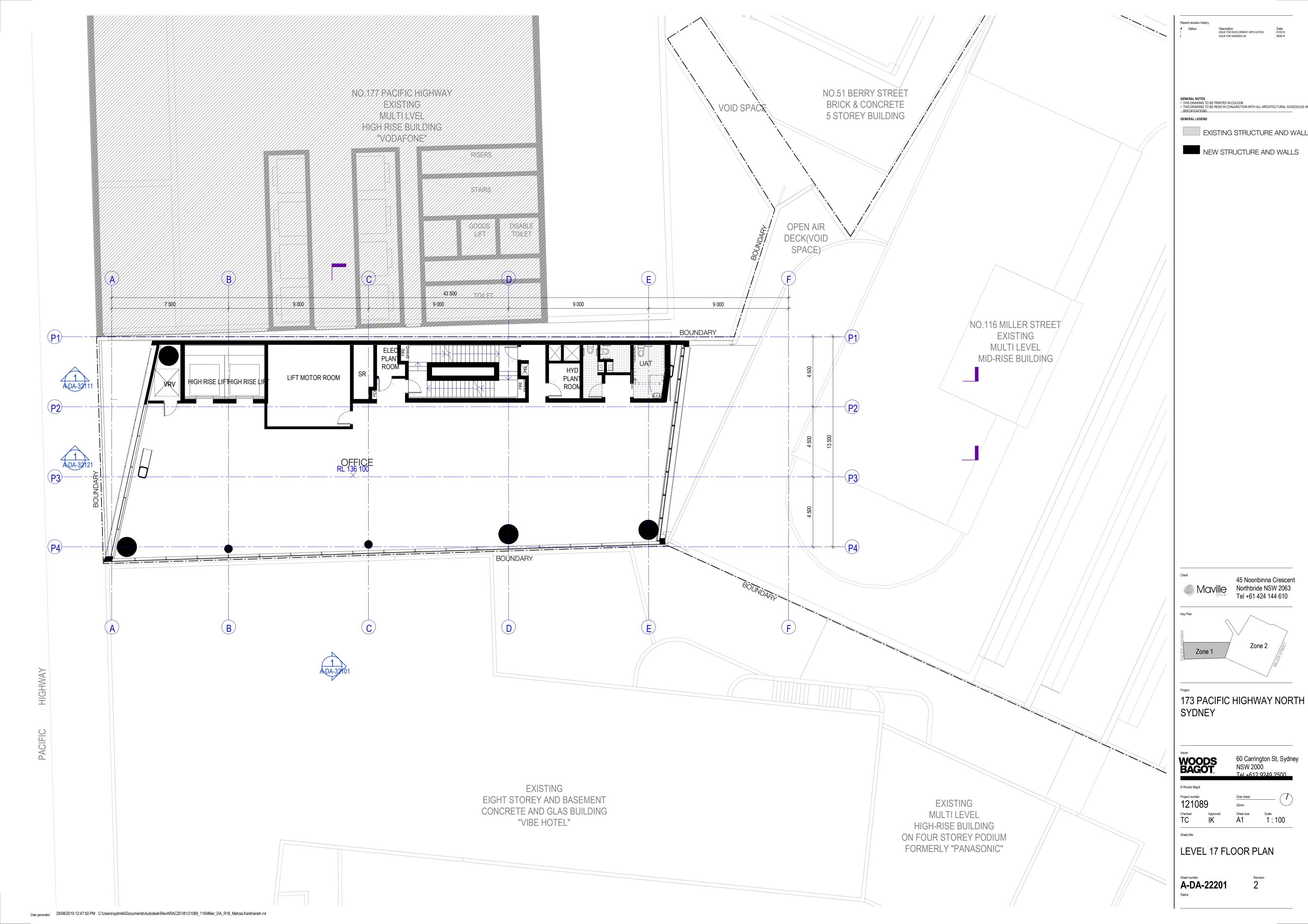


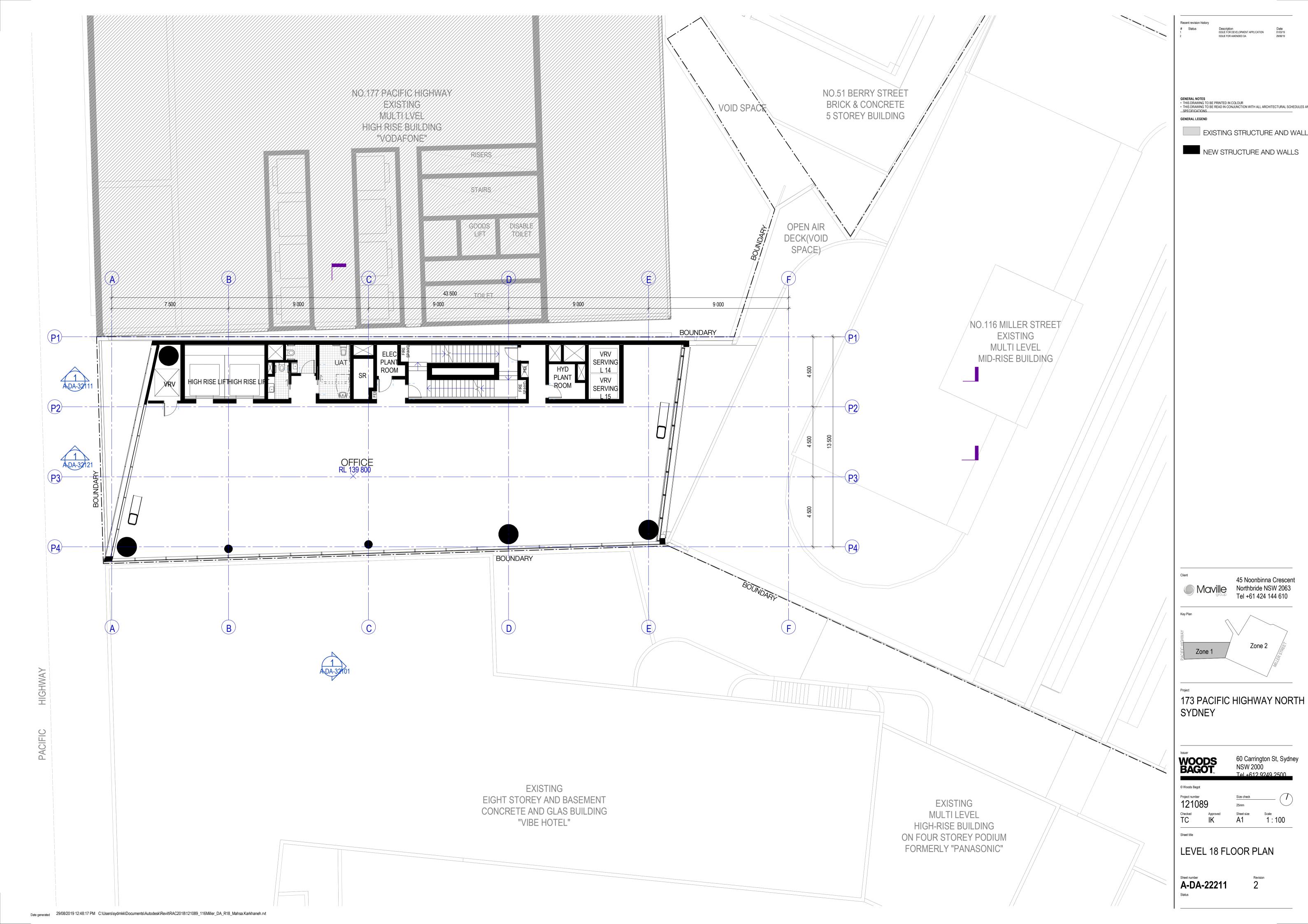


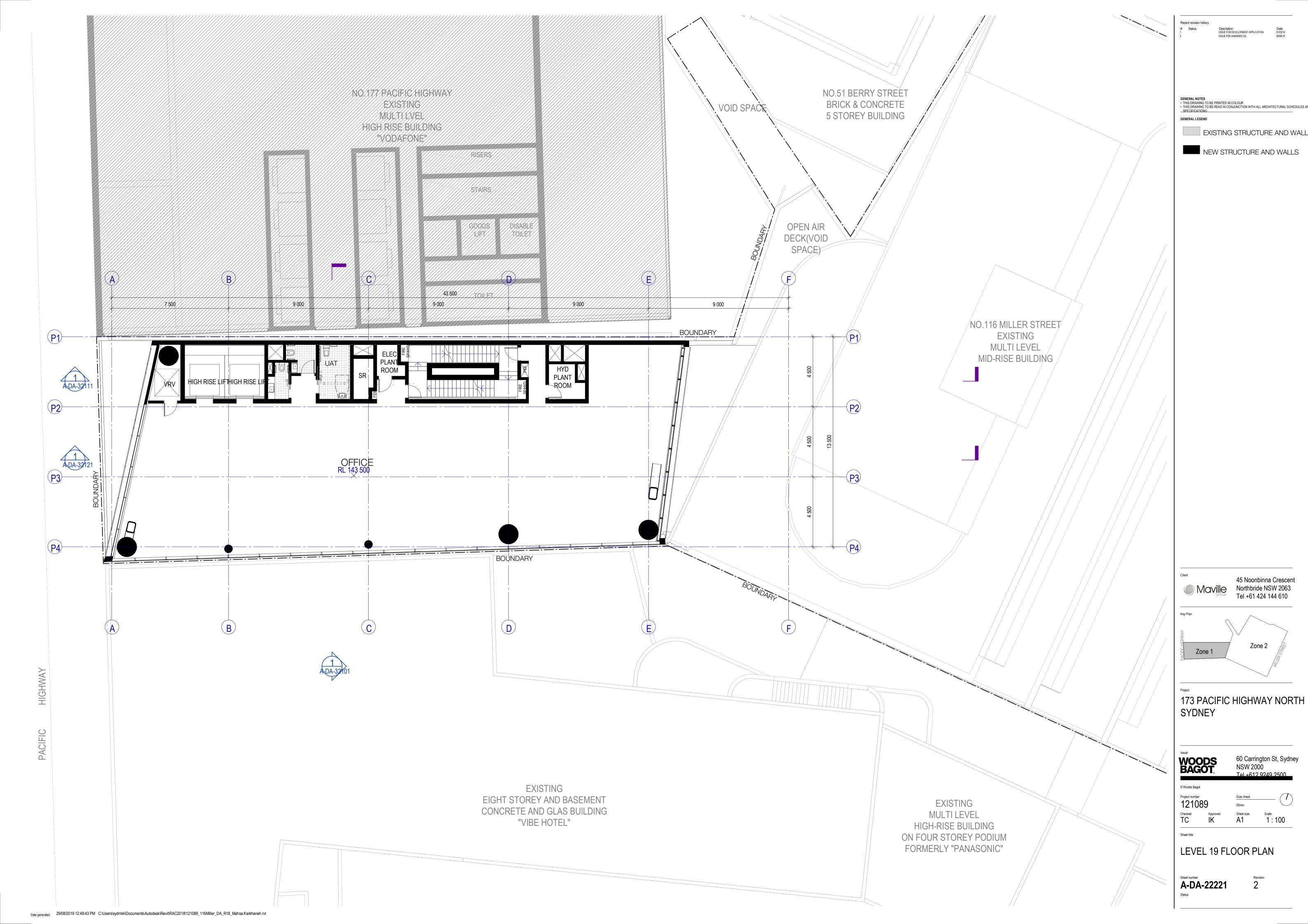


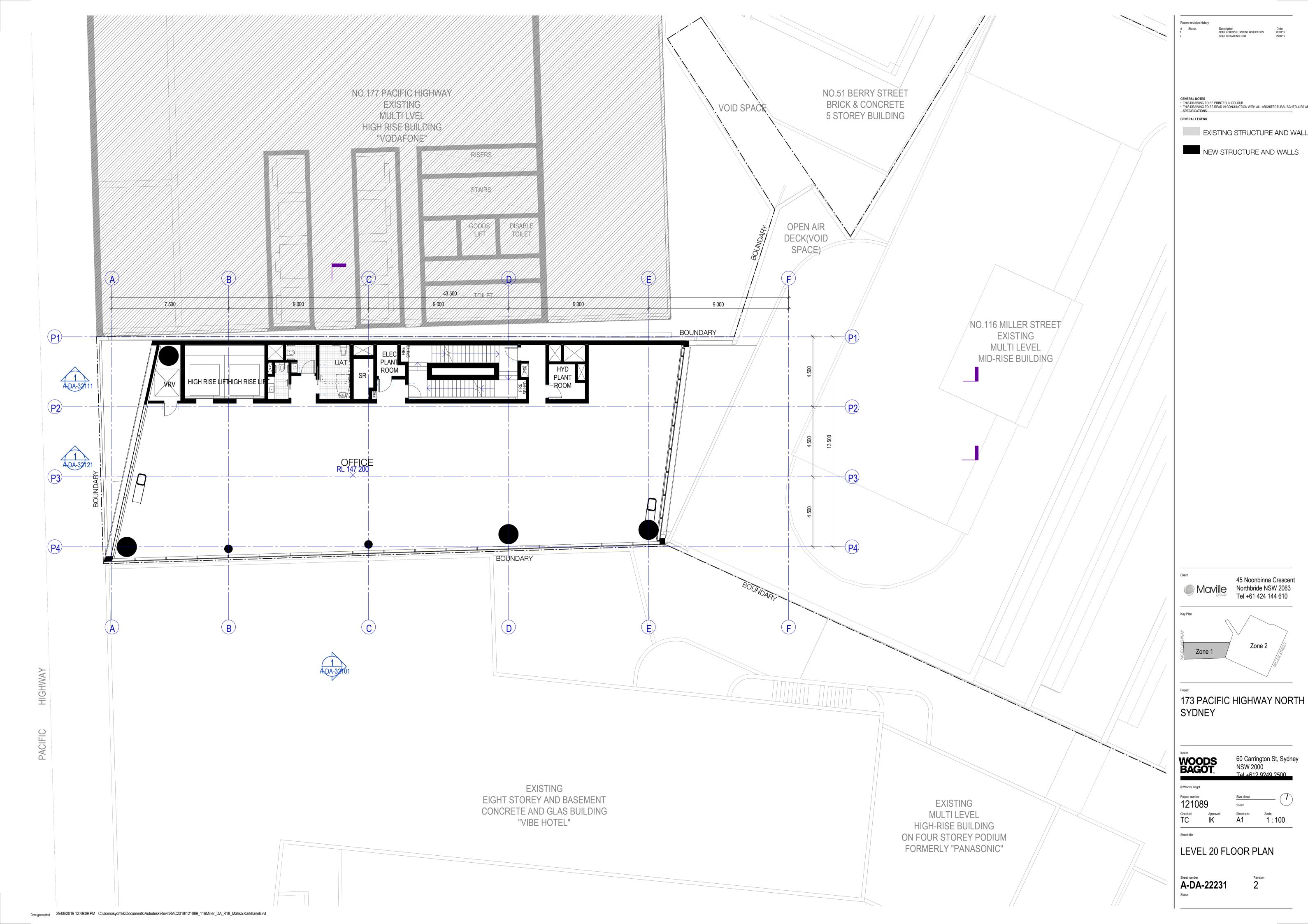


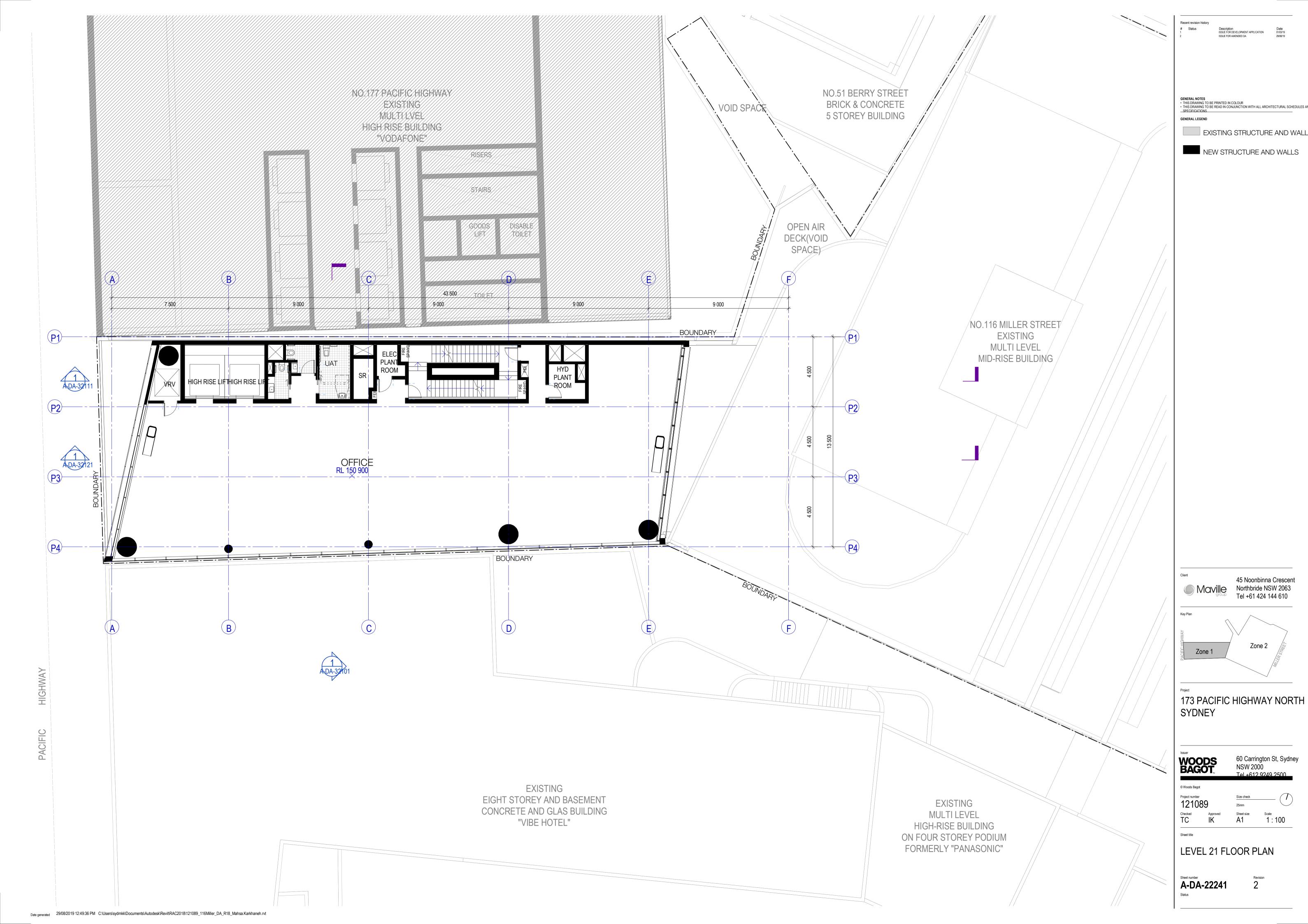


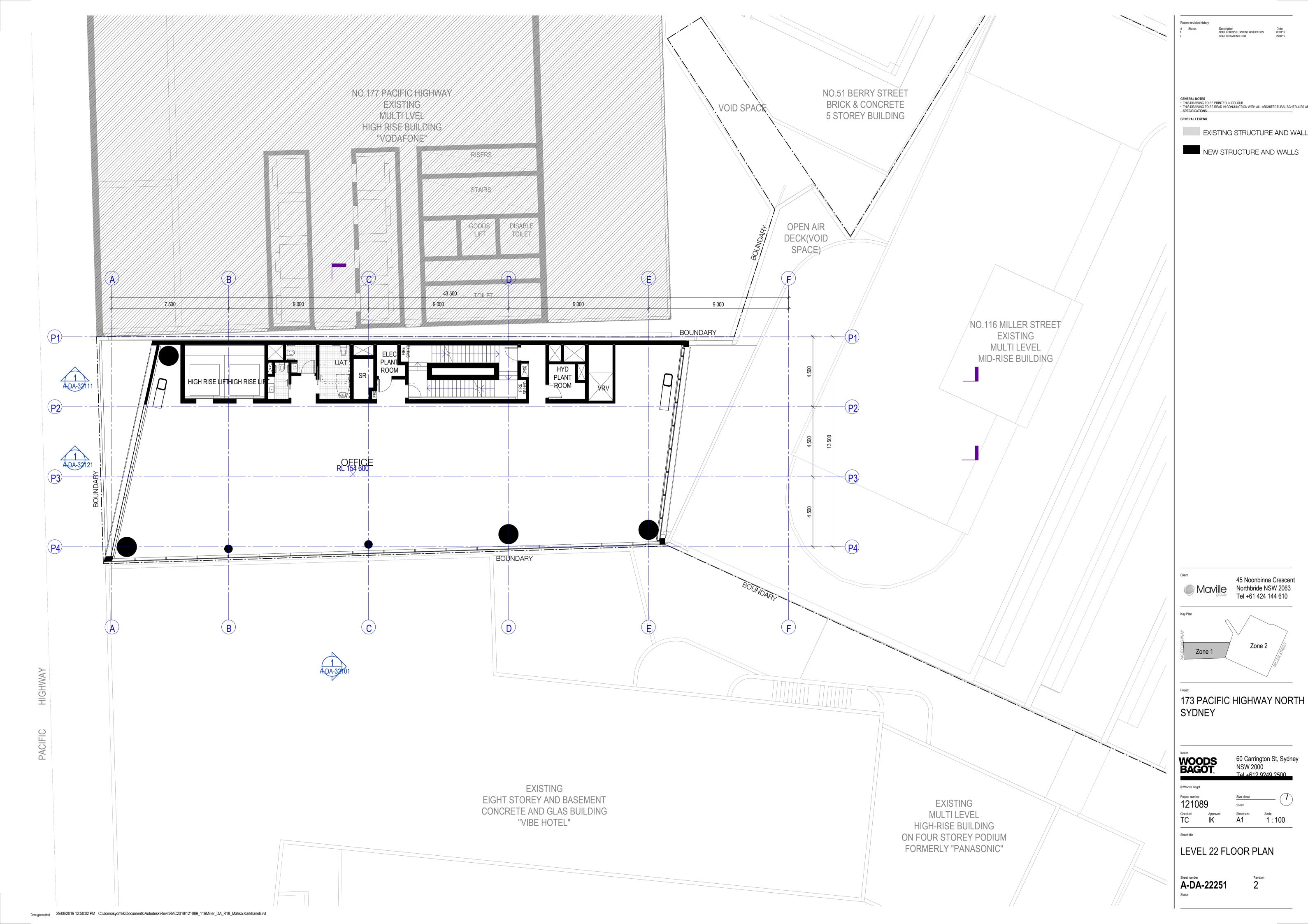


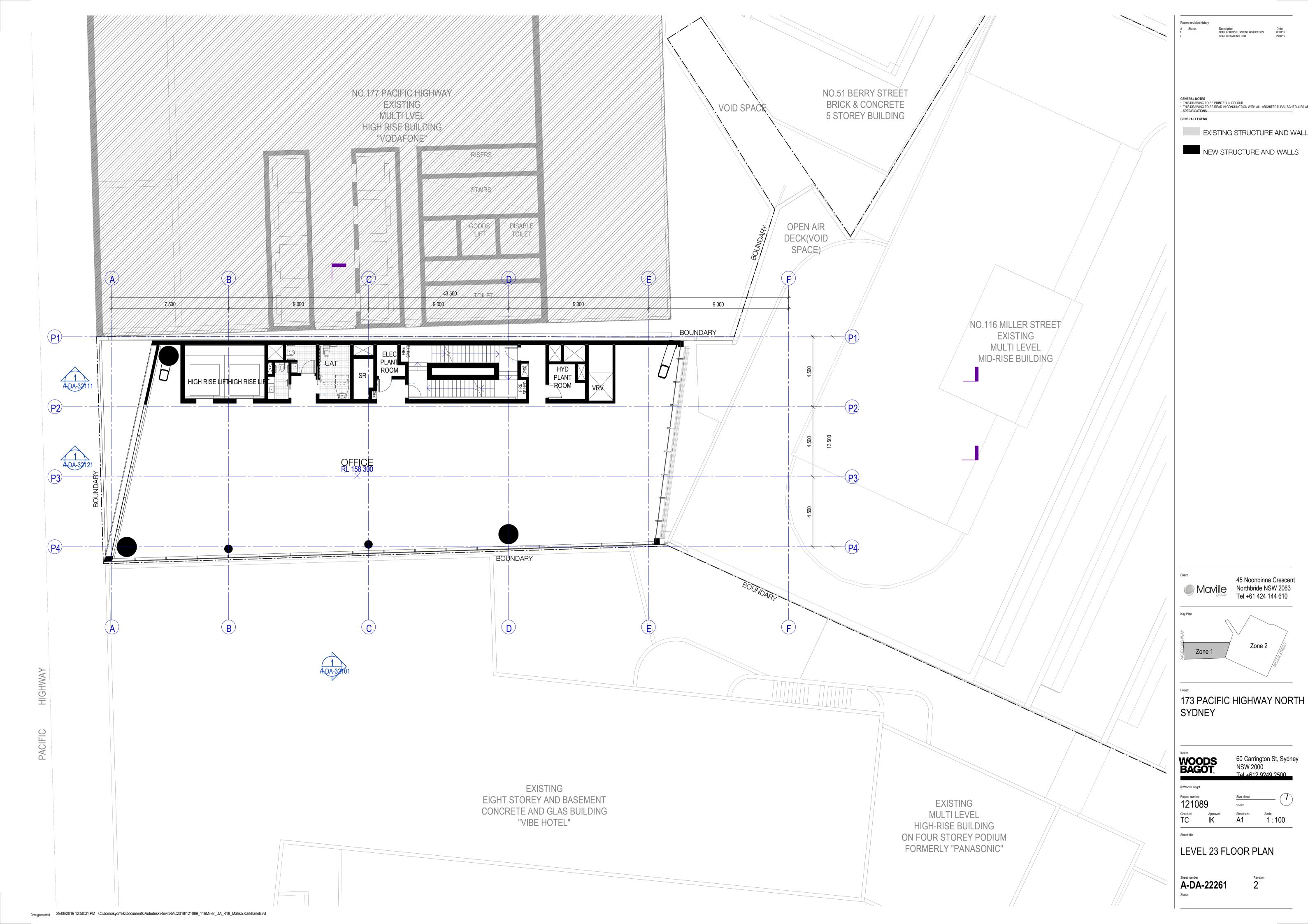


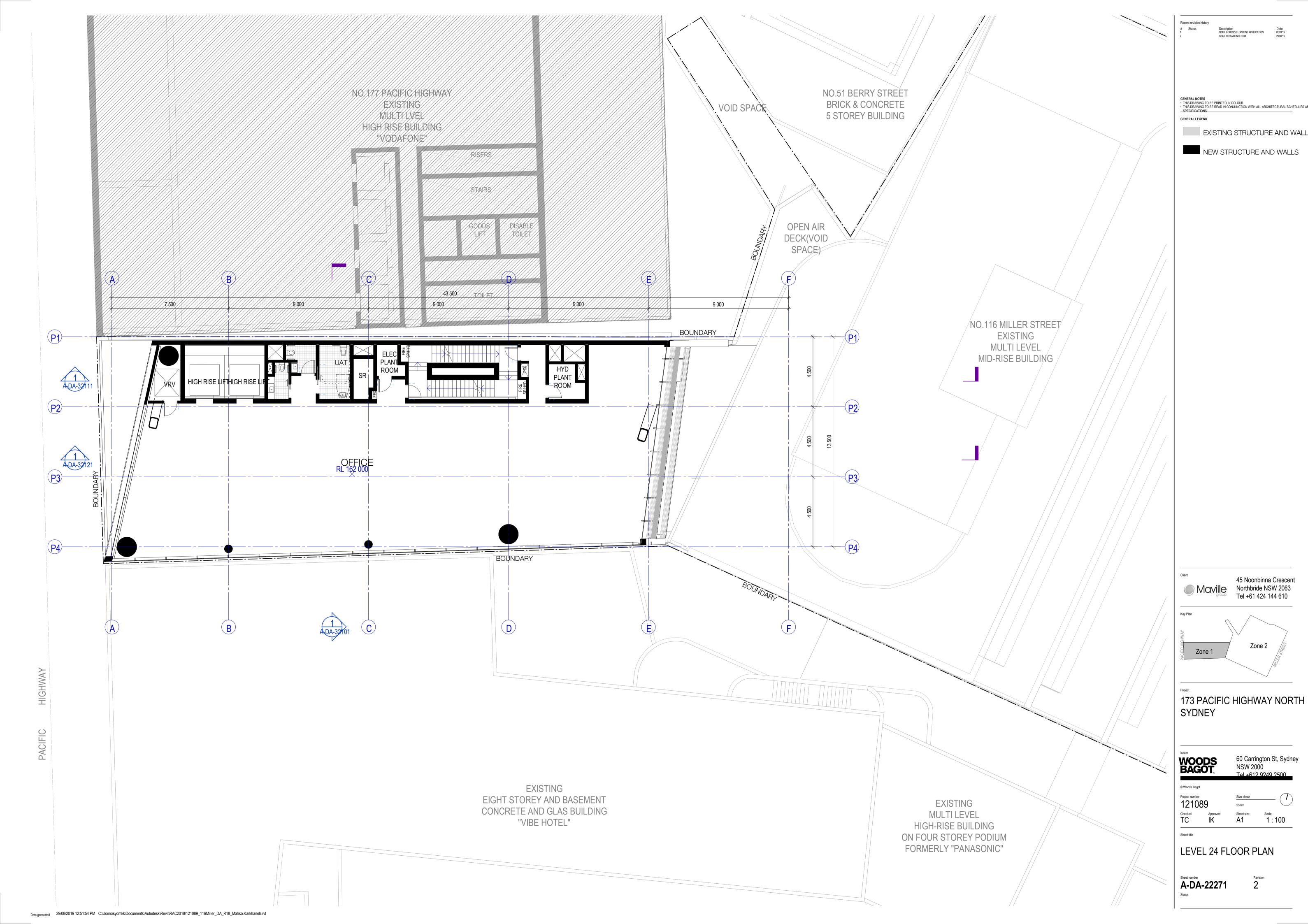


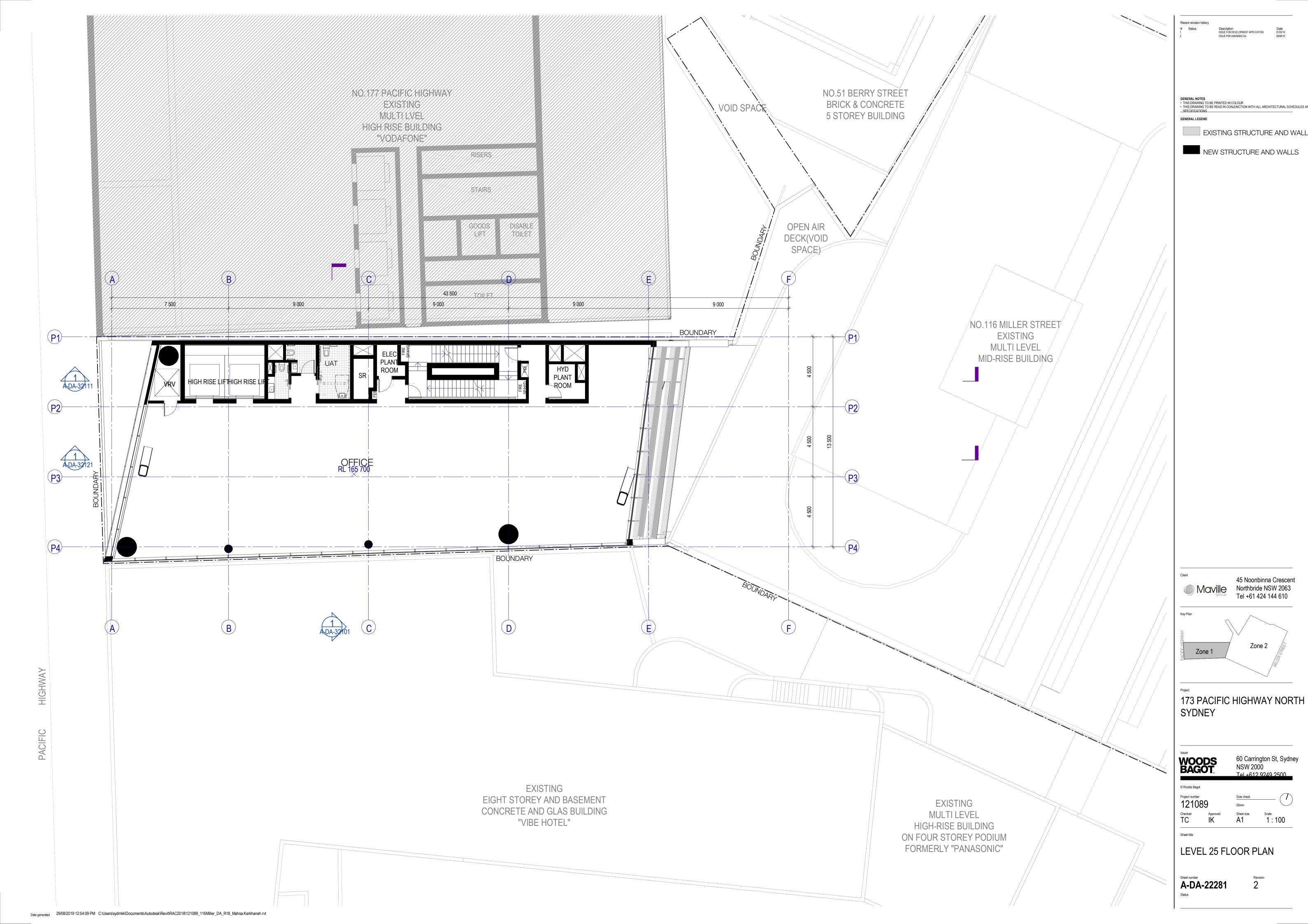


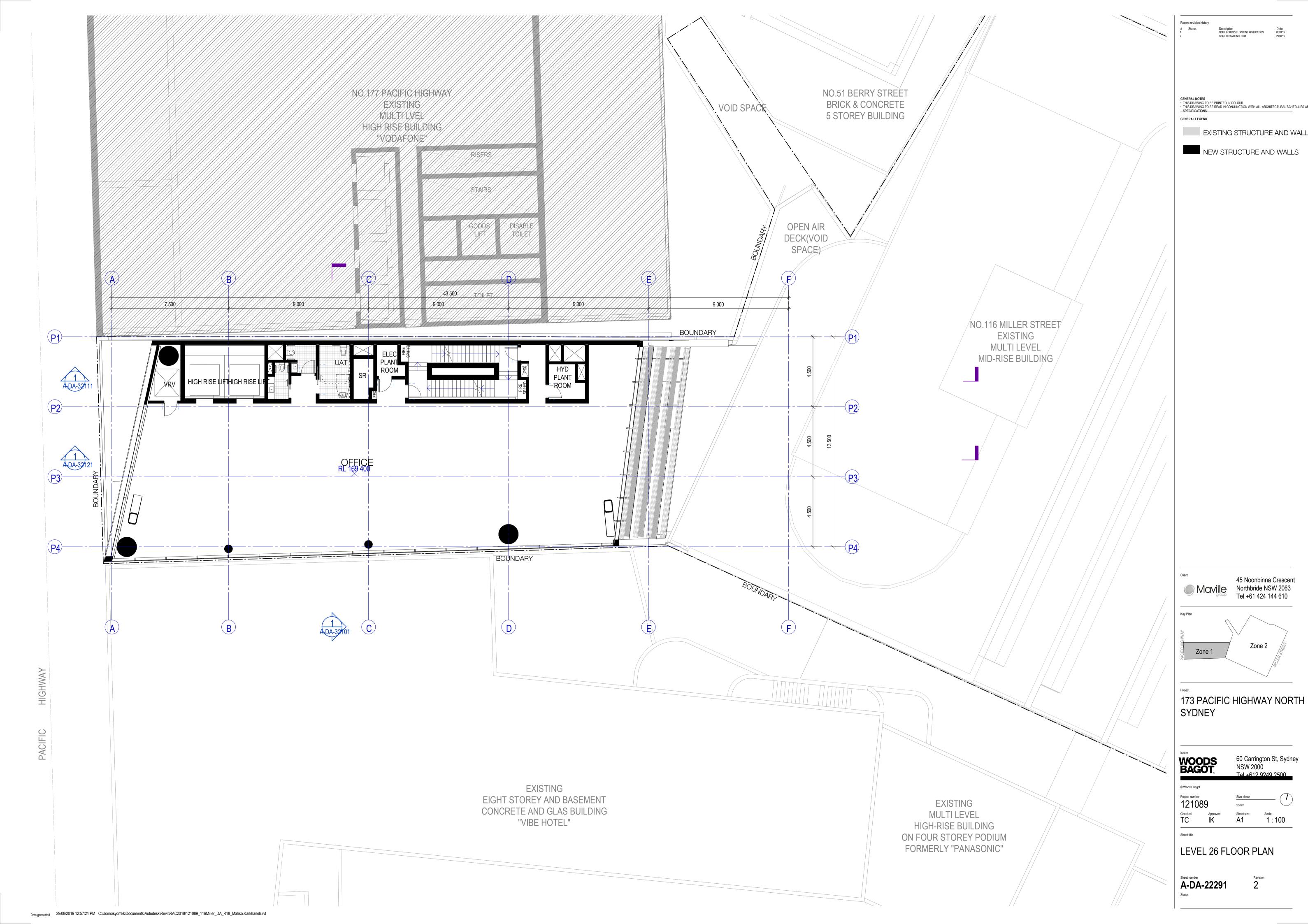


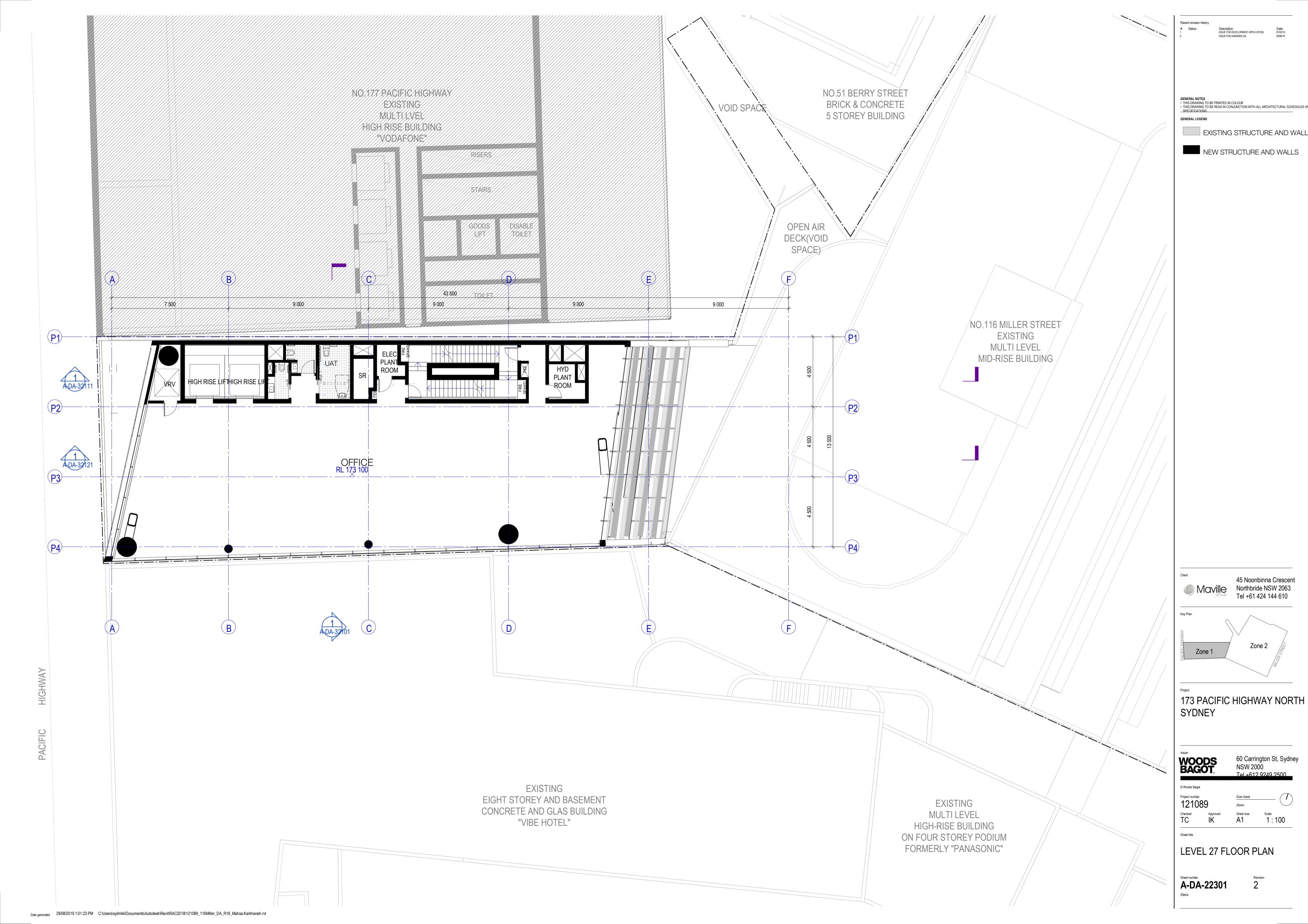


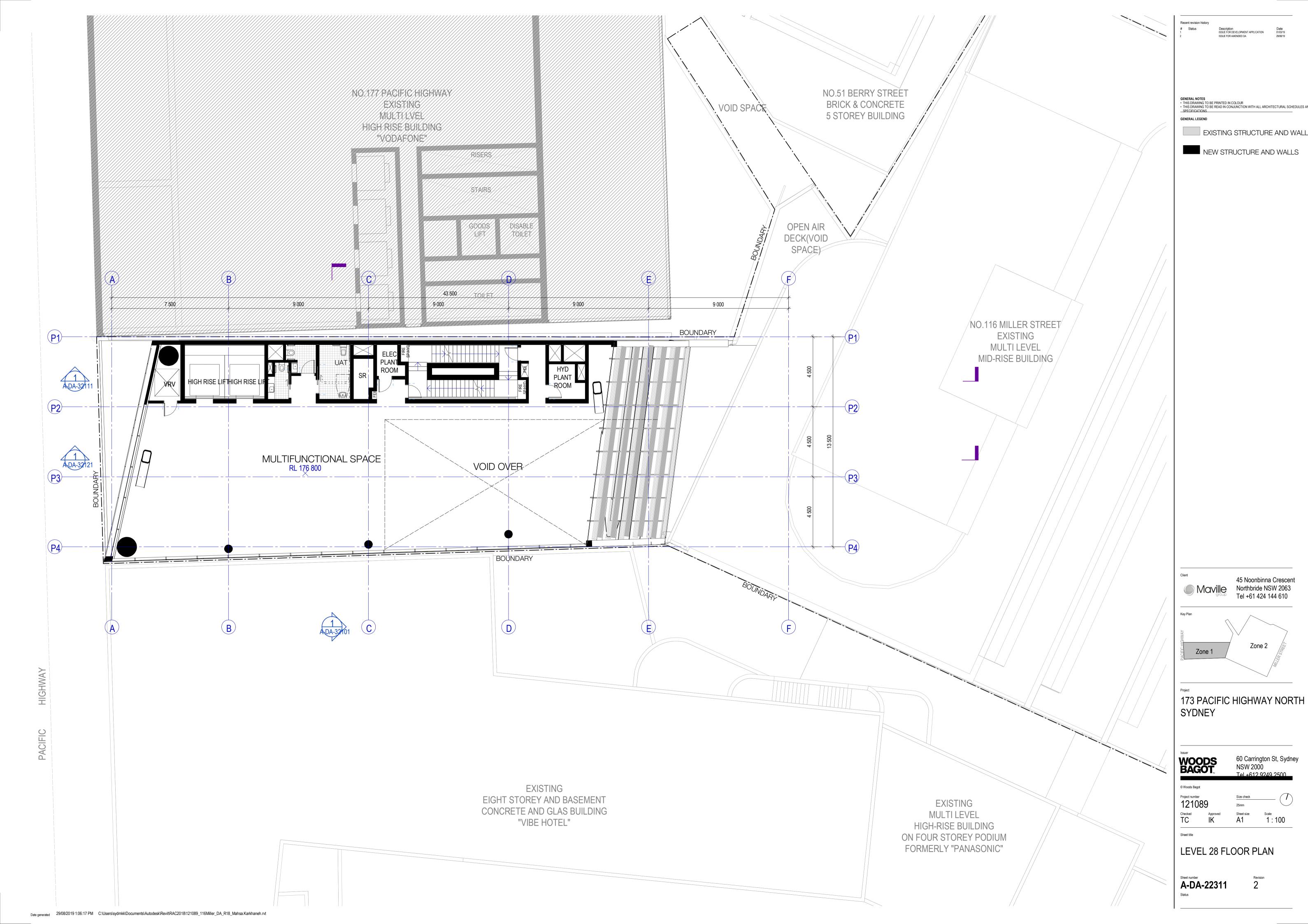


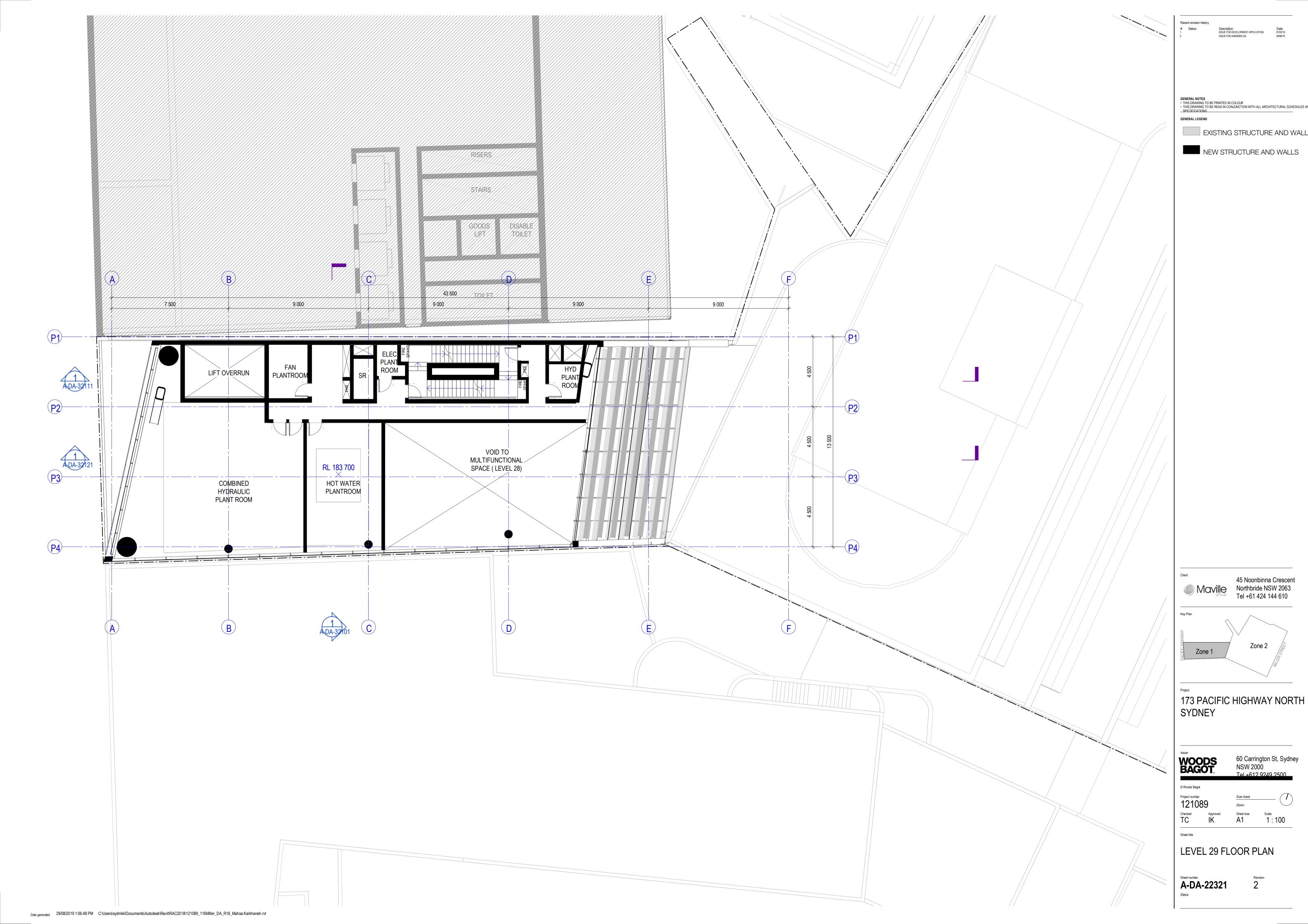


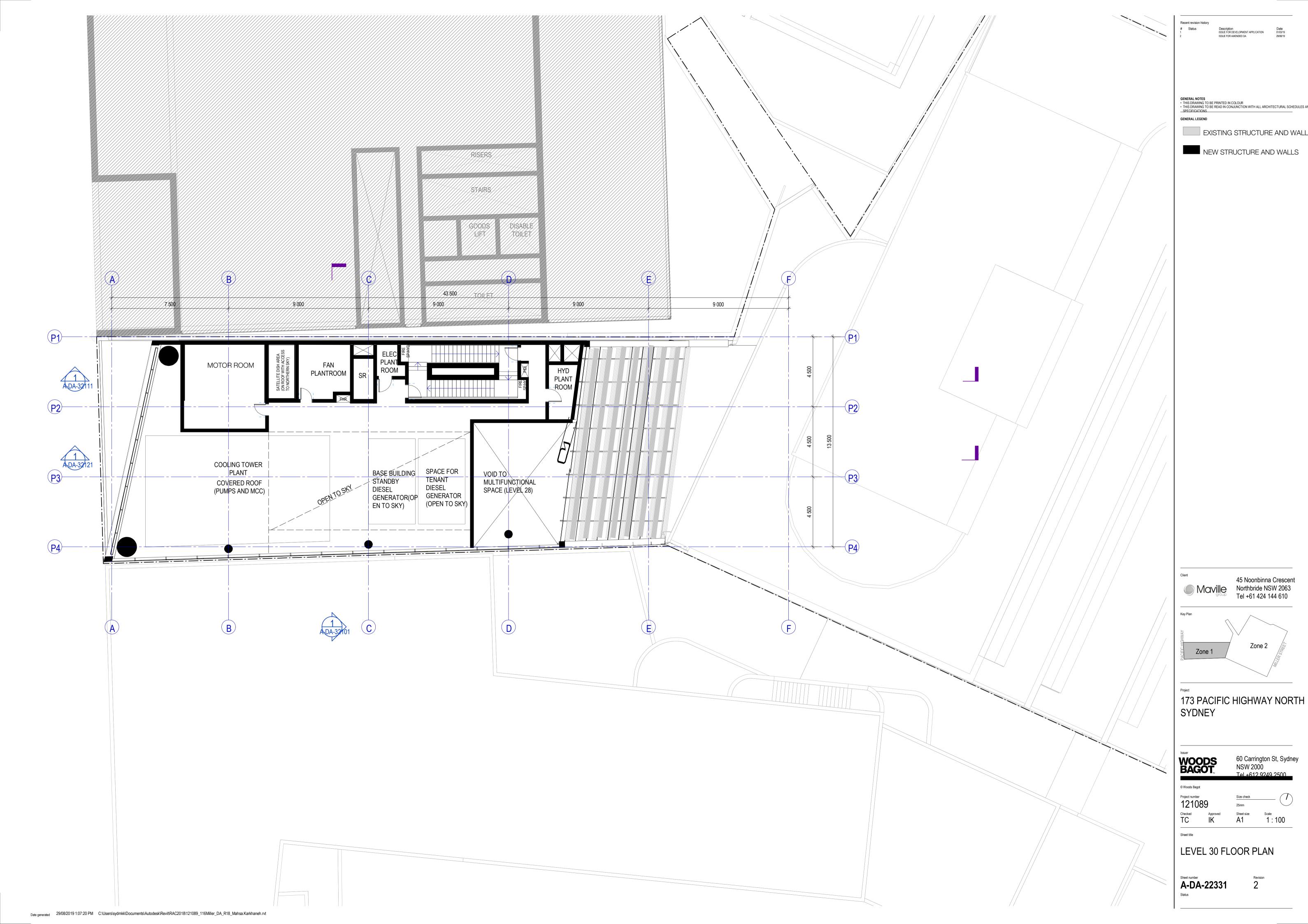


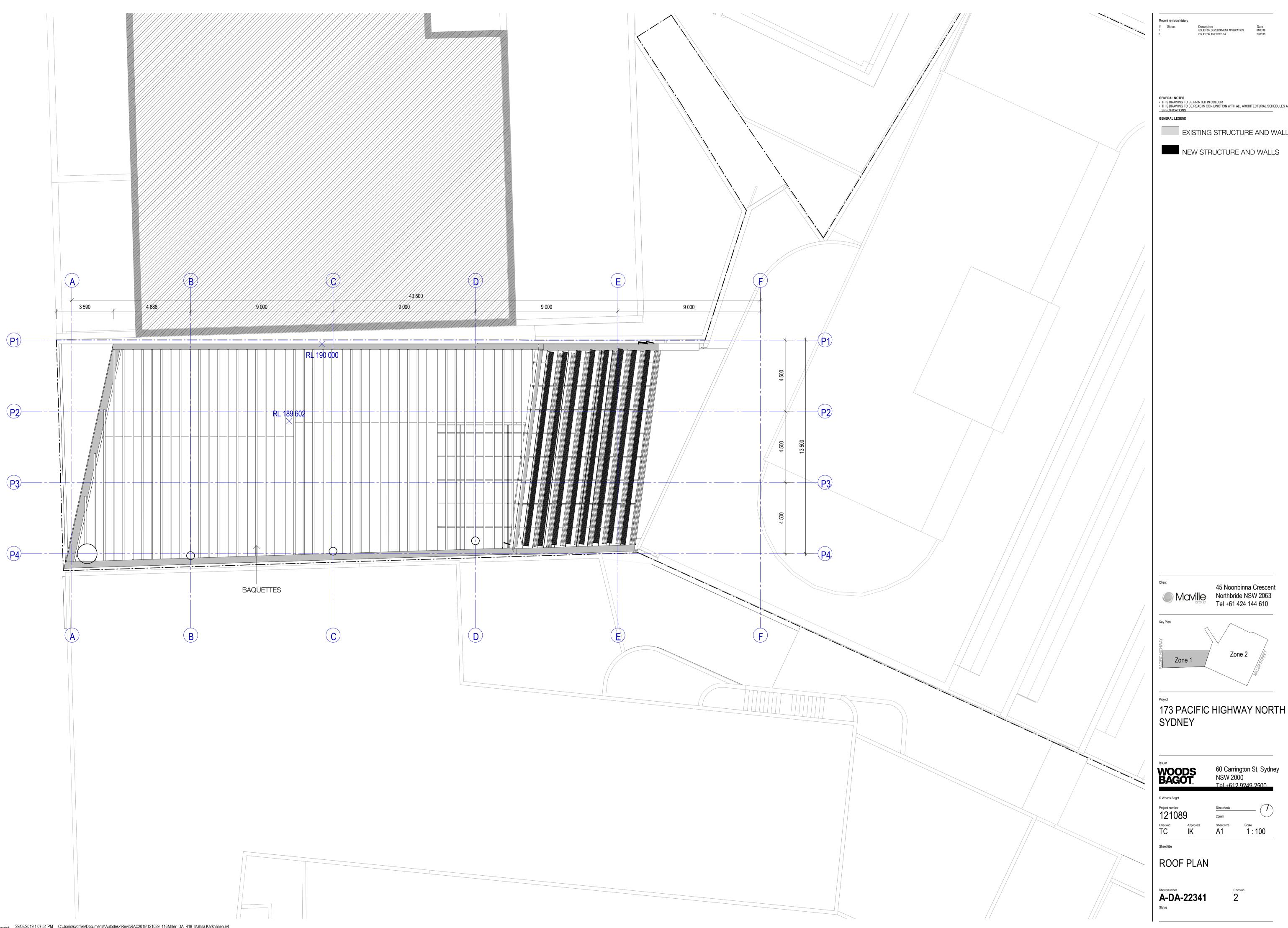




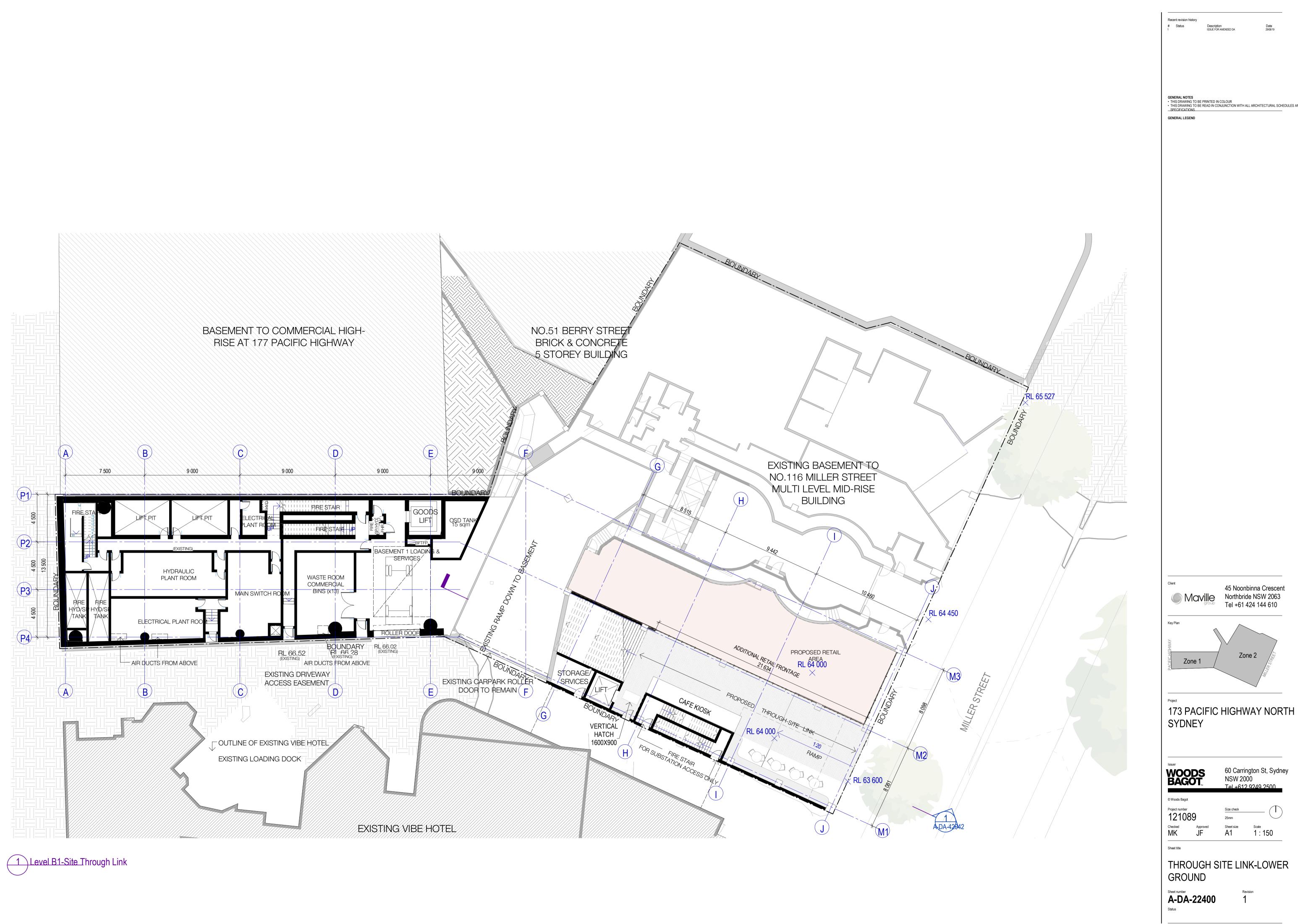


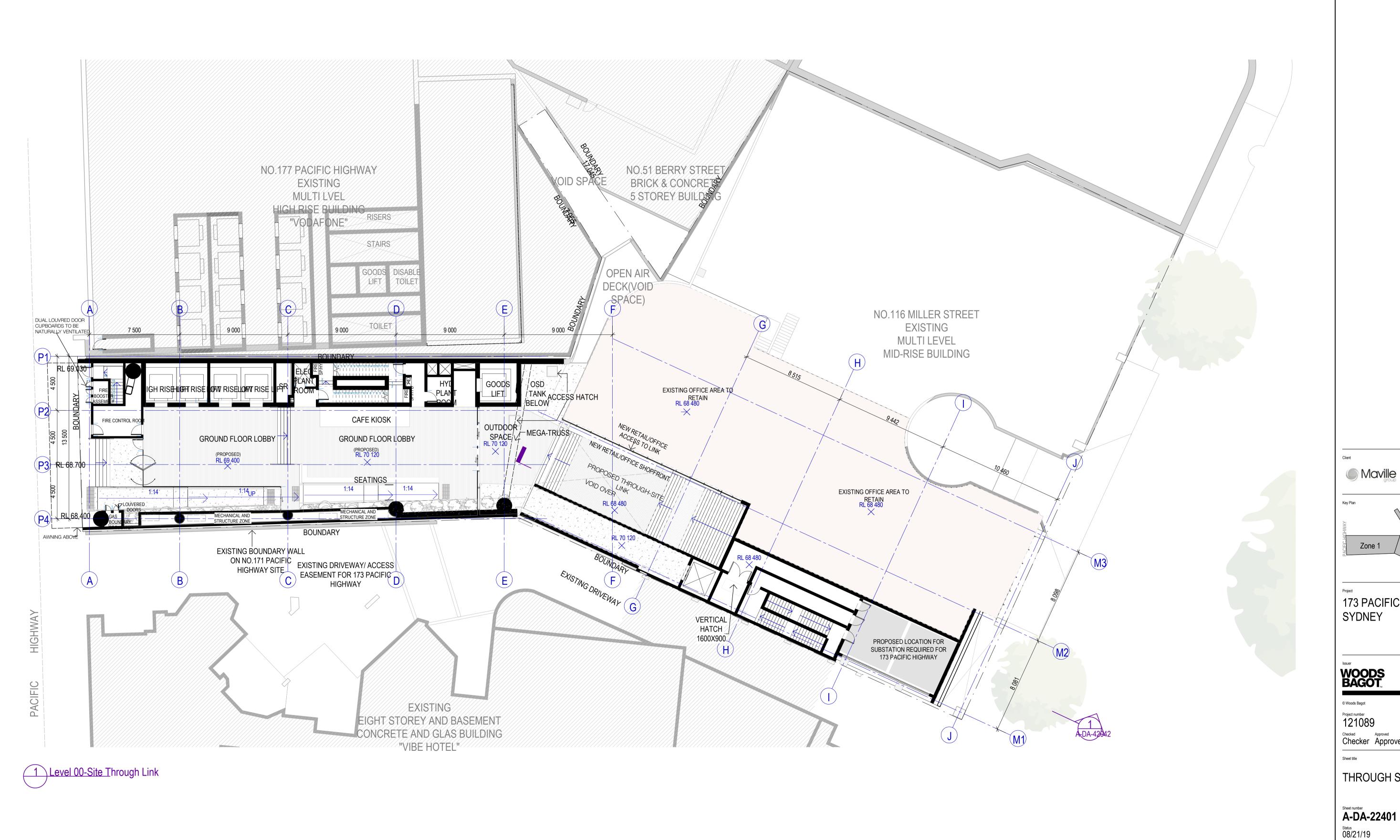






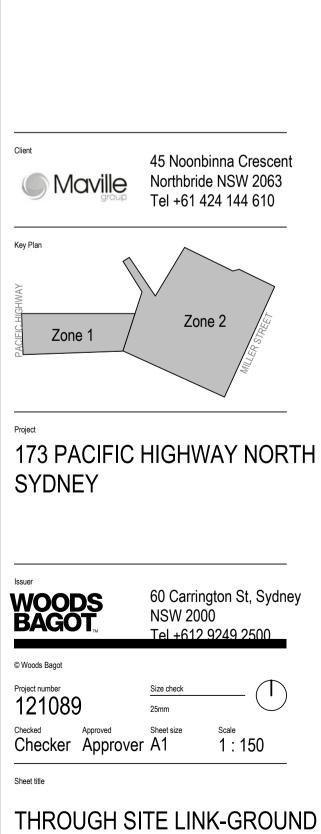
Date generated 29/08/2019 1:07:54 PM C:\Users\sydmkk\Documents\Autodesk\Revit\RAC2018\121089_116Miller_DA_R18_Mahsa.Karkhaneh.rvt






nt revision history	
Status	Description ISSUE FOR AMEN

Date 29/08/19



						P
						_
VENTILATION LOUVRE SPANDREL LEVEL ACF						
ALL LEVELS						
	_					
ADJACENT BUILDING 177 PACIFIC HIGHWA	Y					_
						_
		F	POD PA	CIF	1 17 IC	7
			HIĆ	SHW	/AY	




RL 190 00031 ROOF 31
RL 184 20030
RL 180 500 Level 29
RL 176 800 Level 28
RL 173 100 Level 27
RL 169 400 Level 26
RL 165 700 Level 25
RL 162 000 Level 24
RL 158 300 Level 23
RL 154 600
RL 150 900 Level 21
RL 147 200 Level 20
RL 143 500 Level 19
RL 139 800 Level 18
RL 136 100 Level 17
RL 132 400 Level 16
RL 128 700 Level 15
RL 125 000 Level 14
RL 121 300 J3
RL 117 600 Level 12
RL 110 200
RL 106 5009
RL 102 800 Level 08
RL 99 100 Level 07
RL 95 400 Level 06
RL_91_700 Level 05
RL 88 00004
RL 80 600 Level 02
RL 76 900 Level 01

RL 68 800 Level 00

Recent revision history
 Description
 Date

 ISSUE FOR DEVELOPMENT APPLICATION
 01/03/19


 ISSUE FOR AMENDED DA
 29/08/19
 # Status GENERAL NOTES • THIS DRAWING TO BE PRINTED IN COLOUR • THIS DRAWING TO BE READ IN CONJUNCTION WITH ALL ARCHITECTURAL SCHEDULES A __SPECIFICATIONS GENERAL LEGEND Client 45 Noonbinna Crescent Northbride NSW 2063 Tel +61 424 144 610 Key Plan Zone 2 Zone 1 Project 173 PACIFIC HIGHWAY NORTH SYDNEY Issuer 60 Carrington St, Sydney NSW 2000 Tel +612 9249 2500 WOODS BAGOT © Woods Bagot Project number 121089 Size check 25mm Checked Sheet size Scale 1:250 Approved Elevations WEST ELEVATION Sheet number A-DA-32011 Revision 2 Status



Recent revision history
 Description
 Date

 ISSUE FOR DEVELOPMENT APPLICATION
 01/03/19

 ISSUE FOR AMENDED DA
 29/08/19
 # Status GENERAL NOTES • THIS DRAWING TO BE PRINTED IN COLOUR • THIS DRAWING TO BE READ IN CONJUNCTION WITH ALL ARCHITECTURAL SCHEDULES A __SPECIFICATIONS GENERAL LEGEND MAXIMUM ENVELOPE ADJACENT BUILDING Client 45 Noonbinna Crescent Northbride NSW 2063 Tel +61 424 144 610 Maville Key Plan Zone 2 Zone 1 \bigtriangleup Project 173 PACIFIC HIGHWAY NORTH SYDNEY Issuer 60 Carrington St, Sydney NSW 2000 Tel +612 9249 2500 WOODS BAGOT © Woods Bagot Project number Size check 121089 25mm $\overset{\text{Checked}}{\mathsf{TC}}$ Sheet size Scale As indicated Approved Elevations SOUTH ELEVATION Sheet number A-DA-32021 2 Status

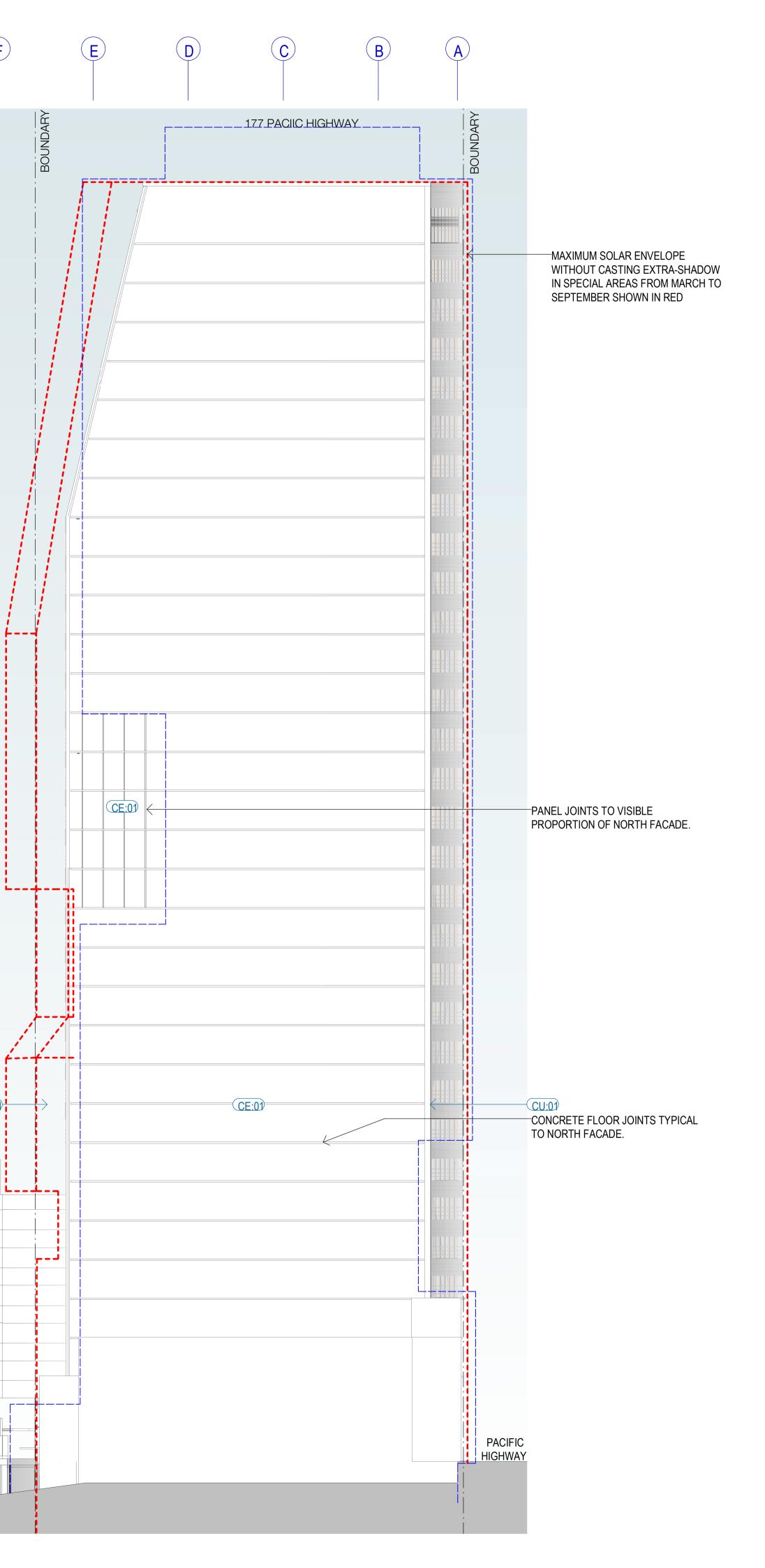


EAST ELEVATION-EXISTING BUILDING OMITTED

	Recent revision history # Status Description Date
	1 ISSUE FOR DEVELOPMENT APPLICATION 01/03/19 2 ISSUE FOR AMENDED DA 29/08/19
RL 190 00031 ROOF 31	GENERAL NOTES • THIS DRAWING TO BE PRINTED IN COLOUR • THIS DRAWING TO BE READ IN CONJUNCTION WITH ALL ARCHITECTURAL SCHEDULES / SPECIFICATIONS
RL 184 20030 Level 30	GENERAL LEGEND
RL 180 500 Level 29	ADJACENT BUILDING
RL 176 800 Level 28	
RL 173 100 Level 27	
RL 169 400 Level 26	
RL 165 700 Level 25	
RL 162 000 Level 24	
RL 158 300 Level 23	
RL 154 600 Level 22	
RL 150 900 Level 21	
RL 147 200 Level 20	
RL 143 500 Level 19	
RL 139 800 Level 18	
RL 136 100 Level 17	
RL 132 400 Level 16	
RL 128 700 Level 15	
RL 125 000 Level 14	
RL 121 300 Level 13	
RL 117 600 Level 12	
RL 113 900 Level 11	Client 45 Noonbinna Crescent
RL 110 200 Level 10	Maville Tel +61 424 144 610
RL 106 5009 Level 09	Key Plan
RL 102 8008 Level 08	Zone 1
RL 99 100 Level 07 07	Zone 1 Zone 2
RL 95 400 Level 06	
RL 91 700 Level 05 05	173 PACIFIC HIGHWAY NORTH SYDNEY
RL 88 000 Level 04	
RL 84 30003 Level 03	WOODS BAGOT 60 Carrington St, Sydney NSW 2000 Tal + 612 0240 2500
RL 80 600 Level 02	© Woods Bagot
RL 76 900 Level 01	Project number Size check 121089 Checked Approved Sheet size Scale TC IK A1 As indicated
	TC IK A1 As indicated
RL 68 80000 Level 00 RL 66 02051	EAST ELEVATION
Level B1	Sheet number Revision A-DA-32031 2
	Status

31 RL 190 000	
30 RL 184 200	
29 <u>RL 180 500</u>	
28 RL 176 800	
27 <u>RL 173 100</u>	
26 RL 169 400	
25 <u>RL 165 700</u>	
24 <u>RL 162 000</u>	
23 <u>RL 158 300</u>	
22 <u>RL 154 600</u>	
21 <u>RL 150 900</u>	
20 <u>RL 147 200</u>	
19 <u>RL 143 500</u>	
18 RL 139 800	
17 RL 136 100	
16 RL 132 400	
15 RL 128 700	
14 RL 125 000	
13 RL 121 300	
12 RL 117 600	
11 RL 113 900	
10 RL 110 200	
09 RL 106 500	
08 RL 102 800	CU:01-
07 RL 99 100	
06 RL 95 400	
05 RL 91 700	
04 <u>RL 88 000</u>	
03 RL 84 300	
02 <u>RL 80 600</u>	
01 RL 76 900	
00 RL 68 800	
B1 <u>RL 66 020</u>	


 (\mathbf{F})



Recent revision history # Status
 Description
 Date

 ISSUE FOR DEVELOPMENT APPLICATION
 01/03/19

 ISSUE FOR AMENDED DA
 29/08/19
 GENERAL NOTES
THIS DRAWING TO BE PRINTED IN COLOUR
THIS DRAWING TO BE READ IN CONJUNCTION WITH ALL ARCHITECTURAL SCHEDULES A
SPECIFICATIONS GENERAL LEGEND MAXIMUM ENVELOPE ADJACENT BUILDING Client 45 Noonbinna Crescent Northbride NSW 2063 Tel +61 424 144 610 Key Plan Zone 2 Zone 1 Project 173 PACIFIC HIGHWAY NORTH SYDNEY 60 Carrington St, Sydney NSW 2000 Tel +612 9249 2500 WOODS BAGOT © Woods Bagot Project number 121089 Size check \bigcirc 25mm Checked Approved Sheet size As indicated Sheet title NORTH ELEVATION Sheet number A-DA-32041 2 Status



	[
BAGUETTE SCREEN	RL 190 00031	
	ROOF	
	RL 184 20030	
	RL 180 5009 Level 2929	
	RL 176 800 Level 28	
	RL 173 100 Level 2727	
	RL 169 400 Level 26	
	RL 165 700 Level 25	
	RL 162 000 Level 24	
	RL 158 300 Level 23	
	RL 154 600 Level 22	
	RL 150 900 Level 21	
	RL 147 200 Level 20	
	RL 143 500 Level 19	
	RL 139 800 Level 18	
	DOMRL 136 100 Level 17	
LR LIFT OVERRUN	RL 132 400 Level 16	
	RL 128 700 Level 15	
	RL 125 000 Level 14	EXISTING ADJOINING BUILDING NORTHPOINT TOWER
	RL 121 300 Level 13	
	RL 117 600 Level 12	
	RL 113 900 Level 11	
	RL 110 200 Level 10	
	RL 106 5009	
	RL 102 8008	
	RL 99 100 Level 07	
	RL 95 40006 Level 06	
	RL 91 700 Level 05	
EXISTING ADJOINING BUILDING	RL 88 000 Level 04	
(VIBE HOTEL)	RL 84 300 Level 03	
	RL 80 600 Level 02 02	
	RL 76 900 Level 01	
	RL 68 80000	
	RL 66 020 Level B1	
	RL 60 600 Level B2	

Recent revision history # Status
 Description
 Date


 ISSUE FOR DEVELOPMENT APPLICATION
 01/03/19

 ISSUE FOR AMENDED DA
 29/08/19
 GENERAL NOTES

THIS DRAWING TO BE PRINTED IN COLOUR

THIS DRAWING TO BE READ IN CONJUNCTION WITH ALL ARCHITECTURAL SCHEDULES A
__SPECIFICATIONS_____ GENERAL LEGEND EXISTING STRUCTURE AND WALLS NEW STRUCTURE AND WALLS Client 45 Noonbinna Crescent Northbride NSW 2063 Tel +61 424 144 610 Key Plan Zone 2 Zone 1 Project 173 PACIFIC HIGHWAY NORTH SYDNEY 60 Carrington St, Sydney NSW 2000 Tel +612 9249 2500 WOODS BAGOT © Woods Bagot - (Project number 121089 Size check 25mm Checked TC Sheet size Scale 1:250 Approved Sheet title Sections CROSS SECTION Sheet number A-DA-32101 Revision 2 Status

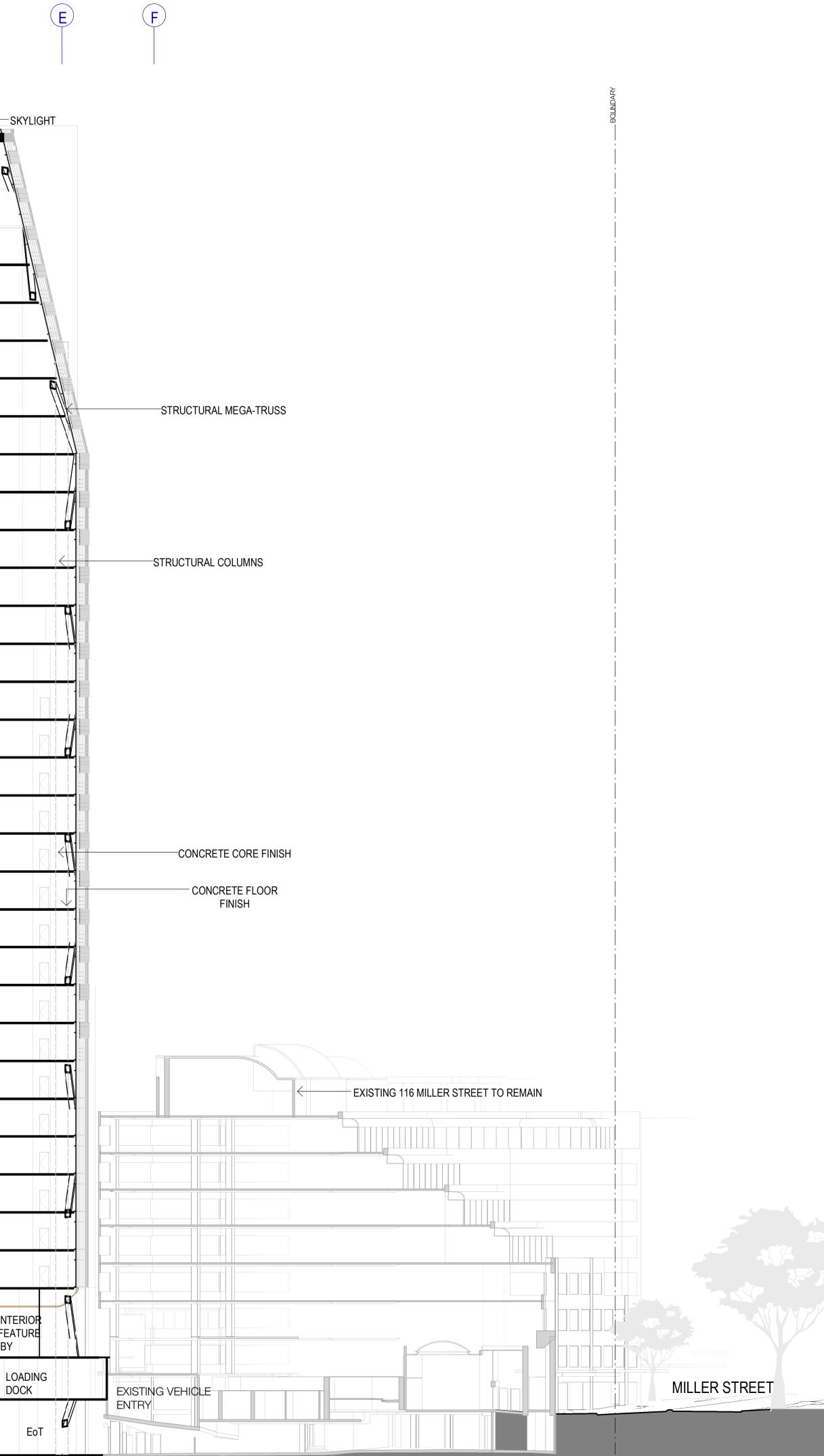
Date generated 29/08/2019 1:11:56 PM C:\Users\sydmkk\Documents\Autodesk\Revit\RAC2018\121089_116Miller_DA_R18_Mahsa.Karkhaneh.rvt



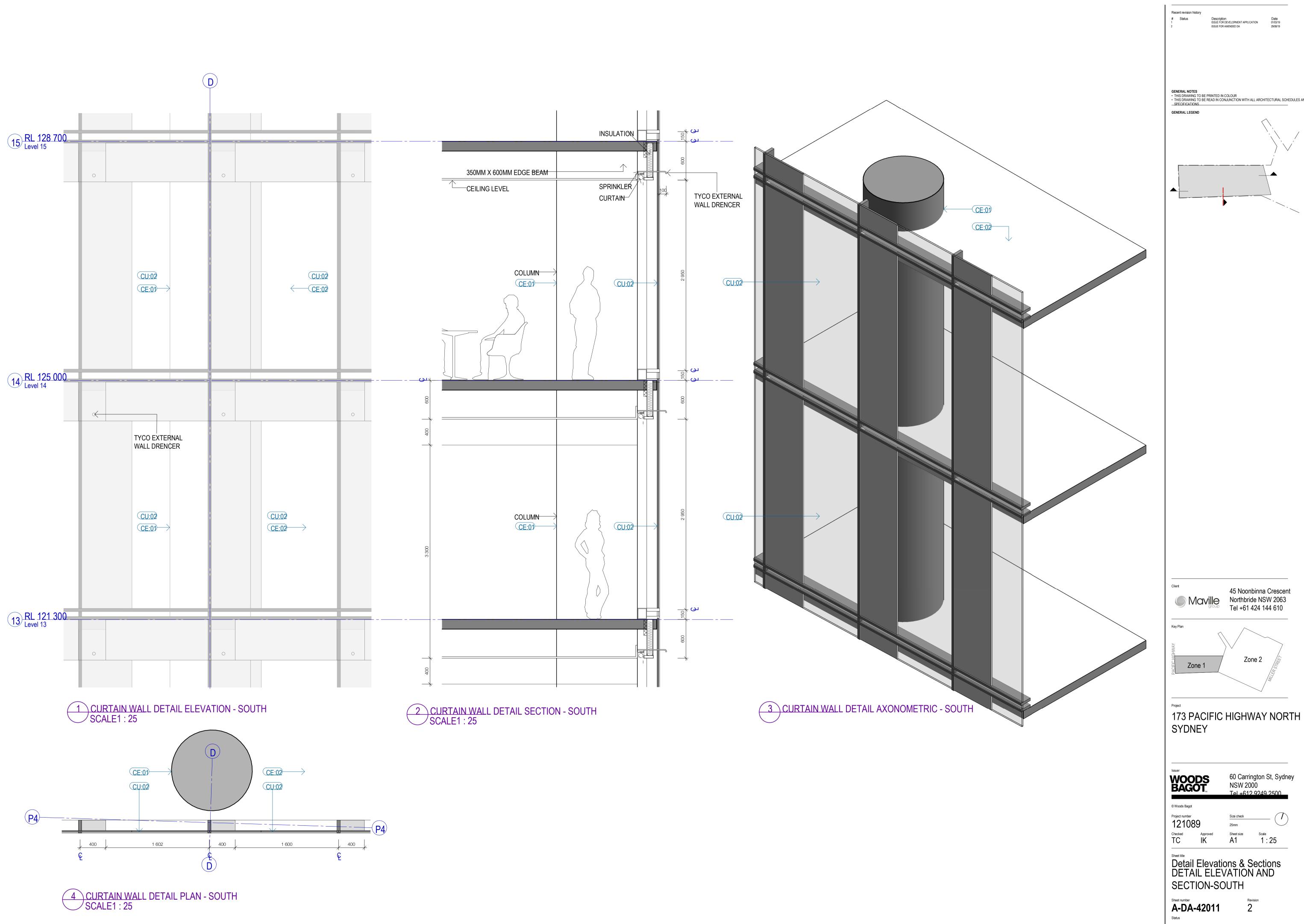
	Recent revision history Description Date # Status Description Date 1 ISSUE FOR DEVELOPMENT APPLICATION 01/03/19 2 ISSUE FOR AMENDED DA 29/08/19
RL 196 637	
	GENERAL NOTES • THIS DRAWING TO BE PRINTED IN COLOUR • THIS DRAWING TO BE READ IN CONJUNCTION WITH ALL ARCHITECTURAL SCHEDULES /
	NEW STRUCTURE AND WALLS
RL 118 000	
FUTURE VICTORIA CROSS OVER STATION DEVELOPMENT	Client 45 Noonbinna Crescent Northbride NSW 2063 Tel +61 424 144 610 Key Plan Zone 1 Zone 2 Victorial Victorial Zone 2
	173 PACIFIC HIGHWAY NORTH SYDNEY
RL 82 000	Issuer 60 Carrington St, Sydney NSW 2000 Tel +612 9249 2500 © Woods Bagot Size check
ILLER TREET PECIAL	121089 25mm Checked Approved Sheet size Scale TC IK A1 1 : 250 Sheet title Sections
REAS	LONGITUDANAL SECTION THROUGH CORE
	A-DA-32111 2 Status

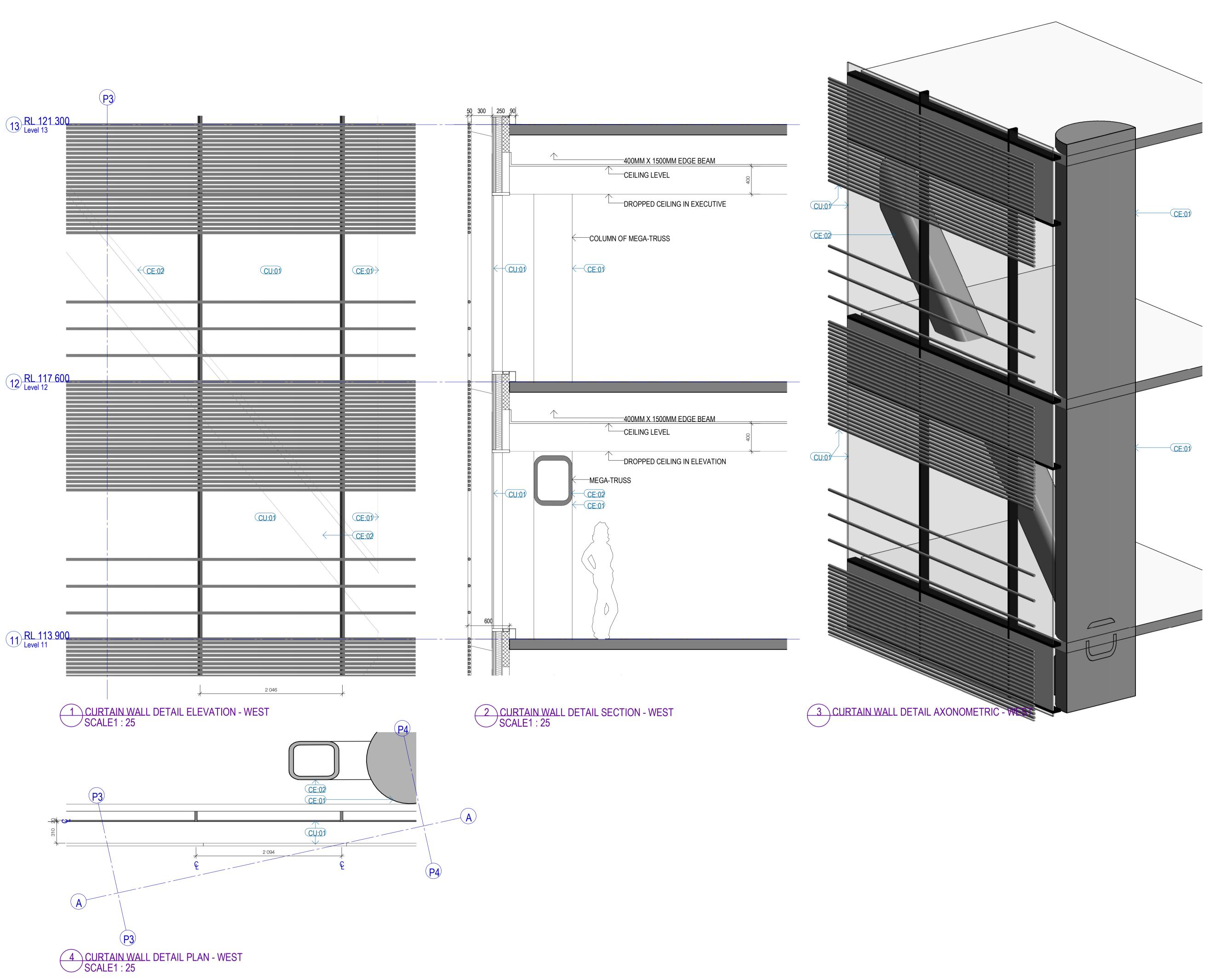
			A	B	C	D	E
	31 RL 190 000	BOUNDARY		BAGUETTE SCREEN	ROOF		SKYLIGHT
	30 RL 184 200	STRUCTURAL		PLANT PLANT	METAL ROOF PLANT		
	29 RL 180 500	MEGA-TRUSS				UNCTIONAL PACE	
	28 RL 176 800	-				FICE	
	27 RL 173 100_ Level 27	_			OFF	FICE	
	26 RL 169 400	-			OFF	FICE	
	25 RL 165 700	-			OFF	FICE	P
	24 RL 162 000	-				FICE	
	23 RL 158 300	-			OFF	FICE	
	22 RL 154 600_ Level 22	-				FICE	
	21 <u>RL 150 900</u> Level 21	-			OFF	FICE	
	20 RL 147 200 Level 20	-			OFF	FICE	
	19 RL 143 500 Level 19				OFF	FICE	C T
	18 RL 139 800	-			OFF	ICE	
	17 <u>RL 136 100</u> Level 17				OFF	ICE	
	16 <u>RL 132 400</u> Level 16				OFF	FICE	
	15 <u>RL 128 700</u> Level 15				OFF	FICE	
	14 <u>RL 125 000</u> Level 14				OFF	FICE	
	13 <u>RL 121 300</u> Level 13				OFF	FICE	
	12 <u>RL 117 600</u> Level 12 RL 113 900				OFF	FICE	
	11 <u>RL 113 900</u> Level 11 RL 110 200				OFF	FICE	
	10 <u>RL 110 200</u> Level 10 09 <u>RL 106 500</u> Level 09				OFF	FICE	
	09 Level 09 08 RL 102 800				OFF	FICE	
	07 <u>RL 99 100</u>				OFF	FICE	
	07 Level 07 06 RL 95 400				OFF	ICE	
	00 Level 06 05 RL 91 700				OFF	ICE	
	05 Level 05 04 RL 88 000	i			OFF	ICE	
	04 Level 04 03 RL 84 300				OFF	FICE	
EXISTING BUILDING	03 Level 03 02 RL 80 600				OFF	FICE	
NO.110 PACIFIC HIGHWAY	02 Level 02 01 RL 76 900				OFF	FICE	
	Level 01						INTERIOR
	PACIFIC HIGHWA	Y					FEATURE BBY
	B1 RL 68 800					BASEMENT 1	
	B2 RL 60 600	_	BASEM	ENT 2		EoT	EoT


Date generated 29/08/2019 1:12:35 PM C:\Users\sydmkk\Documents\Autodesk\Revit\RAC2018\121089_116Miller_DA_R18_Mahsa.Karkhaneh.rvt

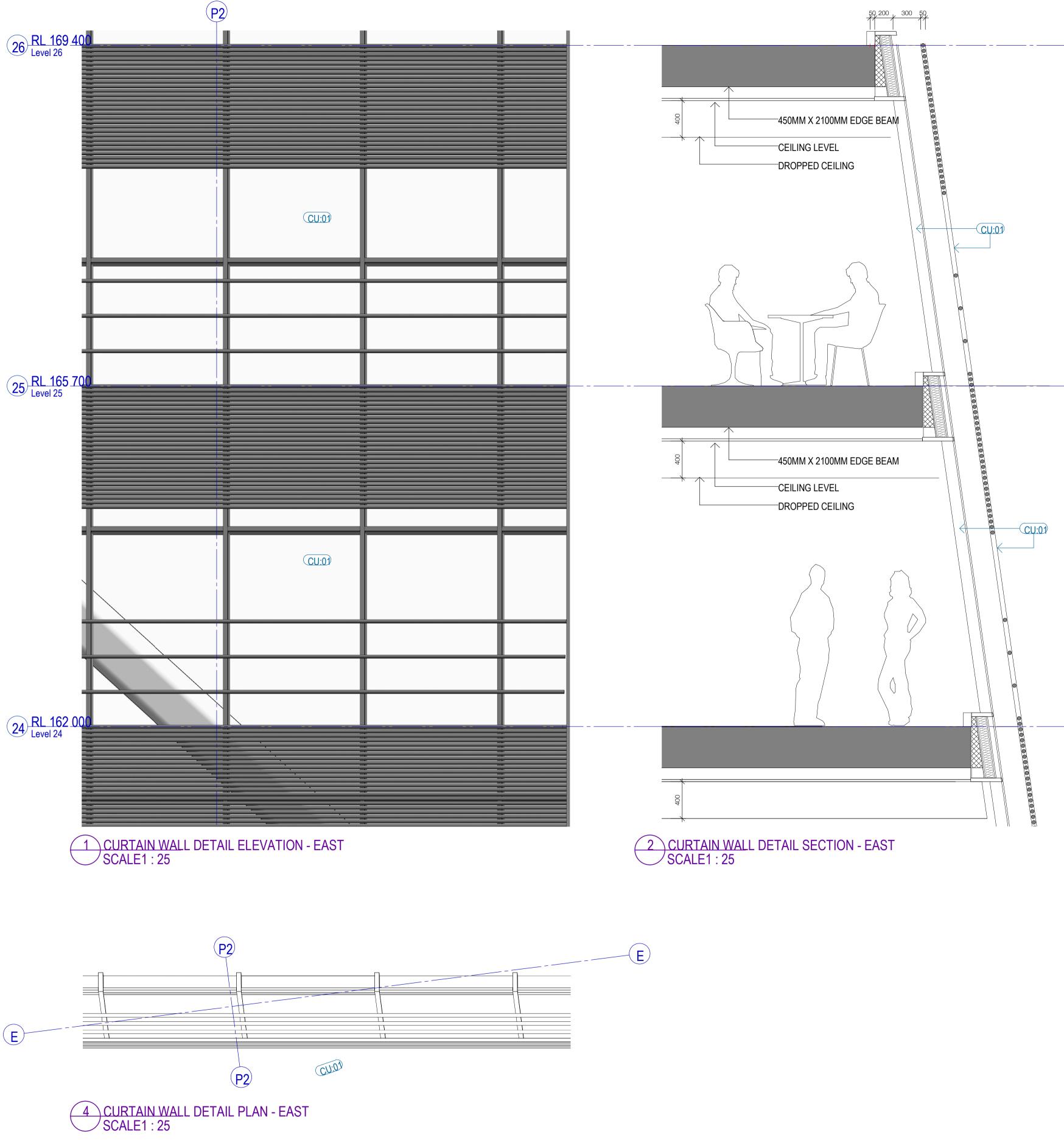


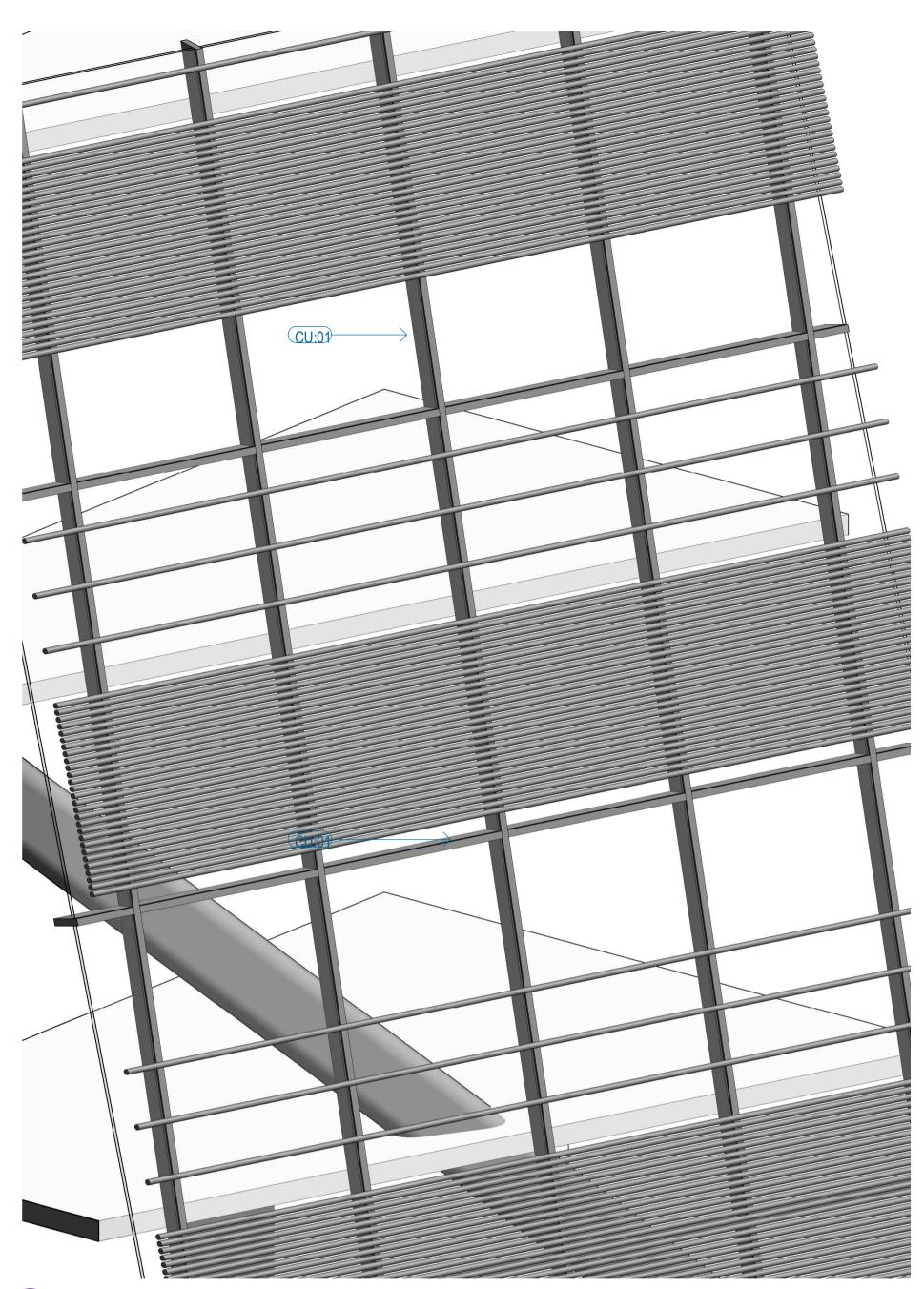
	RL 196 637	# Status Description Date 1 ISSUE FOR DEVELOPMENT APPLICATION 01/03/19 2 ISSUE FOR AMENDED DA 29/08/19
		GENERAL NOTES • THIS DRAWING TO BE PRINTED IN COLOUR • THIS DRAWING TO BE READ IN CONJUNCTION WITH ALL ARCHITECTURAL SCHEDULES AN SPECIFICATIONS GENERAL LEGEND EXISTING STRUCTURE AND WALLS NEW STRUCTURE AND WALLS
	RL 118 000	Client 45 Noonbinna Crescent
	FUTURE VICTORIA CROSS METRO STATION AND OVER STATION DEVELOPMENT	Northbride NSW 2063 Tel +61 424 144 610 Key Plan Zone 1 Zone 2 Job Project 173 PACIFIC HIGHWAY NORTH
MILLER	RL 82 000	SYDNEY Issuer 60 Carrington St, Sydney, NSW 2000 Tel +612 9249 2500 Woods Bagot Project number Size check 121089 25mn Checked Approved Sheet size Scale Checker Approver Aft 1 : 250
STREET SPECIAL AREAS		Sheet title LONGITUDANAL SECTION THROUGH OFFICE Sheet number A-DA-32121 Status











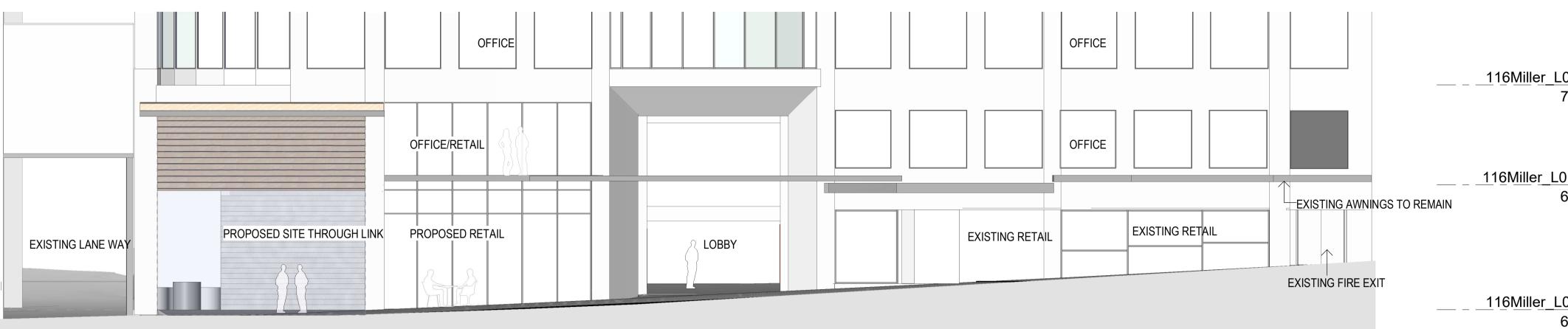
3 CURTAIN WALL DETAIL AXONOMETRIC - EAST

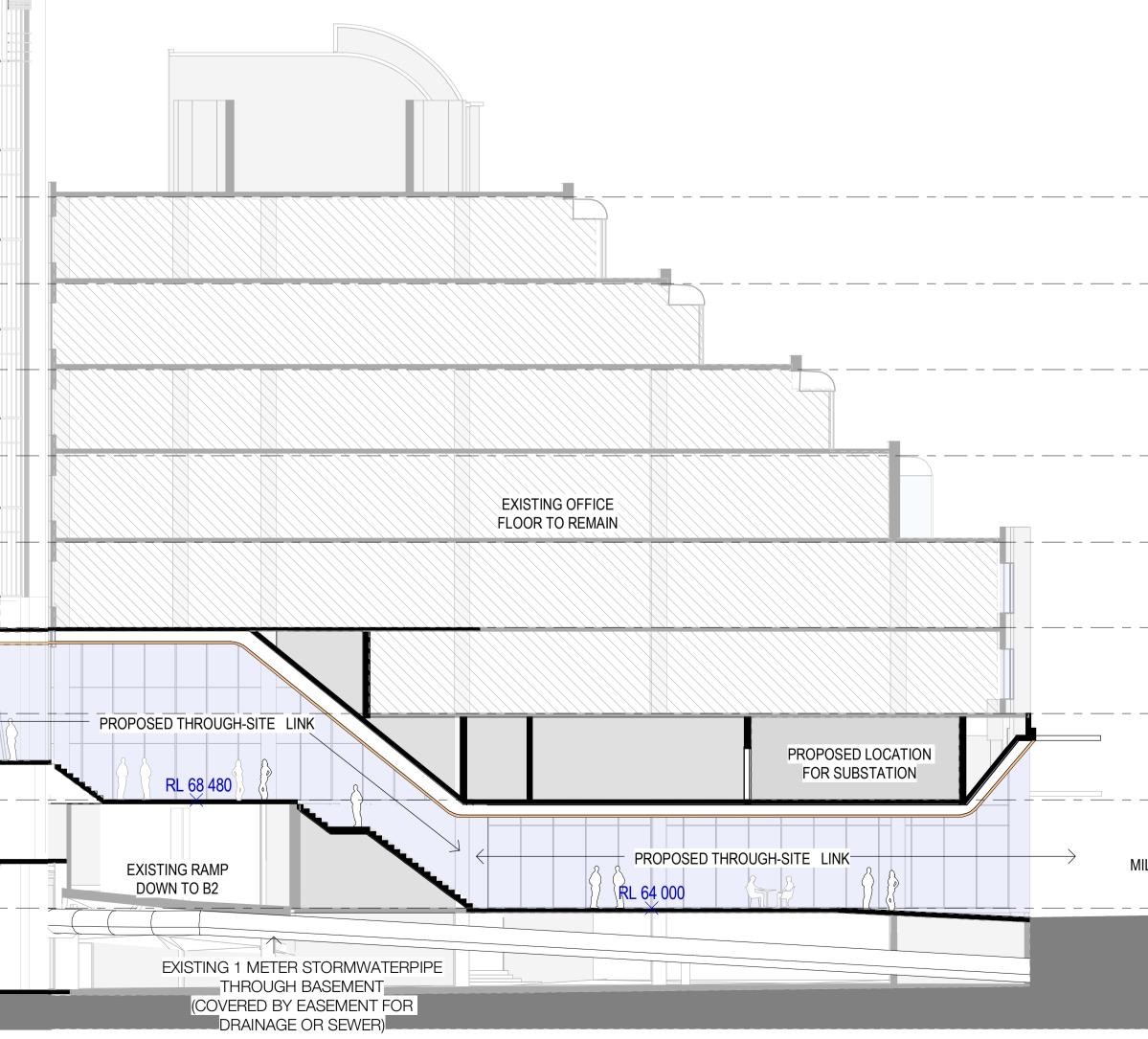


2 LONGITUDINAL SECTION THROUGH LINK SCALEI : 150

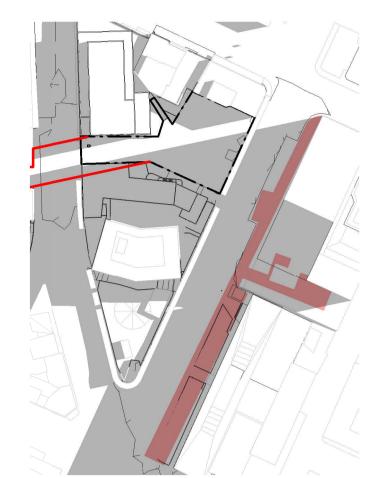
		OFFICE		
		OFFICE		
			INTERIOR FEATURE	
PACIFIC HIGHWAY	GROUND LEVEL LOBBY	RL 7(0 120	
		BASEMENT 1	LOADING DOCK	
BASE	MENT 2	EoT	EoT	

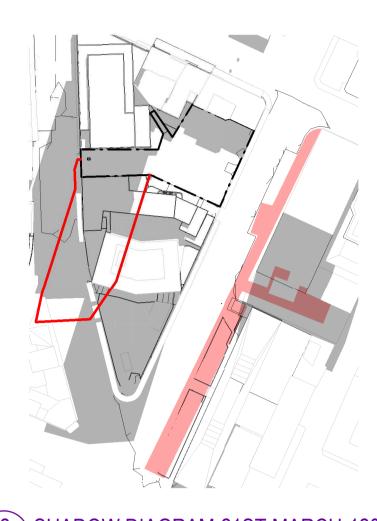
3 MILLER STREET ELEVATION-THROUGH SITE LINK SCALE1 : 100





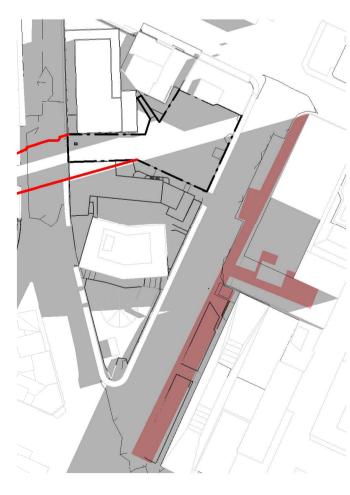
	Recent revision history # Status Description Date 1 ISSUE FOR AMENDED DA 29/08/19
	GENERAL NOTES • THIS DRAWING TO BE PRINTED IN COLOUR • THIS DRAWING TO BE READ IN CONJUNCTION WITH ALL ARCHITECTURAL SCHEDULES AN SPECIFICATIONS GENERAL LEGEND
_02_72.06 72,060	
<u>0</u> 1_ <u>68.</u> 48 <u>r</u> 68,480	
<u>_00_64.00</u> 64,000	
116Miller_L08_93.46 93,460	
116Miller_L07_89.86 89,860	
1 <u>16Miller_L0686.</u> 31 <u>r</u> 86,310	Client 45 Noonbinna Crescent Northbride NSW 2063 Tel +61 424 144 610
<u>116Miller_L05_82.74</u> 82,740	Key Plan
116Miller_L04_79.16 79,160 116Miller_L03_75.62	Zone 2 Zone 1
75,620 116Miller_L02_72.06	Project 173 PACIFIC HIGHWAY NORTH SYDNEY
72,060 1 <u>16Miller_L01_68.</u> 48 <u>*</u> 68,480	Issuer
MILLER STREET 116Miller_L00_64.00 64,000	WOODDS 60 Carrington St, Sydney NSW 2000 NSW 2000 Tel +612 9249 2500 © Woods Bagot Project number Size check 121089 25mm Checked Approved MK JF Sheet size Scale MK JF Sheet title
	ELEVATION AND SECTION-LINK Sheet number A-DA-42042 1 Status

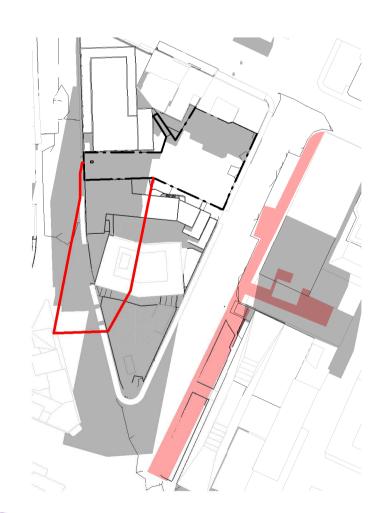




4 SHADOW DIAGRAM-21ST JUNE-0900 AM







7 SHADOW DIAGRAM-21ST SEPTEMBER-0900 AND SHADOW DIAGRAM-21ST SEPTEMBER-1200 PID SHADOW DIAGRAM-21ST SEPTEMBER -0300 PM



1 SHADOW DIAGRAM-21ST MARCH-0900 AM 2 SHADOW DIAGRAM-21ST MARCH-1200 PM 3 SHADOW DIAGRAM-21ST MARCH-0300 PM



6 SHADOW DIAGRAM-21ST JUNE-0300 PM



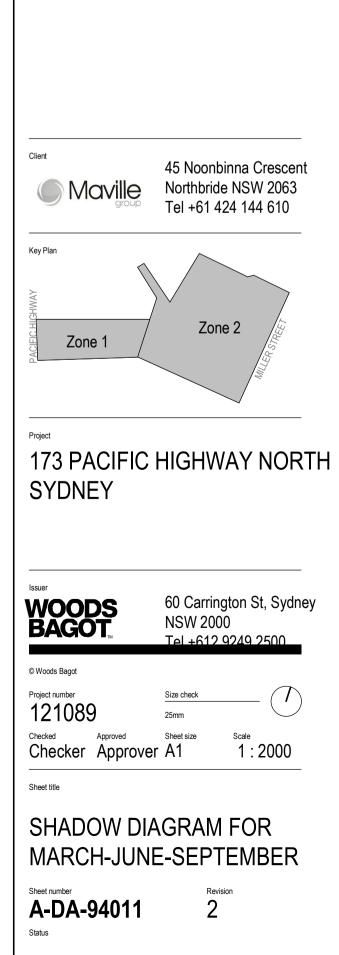
Re	ecent revision	histo
# 1	Status	

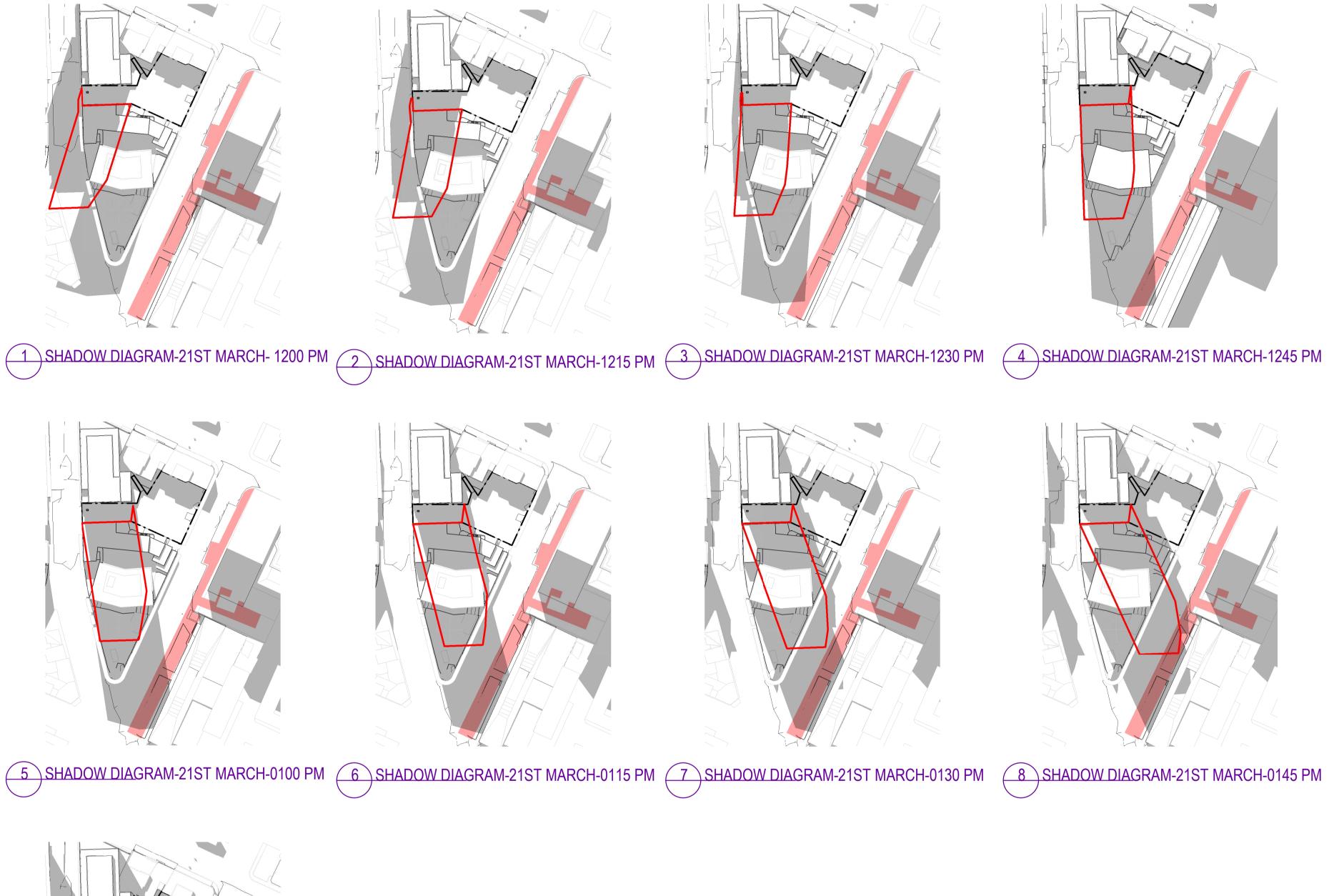
 Description
 Date

 ISSUE FOR DEVELOPMENT APPLICATION
 01/03/19

 ISSUE FOR AMENDED DA
 29/08/19

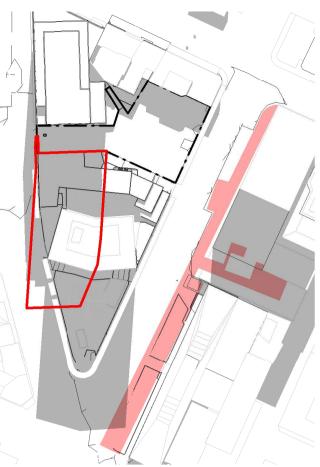
GENERAL NOTES • THIS DRAWING TO BE PRINTED IN COLOUR • THIS DRAWING TO BE READ IN CONJUNCTION WITH ALL ARCHITECTURAL SCHEDULES A __SPECIFICATIONS GENERAL LEGEND

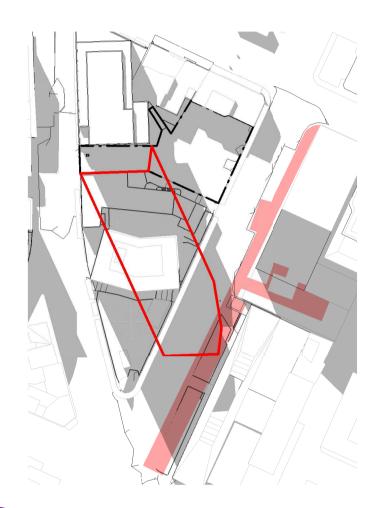










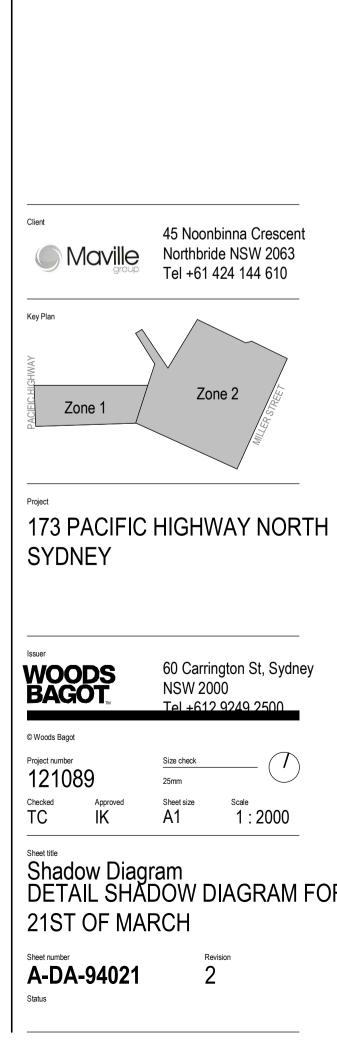


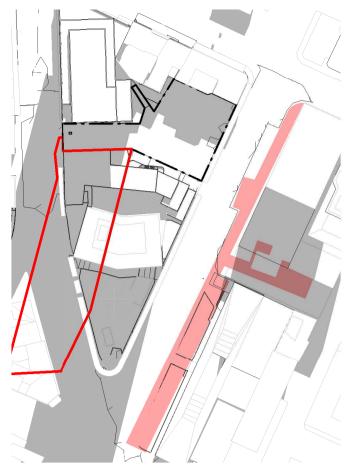
8 SHADOW DIAGRAM-21ST MARCH-0145 PM

Rec	ent revision history
# 1	Status

Description Date ISSUE FOR DEVELOPMENT APPLICATION 01/03/19 ISSUE FOR AMENDED DA 29/08/19

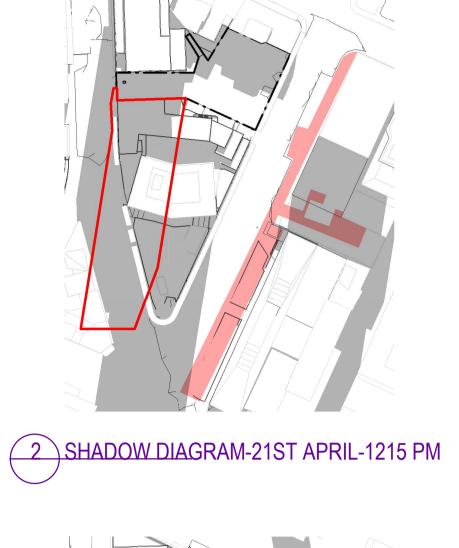
GENERAL NOTES • THIS DRAWING TO BE PRINTED IN COLOUR • THIS DRAWING TO BE READ IN CONJUNCTION WITH ALL ARCHITECTURAL SCHEDULES /
GENERAL LEGEND





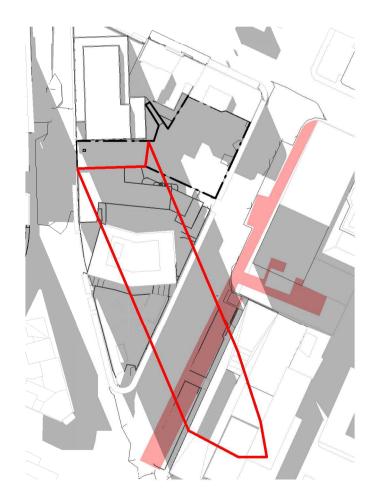
1 SHADOW DIAGRAM-21ST APRIL-1200 PM

5 SHADOW DIAGRAM-21ST APRIL-0100 PM

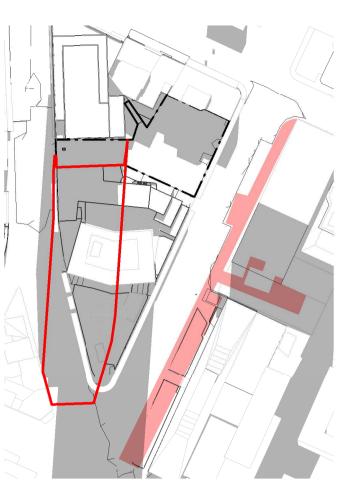




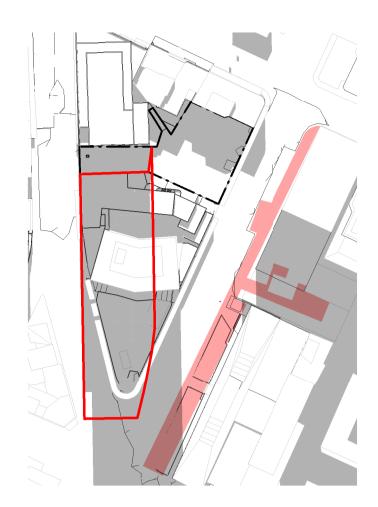
6 SHADOW DIAGRAM-21ST APRIL-0115 PM (7) SHADOW DIAGRAM-21ST APRIL-0130 PM



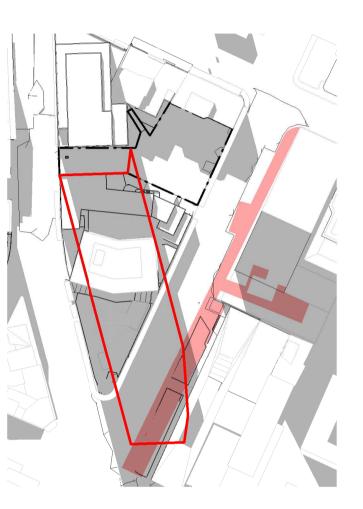


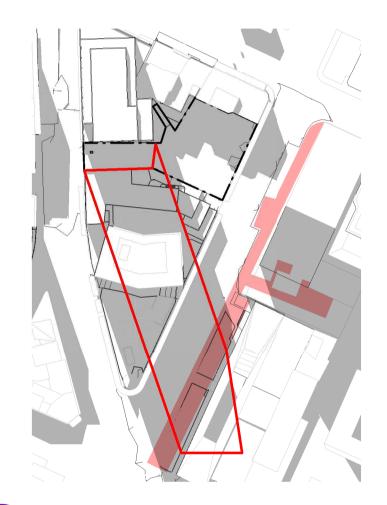


3 SHADOW DIAGRAM-21ST APRIL-1230 PM









8 SHADOW DIAGRAM-21ST APRIL-0145 PM

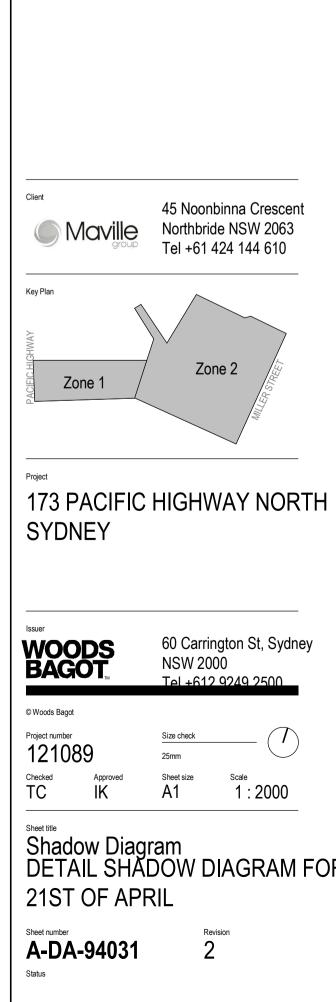
Rec	ent revision history
# 1	Status

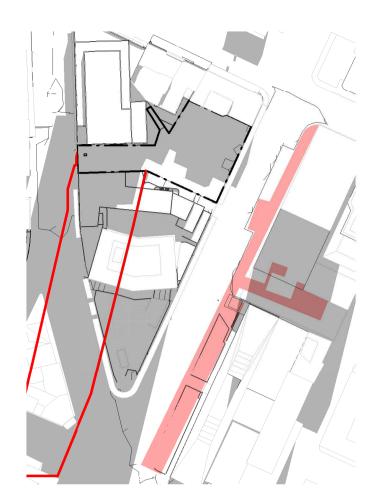
 Description
 Date

 ISSUE FOR DEVELOPMENT APPLICATION
 01/03/19

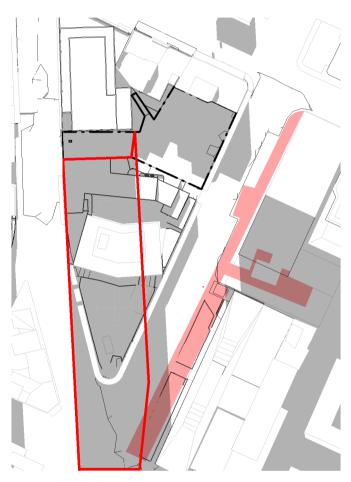
 ISSUE FOR AMENDED DA
 29/08/19

GENERAL NOTES • THIS DRAWING TO BE PRINTED IN COLOUR • THIS DRAWING TO BE READ IN CONJUNCTION WITH ALL ARCHITECTURAL SCHEDULES A __SPECIFICATIONS GENERAL LEGEND

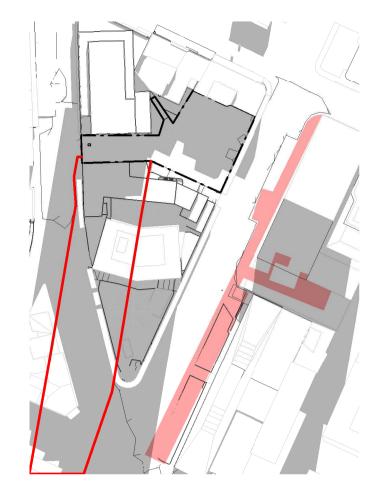




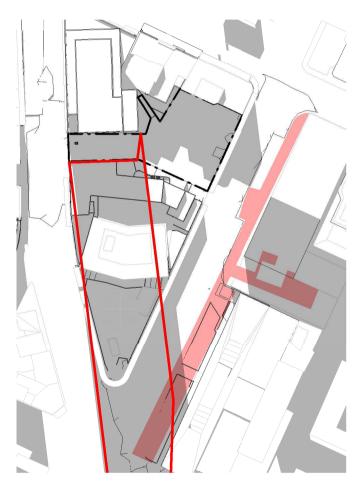




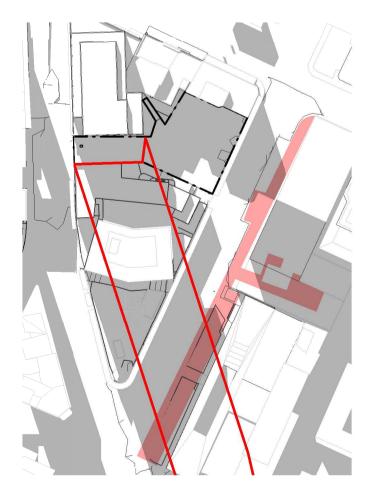
5 SHADOW DIAGRAM-21ST MAY-0100 PM



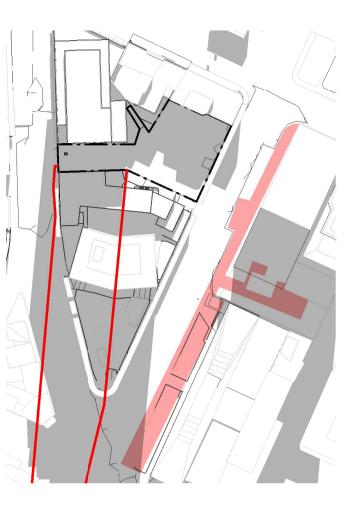
2 SHADOW DIAGRAM-21ST MAY-1215 PM



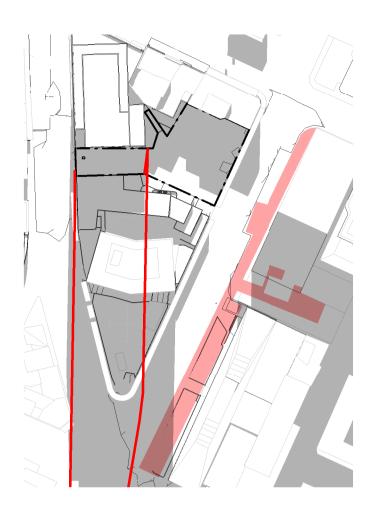
6 SHADOW DIAGRAM-21ST MAY-0115 PM



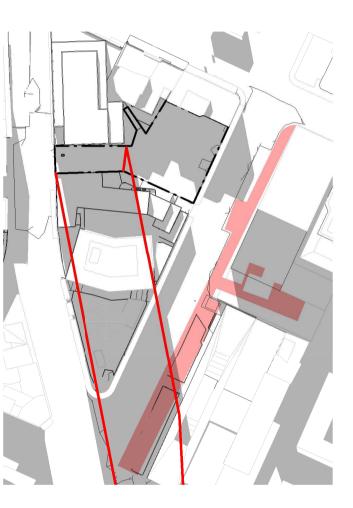




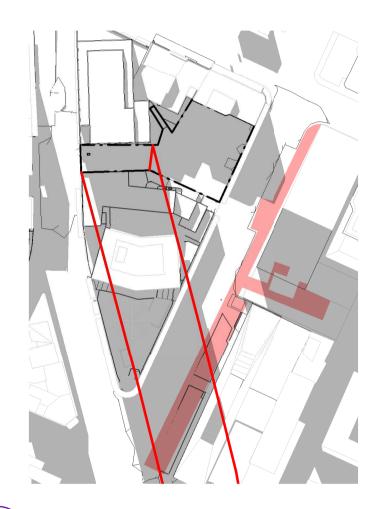
3 SHADOW DIAGRAM-21ST MAY-1230PM



4 SHADOW DIAGRAM-21ST MAY-1245 PM



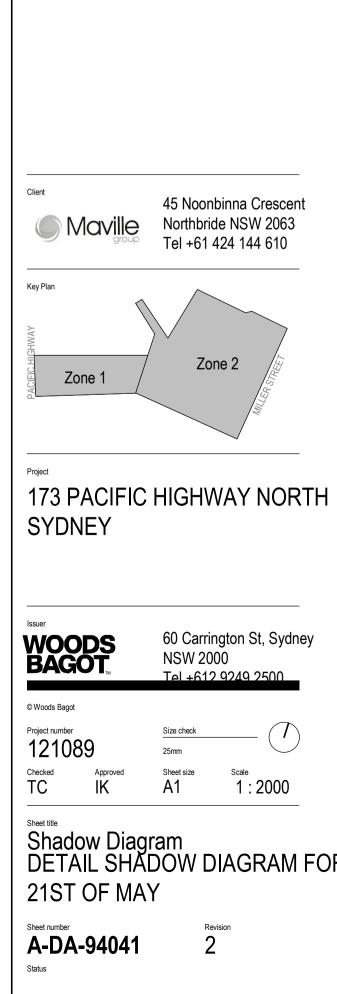
7 SHADOW DIAGRAM-21ST MAY-0130 PM



8 SHADOW DIAGRAM-21ST MAY-0145 PM

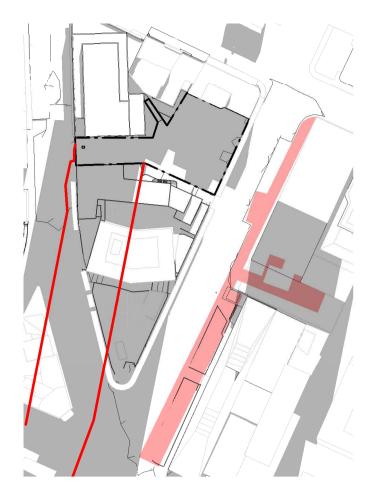
Rec	ent revision histor	y
# 1	Status	

Description Date ISSUE FOR DEVELOPMENT APPLICATION 01/03/19 ISSUE FOR AMENDED DA 29/08/19

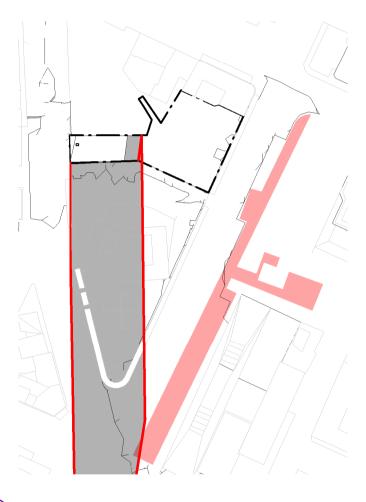




1 SHADOW DIAGRAM-21ST JUNE- 1200 PM

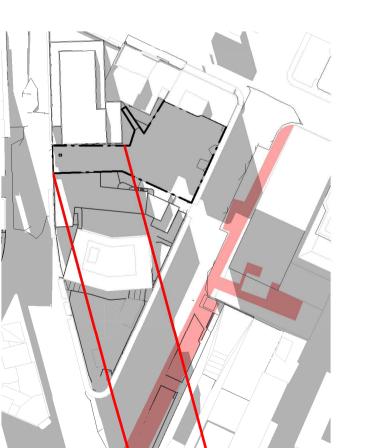


2 SHADOW DIAGRAM-21ST JUNE-1215 PM

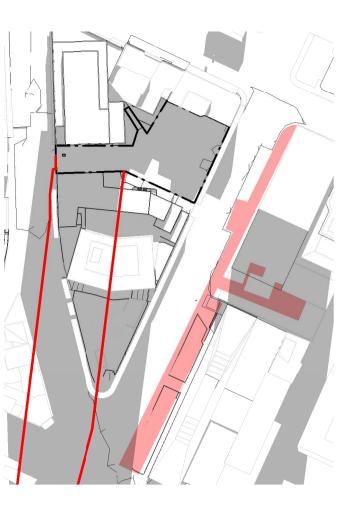


Antiparticipar

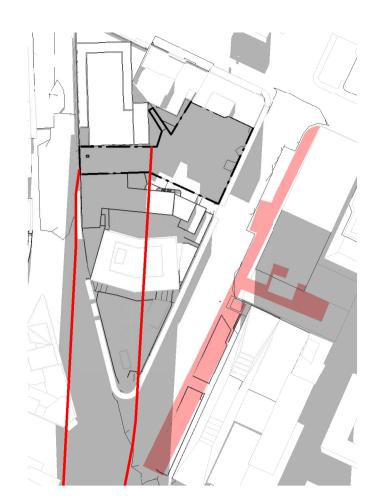
5 SHADOW DIAGRAM-21ST JUNE-0100 PM



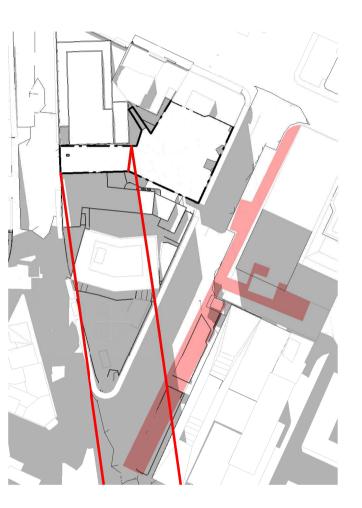
9 SHADOW DIAGRAM-21ST JUNE-0200 PM



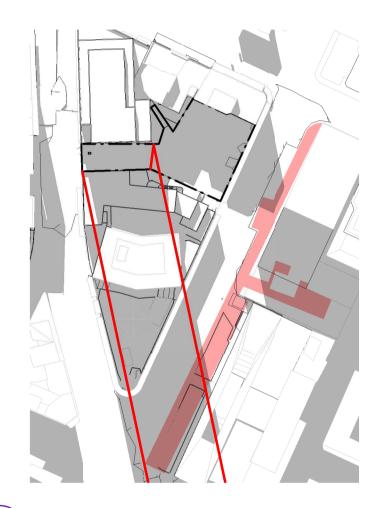
3 SHADOW DIAGRAM-21ST JUNE-1230 PM



4 SHADOW DIAGRAM-21ST JUNE-1245 PM



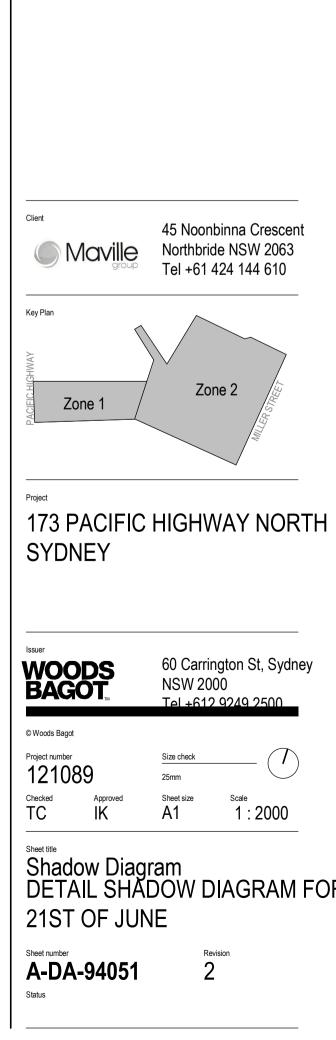
7 SHADOW DIAGRAM-21ST JUNE-0130 PM

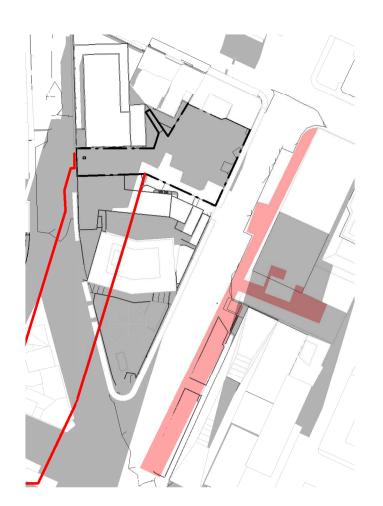


8 SHADOW DIAGRAM-21ST JUNE-0145 PM

Rec	ent revision history
# 1	Status

Description Date ISSUE FOR DEVELOPMENT APPLICATION 01/03/19 ISSUE FOR AMENDED DA 29/08/19

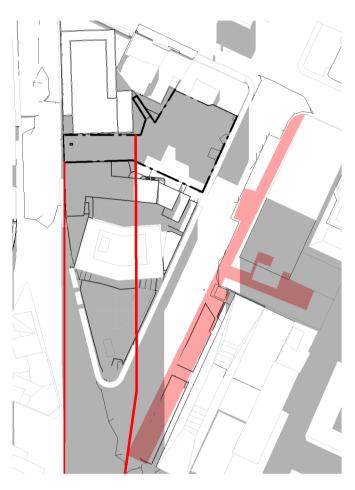






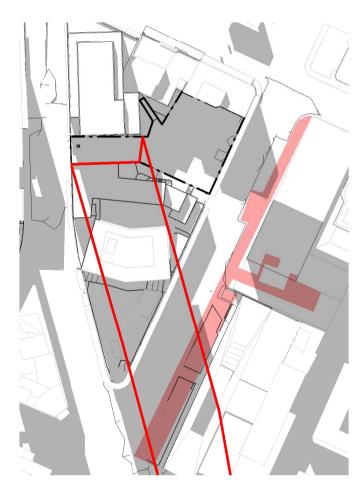
1 SHADOW DIAGRAM-21ST JULY-1200 PM



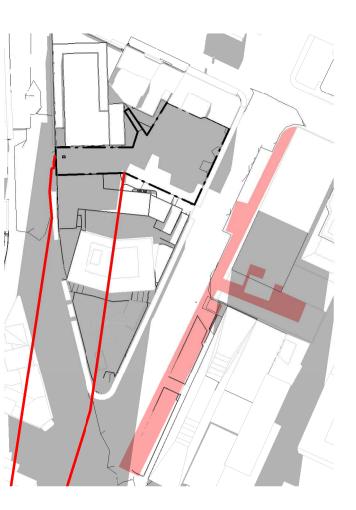


5 SHADOW DIAGRAM-21ST JULY-0100 PM

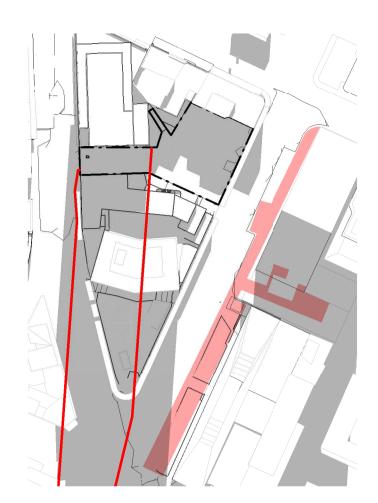




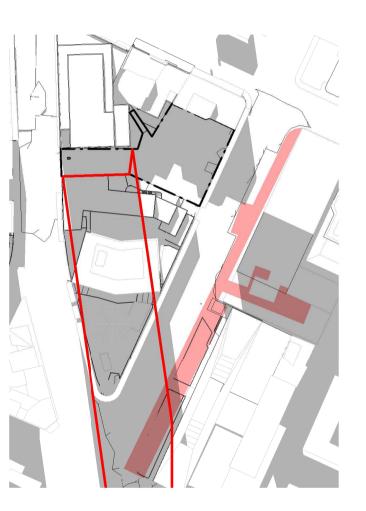




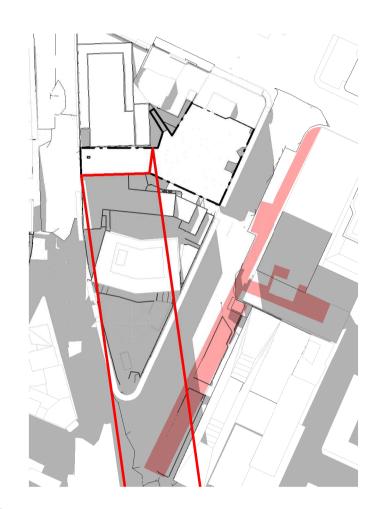
3 SHADOW DIAGRAM-21ST JULY-1230 PM







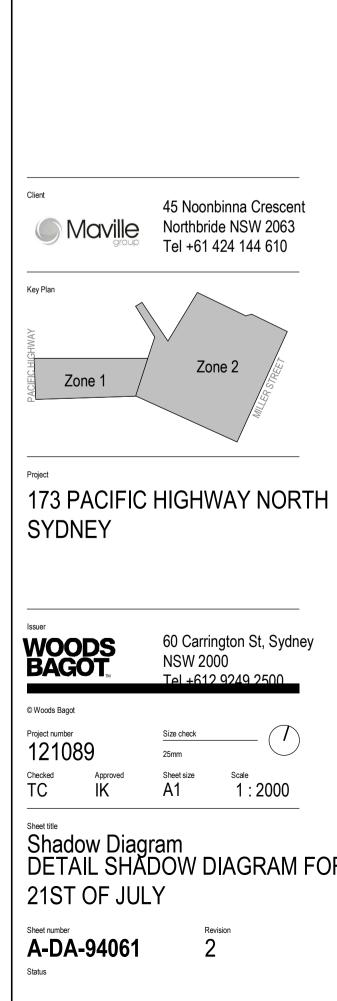
7 SHADOW DIAGRAM-21ST JULY-0130 PM



8 SHADOW DIAGRAM-21ST JULY-0145 PM

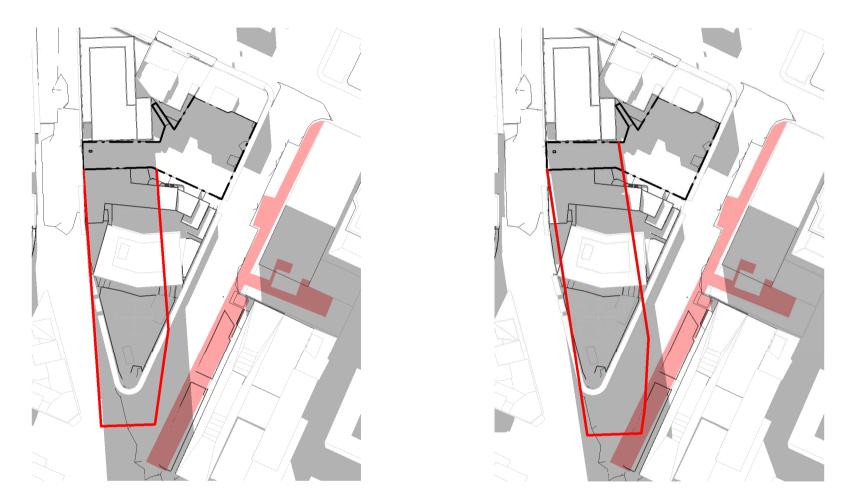
Rec	ent revision history
# 1	Status

Description Date ISSUE FOR DEVELOPMENT APPLICATION 01/03/19 ISSUE FOR AMENDED DA 29/08/19

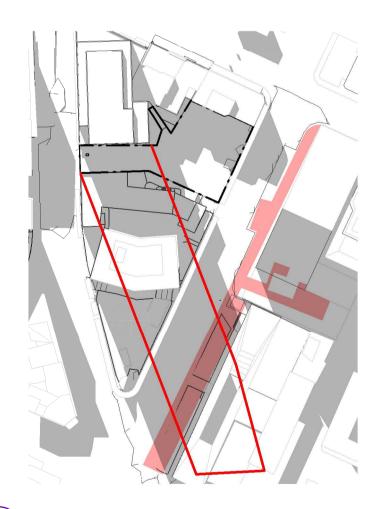




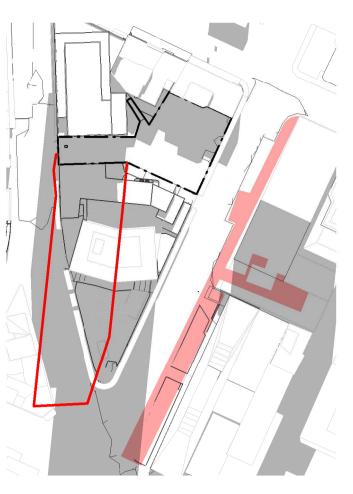
1 SHADOW DIAGRAM-21ST AUGUST-1200 PM 2 SHADOW DIAGRAM-21ST AUGUST-1215 PM 3 SHADOW DIAGRAM-21ST AUGUST-1230 PM 4 SHADOW DIAGRAM-21ST AUGUST-1245 PM



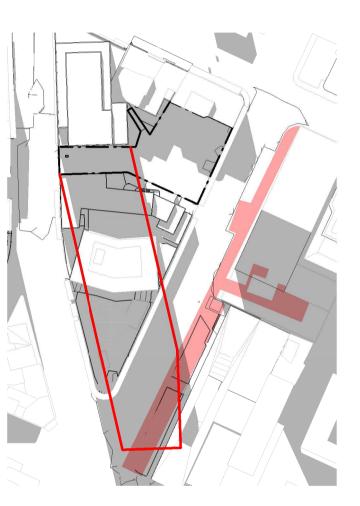
5 SHADOW DIAGRAM-21ST AUGUST-0100 PM 6 SHADOW DIAGRAM-21ST AUGUST-0115 PM 7 SHADOW DIAGRAM-21ST AUGUST-0130 PM 8 SHADOW DIAGRAM-21ST AUGUST-0145 PM

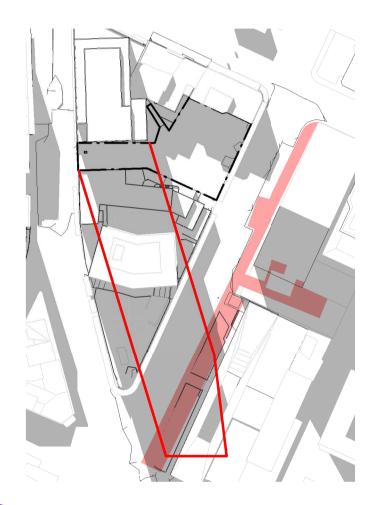


9 SHADOW DIAGRAM-21ST AUGUST-0200 PM









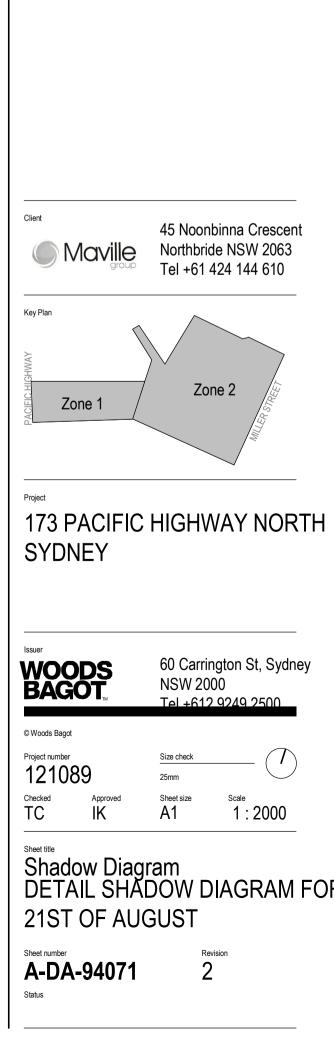
Recent revision history			
# 1	Status		

 Description
 Date

 ISSUE FOR DEVELOPMENT APPLICATION
 01/03/19

 ISSUE FOR AMENDED DA
 29/08/19

IERAL NOTES
HIS DRAWING TO BE PRINTED IN COLOUR
HIS DRAWING TO BE READ IN CONJUNCTION WITH ALL ARCHITECTURAL SCHEDULES A
PECIFICATIONS
IERAL LEGEND

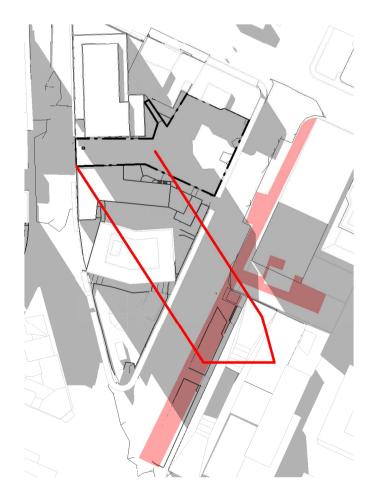




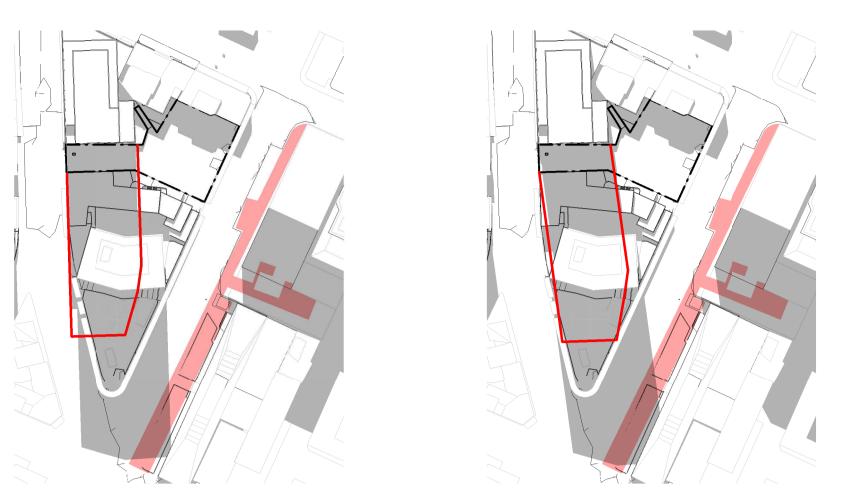
1 SHADOW DIAGRAM-21ST SEPTEMBER- 1200 PM SHADOW DIAGRAM-21ST SEPTEMBER- 1215 PM SHADOW DIAGRAM-21ST SEPTEMBER- 1230 PM SHADOW DIAGRAM-21ST SEPTEMBER- 1245 PM

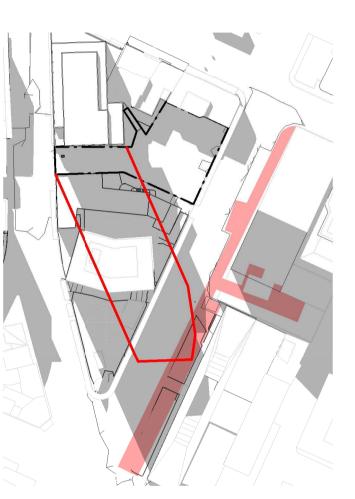


5 SHADOW DIAGRAM-21ST SEPTEMBER- 0100 PM SHADOW DIAGRAM-21ST SEPTEMBER- 0115 PM SHADOW DIAGRAM-21ST SEPTEMBER- 0130 PM SHADOW DIAGRAM-21ST SEPTEMBER- 0145 PM



9 SHADOW DIAGRAM-21ST SEPTEMBER- 0200 PM



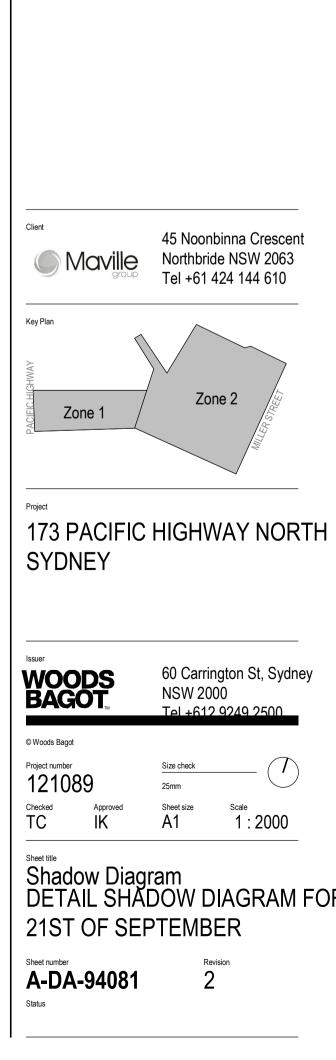


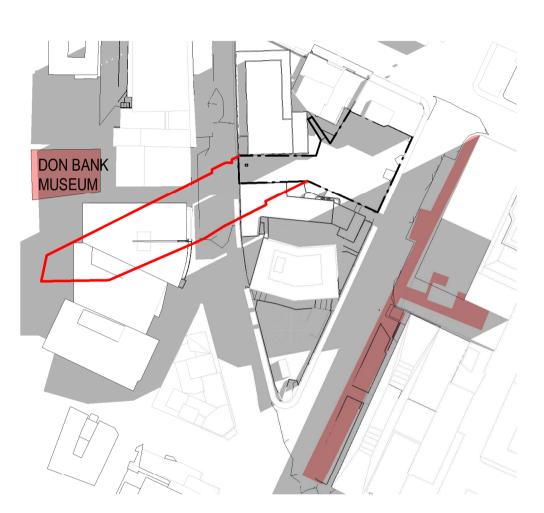


Rec	ent revision history
# 1	Status

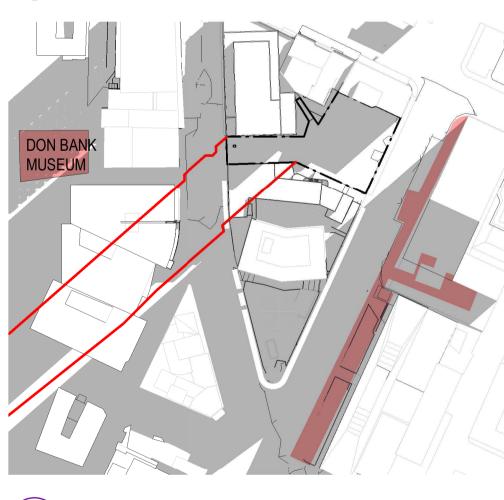
Description Date ISSUE FOR DEVELOPMENT APPLICATION 01/03/19 ISSUE FOR AMENDED DA 29/08/19

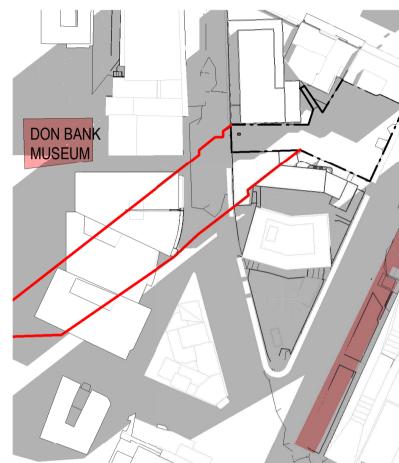
GENERAL NOTES • THIS DRAWING TO BE PRINTED IN COLOUR • THIS DRAWING TO BE READ IN CONJUNCTION WITH ALL ARCHITECTURAL SCHEDULES
GENERAL LEGEND



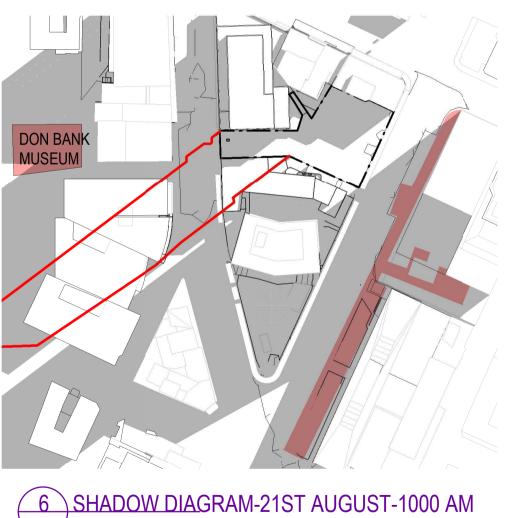


1 SHADOW DIAGRAM-21ST MARCH-1000 AM





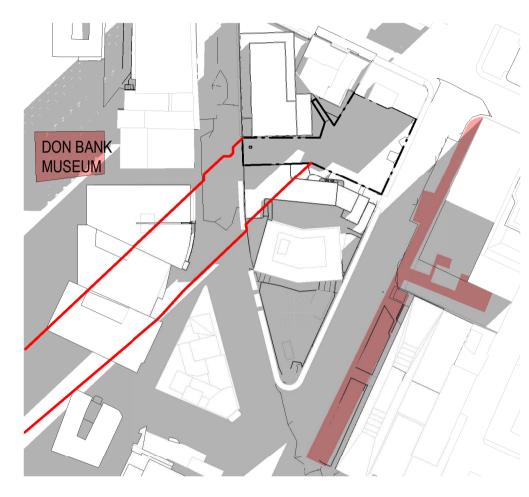




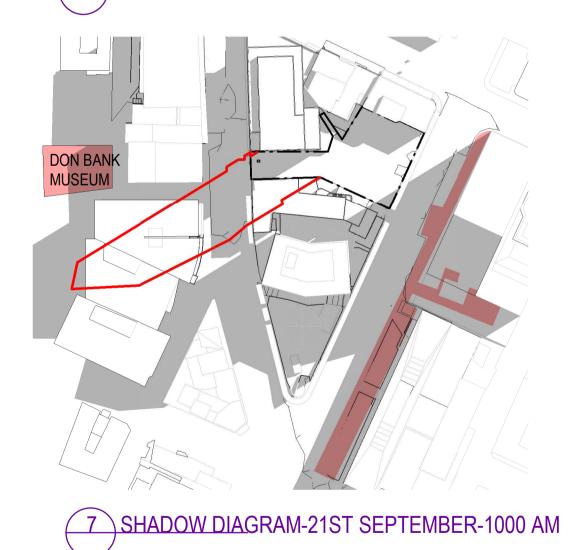
5 SHADOW DIAGRAM-21ST JULY-1000 AM

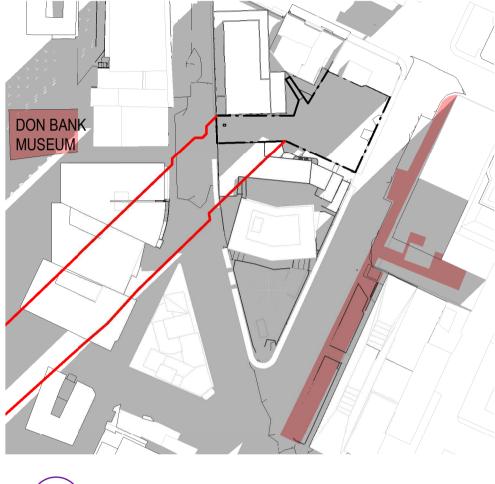
THE SHADOW CAST BY PROPOSED DEVELOPMENT WILL GROW TOWARDS THE SOUTH EAST SINCE 10 AM TILL 2PM, AND THEREFORE PROVING NO OVERSHADOW AT 10AM ENSURES NO OVERSHADOW IMPACT BETWEEN 10AM TO 2PM.






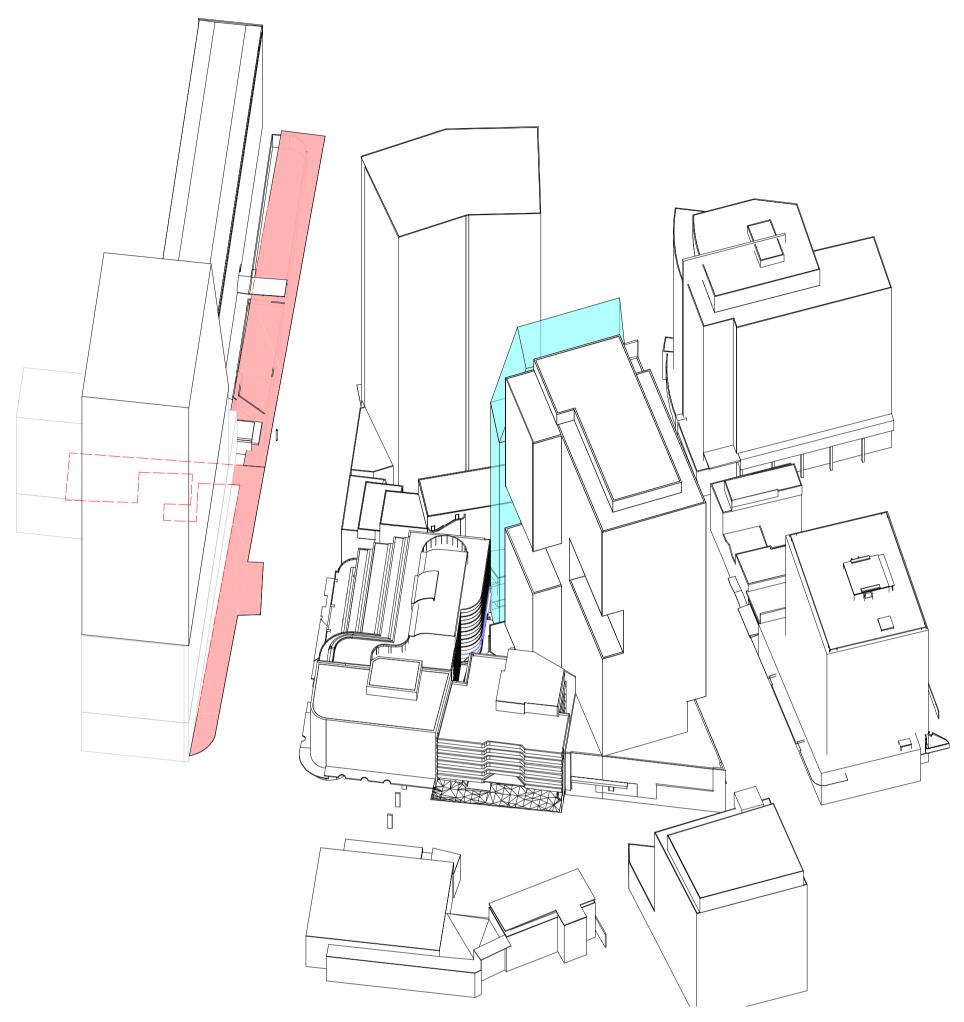
3 SHADOW DIAGRAM-21ST MAY-1000 AM



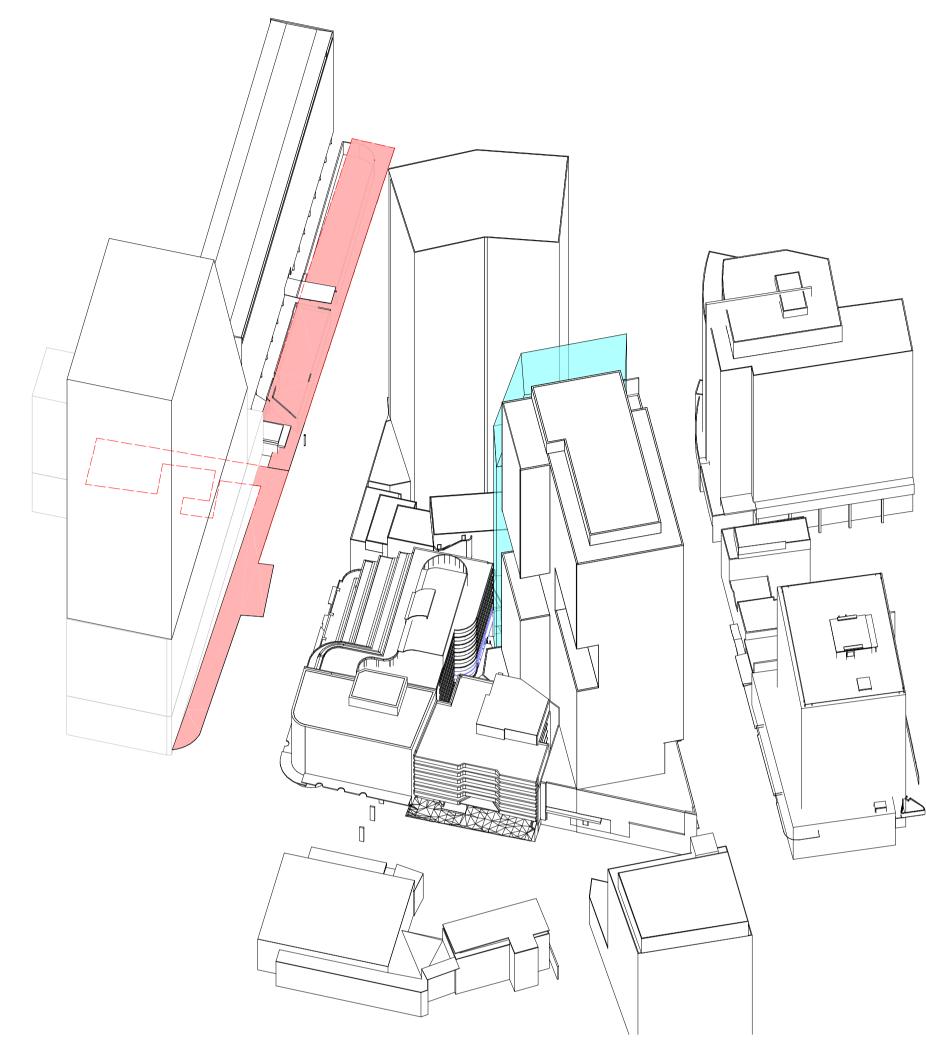


4 SHADOW DIAGRAM-21ST JUNE-1000 AM



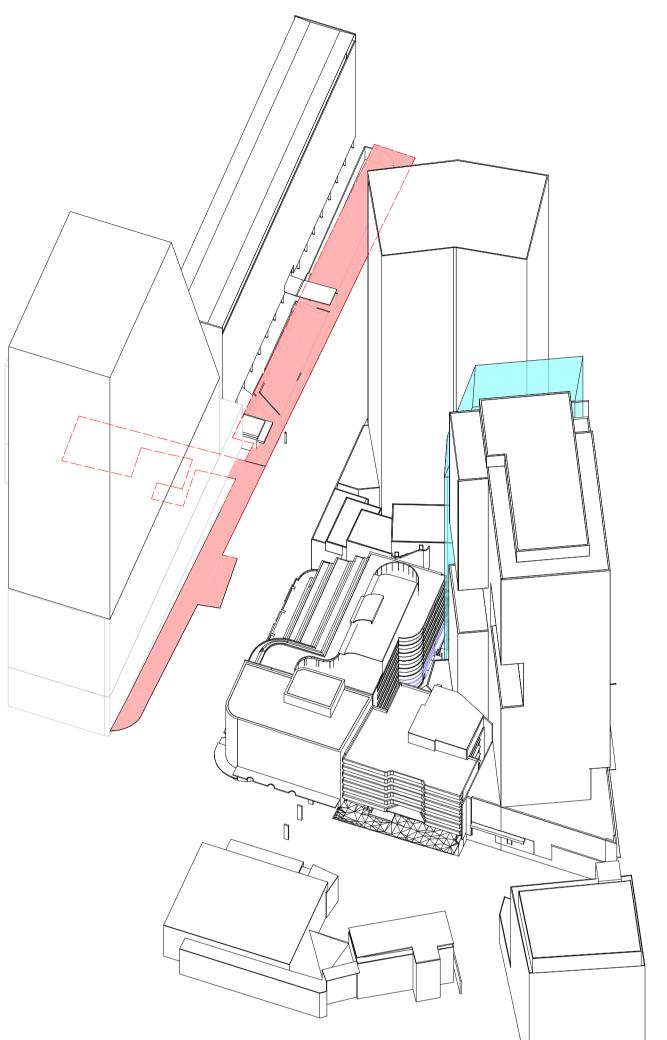


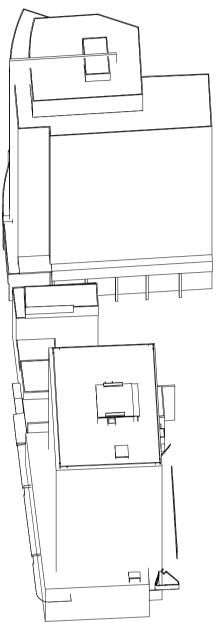




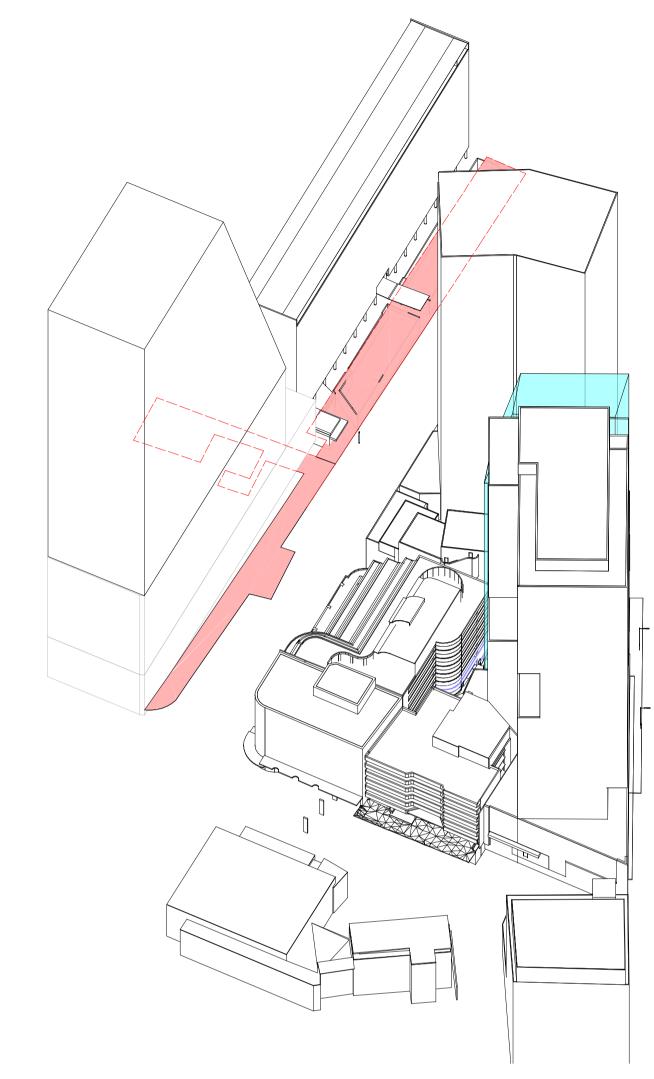


Recent revision history Description ISSUE FOR AMENDED DA # Status Date 29/08/19 GENERAL NOTES • THIS DRAWING TO BE PRINTED IN COLOUR • THIS DRAWING TO BE READ IN CONJUNCTION WITH ALL ARCHITECTURAL SCHEDULES A __SPECIFICATIONS GENERAL LEGEND EXISTING CONTEXT DA AMENDMENT MASSING SPECIAL AREAS SPECIAL AREAS (HIDDEN) THE DA AMENDMENT MASSING IS COLORED TRANSLUCENT IN SUN'S EYE DIAGRAM, THEREFORE ANY SPECIAL AREA (RED) BEHIND TRANSLUCENT COLOUR MEANS OVERSHADOW CAST BY PROPOSED TOWER. Client 45 Noonbinna Crescent Northbride NSW 2063 Tel +61 424 144 610 Key Plan Zone 2 Zone 1 Project 173 PACIFIC HIGHWAY NORTH SYDNEY Issuer 60 Carrington St, Sydney NSW 2000 Tel +612 9249 2500 WOODS BAGOT © Woods Bagot $-\bigcirc$ Project number 121089 Size check 25mm Checked Sheet size Scale 1:250 Approved Sheet title VIEW FROM SUN DIAGRAMS FO 21ST OF MARCH Sheet number A-DA-94310 1 Status



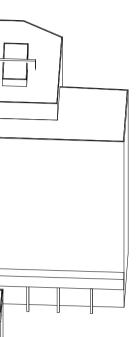


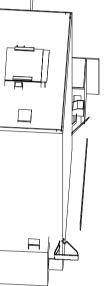


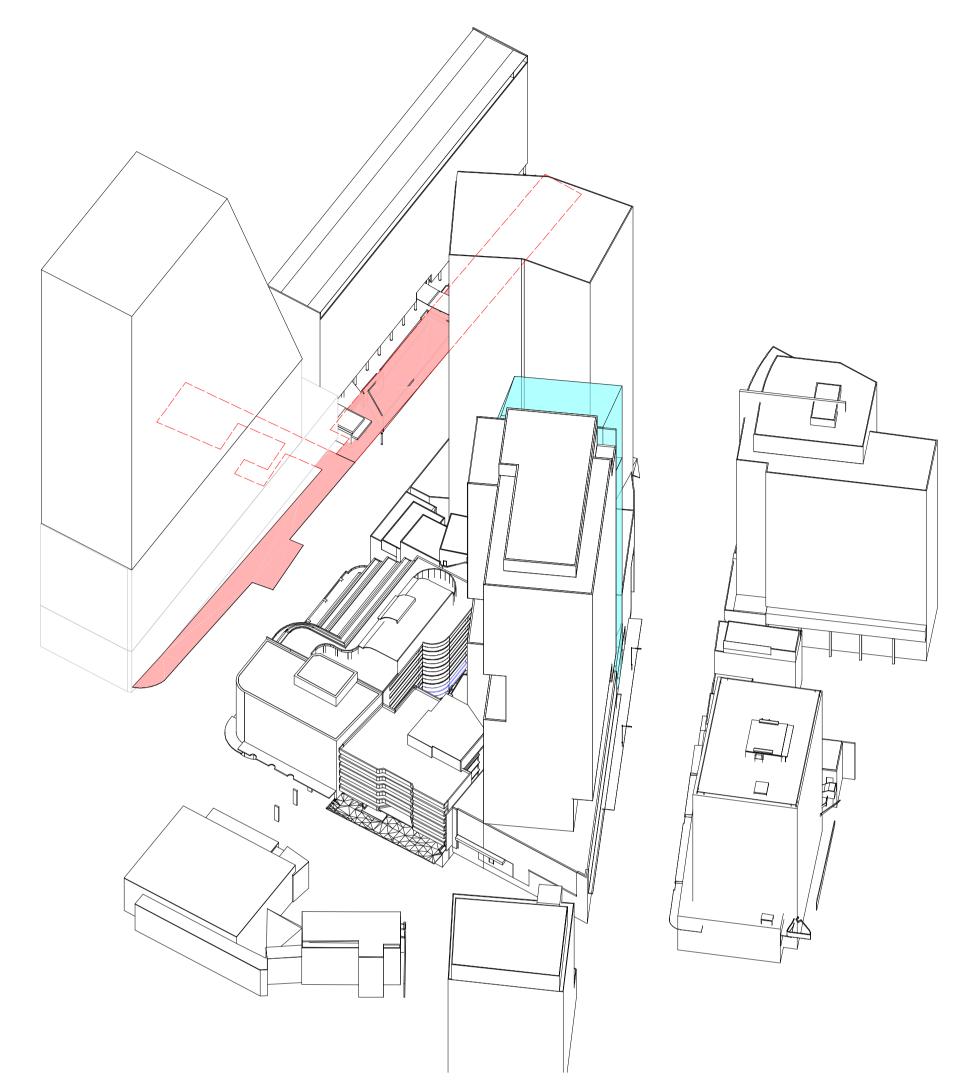




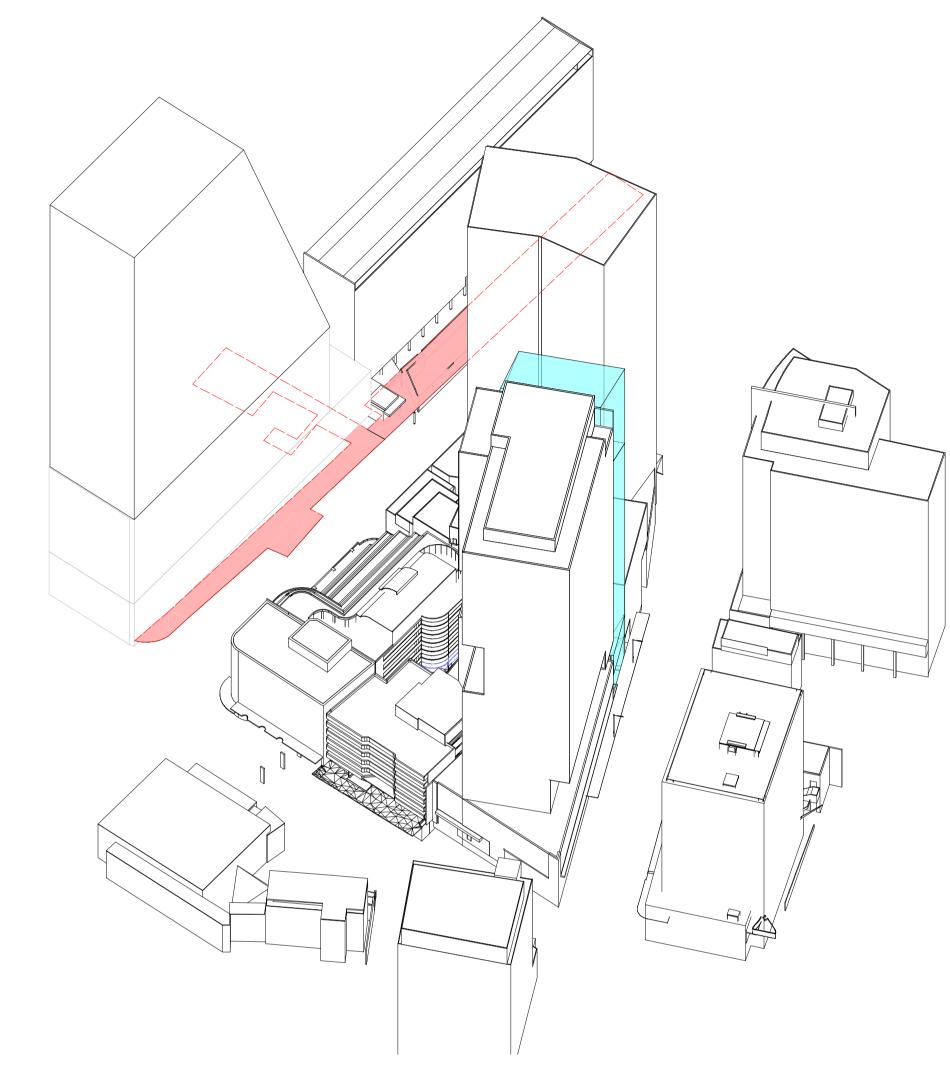
Recent revision history # Status Description ISSUE FOR AMENDED DA Date 29/08/19 GENERAL NOTES • THIS DRAWING TO BE PRINTED IN COLOUR • THIS DRAWING TO BE READ IN CONJUNCTION WITH ALL ARCHITECTURAL SCHEDULES A __SPECIFICATIONS GENERAL LEGEND EXISTING CONTEXT DA AMENDMENT MASSING SPECIAL AREAS SPECIAL AREAS (HIDDEN) THE DA AMENDMENT MASSING IS COLORED TRANSLUCENT IN SUN'S EYE DIAGRAM, THEREFORE ANY SPECIAL AREA (RED) BEHIND TRANSLUCENT COLOUR MEANS OVERSHADOW CAST BY PROPOSED TOWER. Client 45 Noonbinna Crescent Northbride NSW 2063 Tel +61 424 144 610 Key Plan Zone 2 Zone 1 Project 173 PACIFIC HIGHWAY NORTH SYDNEY Issuer 60 Carrington St, Sydney NSW 2000 Tel +612 9249 2500 WOODS BAGOT © Woods Bagot $-\bigcirc$ Project number 121089 Size check 25mm Checked Sheet size Scale 1:250 Approved Sheet title VIEW FROM SUN DIAGRAMS FO 21ST OF MARCH Sheet number A-DA-94320 Revision 1 Status





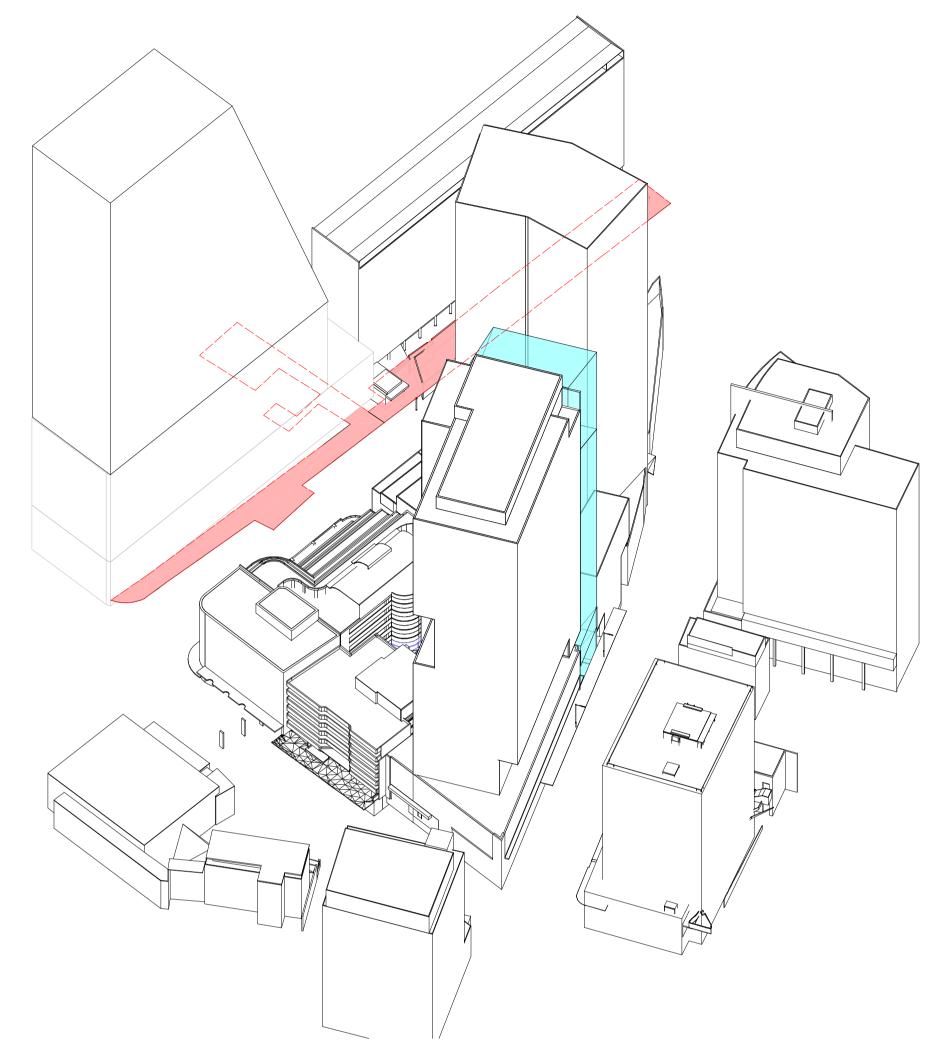




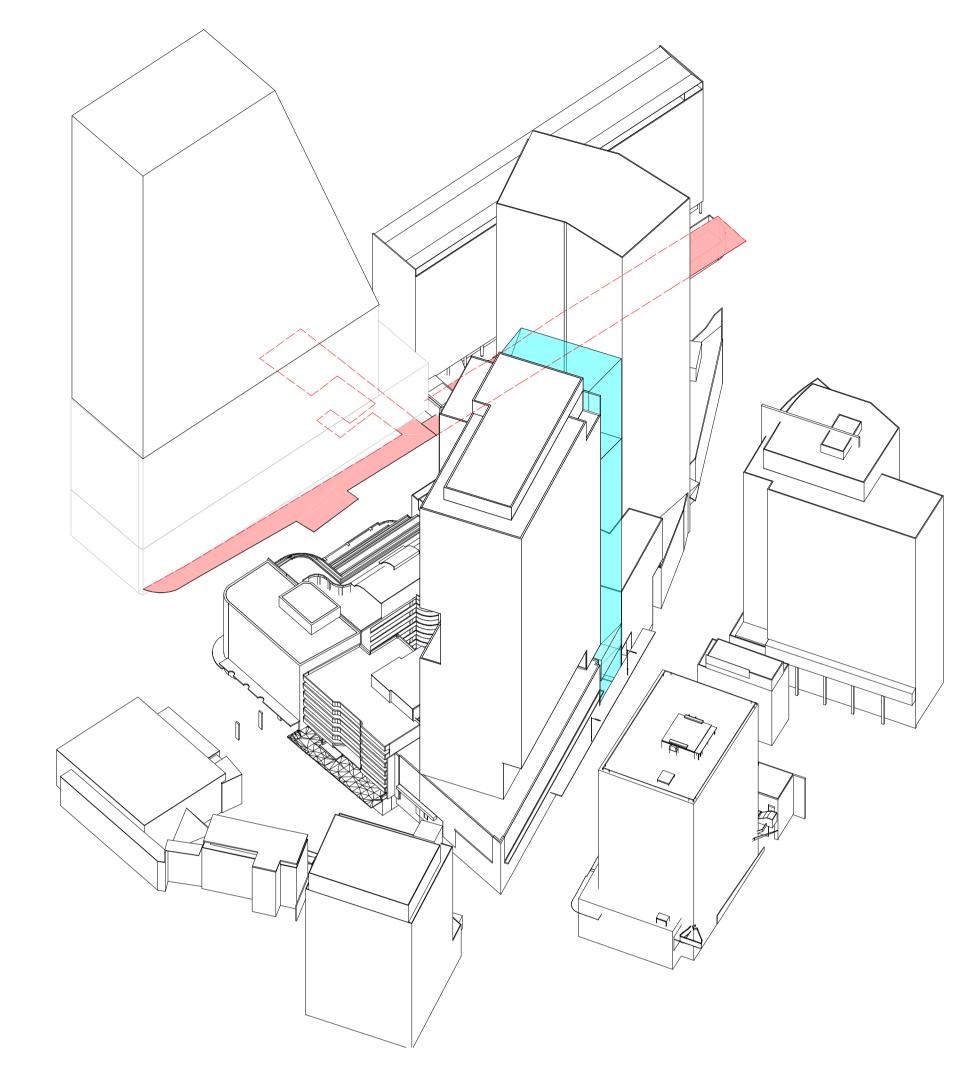




Recent revision history # Status 1	Description ISSUE FOR AMENDED DA	Date 29/08/19
GENERAL LEGEND	TING CONTEXT MENDMENT M DIAL AREAS DIAL AREAS (HII DA AMENDMEN DRED TRANSLU S EYE DIAGRA	ASSING DDEN) NT MASSING IS JCENT IN M, THEREFORE (RED) BEHIND JOUR MEANS ST BY
Client Client Key Plan XMHOH DEIDON Zone 1	Northbride	inna Crescent e NSW 2063 24 144 610
Project 173 PAC SYDNEY	60 Carring NSW 200	gton St, Sydney
Project number 121089 Checked Appr MK JF	A1 OM SUN DI MARCH	Scale 1:250





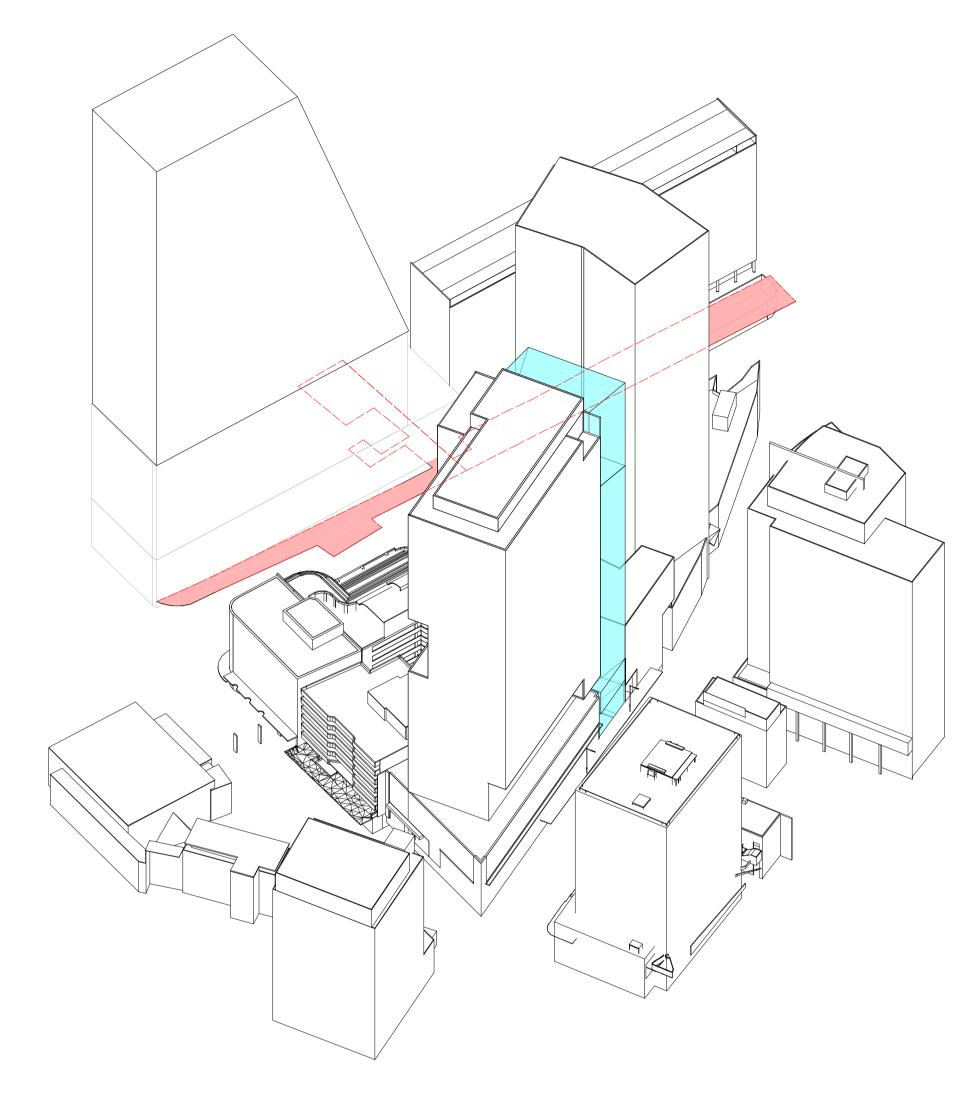




Recent revision history # Status Description ISSUE FOR AMENDED DA Date 29/08/19 GENERAL NOTES

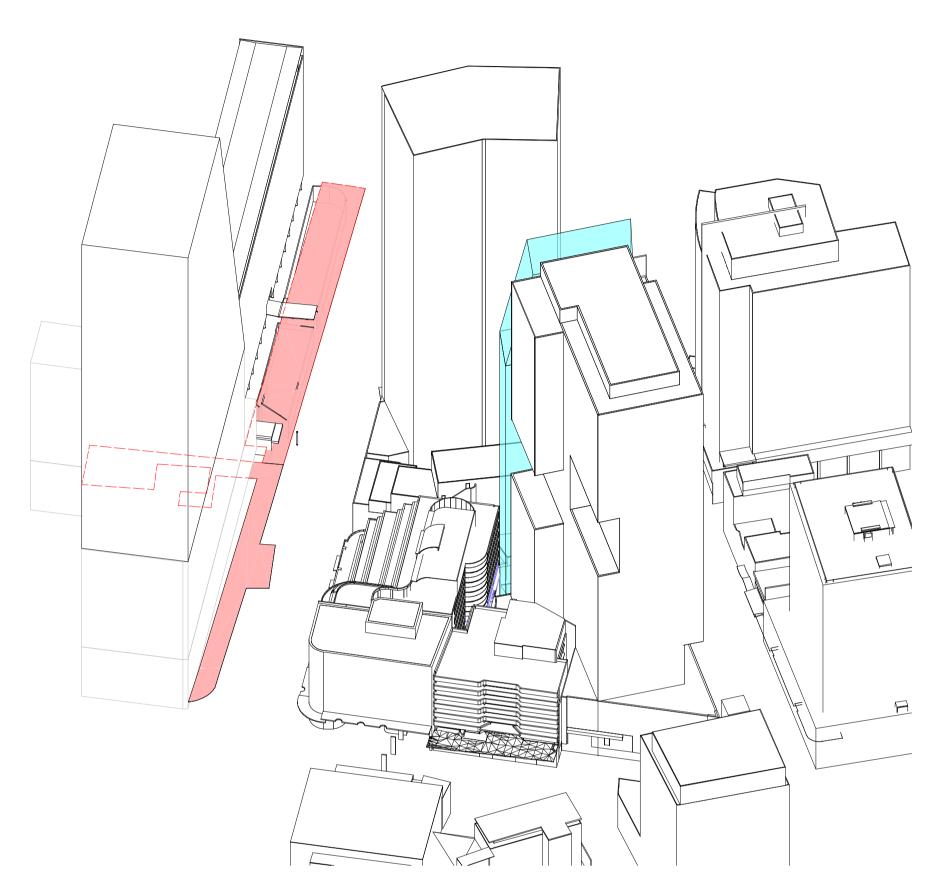
THIS DRAWING TO BE PRINTED IN COLOUR

THIS DRAWING TO BE READ IN CONJUNCTION WITH ALL ARCHITECTURAL SCHEDULES A
__SPECIFICATIONS_____ GENERAL LEGEND EXISTING CONTEXT DA AMENDMENT MASSING SPECIAL AREAS SPECIAL AREAS (HIDDEN) THE DA AMENDMENT MASSING IS COLORED TRANSLUCENT IN SUN'S EYE DIAGRAM, THEREFORE ANY SPECIAL AREA (RED) BEHIND TRANSLUCENT COLOUR MEANS OVERSHADOW CAST BY PROPOSED TOWER. Client 45 Noonbinna Crescent Northbride NSW 2063 Tel +61 424 144 610 Key Plan Zone 2 Zone 1 Project 173 PACIFIC HIGHWAY NORTH SYDNEY Issuer 60 Carrington St, Sydney NSW 2000 Tel +612 9249 2500 WOODS BAGOT © Woods Bagot $-\bigcirc$ Project number 121089 Size check 25mm Checked Approved Sheet size Scale 1:250 Sheet title VIEW FROM SUN DIAGRAMS FO 21ST OF MARCH Sheet number A-DA-94340 Revision 1 Status

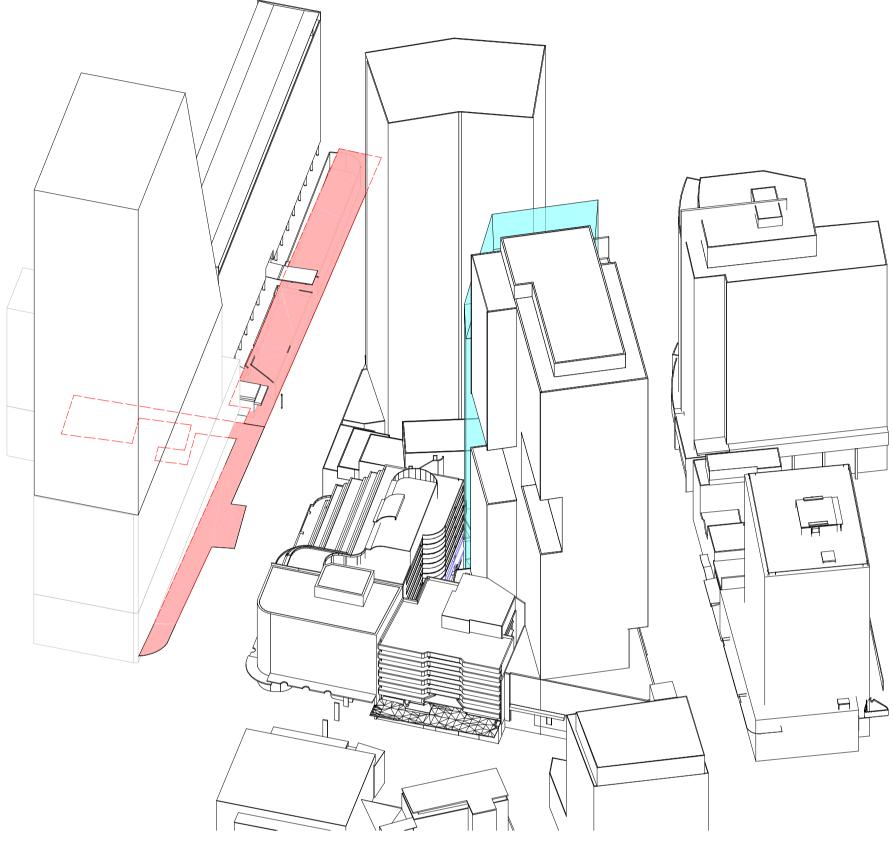




Recent revision history # Status Description ISSUE FOR AMENDED DA Date 29/08/19 GENERAL NOTES
THIS DRAWING TO BE PRINTED IN COLOUR
THIS DRAWING TO BE READ IN CONJUNCTION WITH ALL ARCHITECTURAL SCHEDULES A
SPECIFICATIONS GENERAL LEGEND EXISTING CONTEXT DA AMENDMENT MASSING SPECIAL AREAS SPECIAL AREAS (HIDDEN) THE DA AMENDMENT MASSING IS COLORED TRANSLUCENT IN SUN'S EYE DIAGRAM, THEREFORE ANY SPECIAL AREA (RED) BEHIND TRANSLUCENT COLOUR MEANS OVERSHADOW CAST BY PROPOSED TOWER. Client 45 Noonbinna Crescent Northbride NSW 2063 Tel +61 424 144 610 Key Plan Zone 2 Zone 1 Project 173 PACIFIC HIGHWAY NORTH SYDNEY Issuer 60 Carrington St, Sydney NSW 2000 Tel +612 9249 2500 WOODS BAGOT © Woods Bagot $-\bigcirc$ Project number 121089 Size check 25mm Checked Sheet size Scale A1 1:250 Approved Sheet title VIEW FROM SUN DIAGRAMS FO 21ST OF MARCH Sheet number A-DA-94350 Revision 1 Status

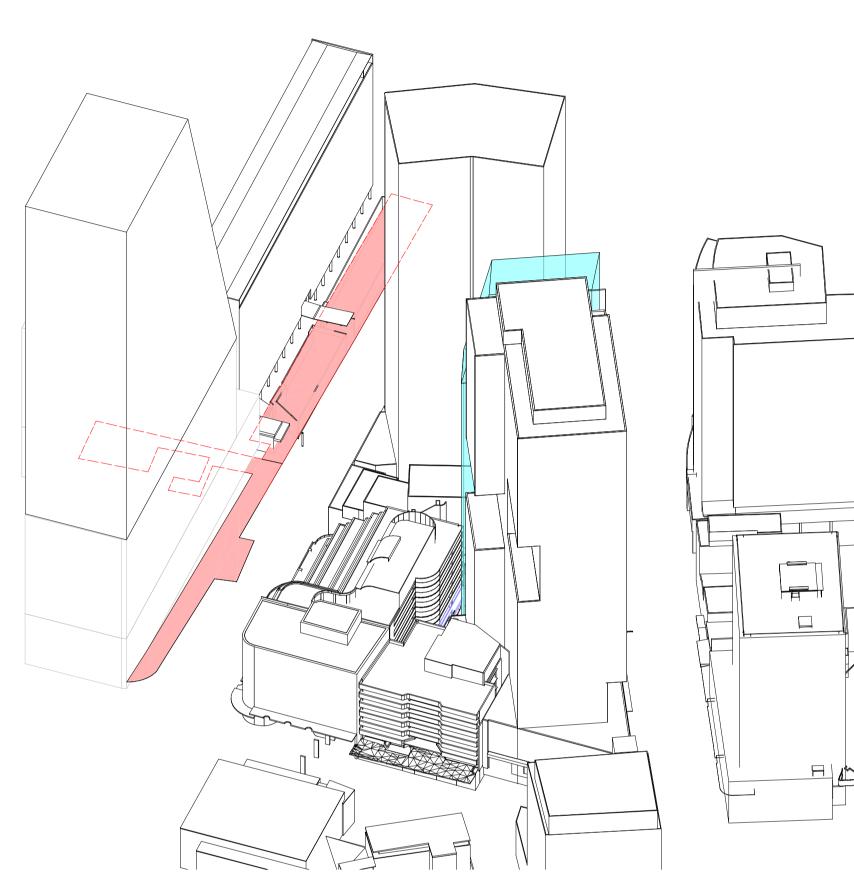


1 VIEW FROM SUN_21 Apr 12.00

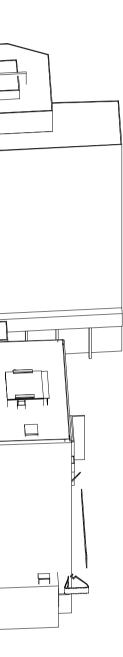


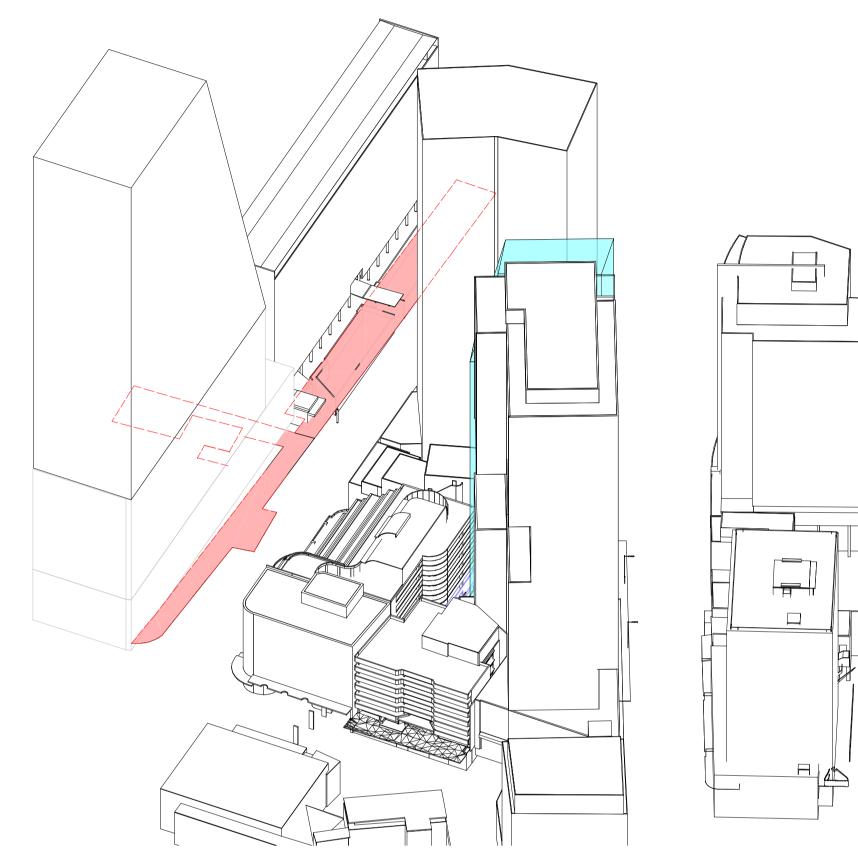


	Recent revision history # Status 1	Description ISSUE FOR AMENDED DA	Date 29/08/19
	SPECIFICATIONS GENERAL LEGEND DA A DA A SPEC SPEC THE COL SUN ANY TRAN OVE	TING CONTEX MENDMENT N CIAL AREAS CIAL AREAS (H DA AMENDME ORED TRANSL 'S EYE DIAGRA SPECIAL AREA	/ASSING IIDDEN) ENT MASSING IS LUCENT IN AM, THEREFORE A (RED) BEHIND DLOUR MEANS .ST BY
	Client Client Key Plan Zone 1 Project 173 PAC SYDNEY	Ville Northbrid Tel +61	binna Crescent de NSW 2063 424 144 610
	Issuer WOODS Bagot © Woods Bagot Project number 121089 Checked App MK JE Sheet title	size check Size check 25mm Sheet size A1 Sheet size A1 Sheet size A1 Sheet size A1	2 9249 2500 Scale 1 : 250 VIAGRAMS FC
	Status		



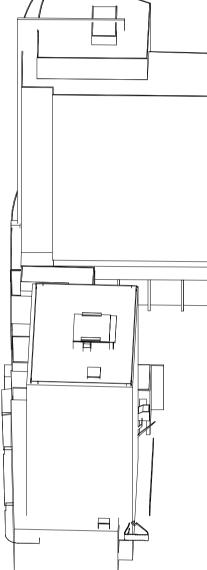


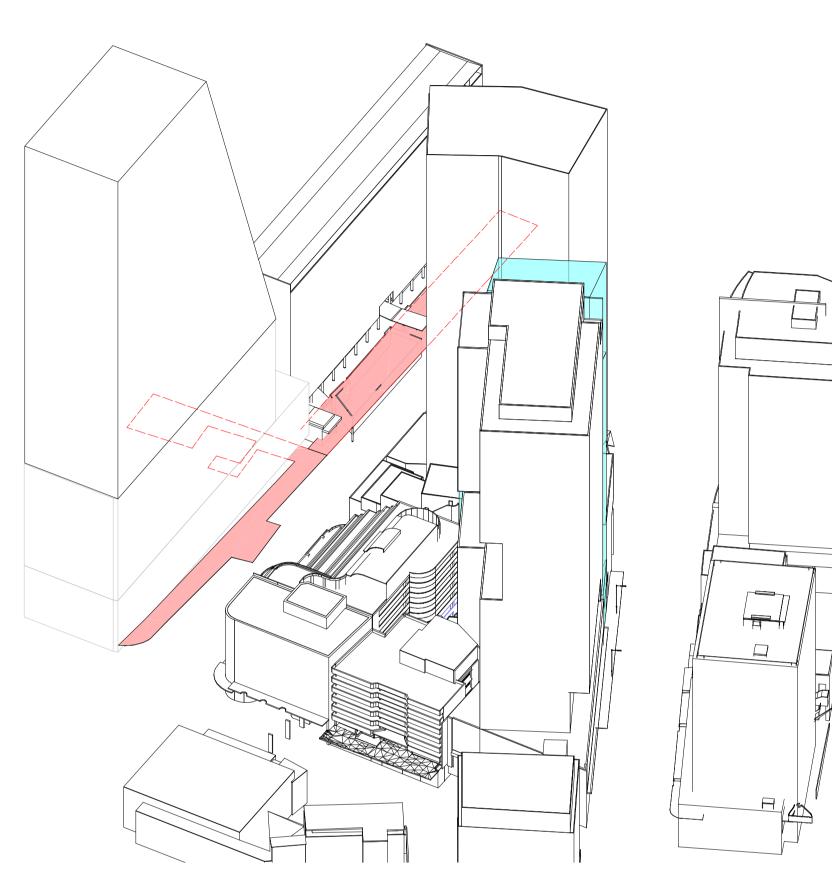


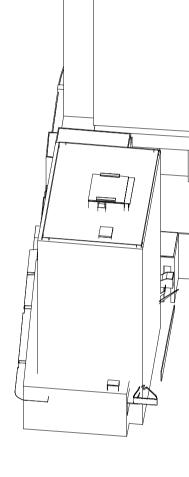




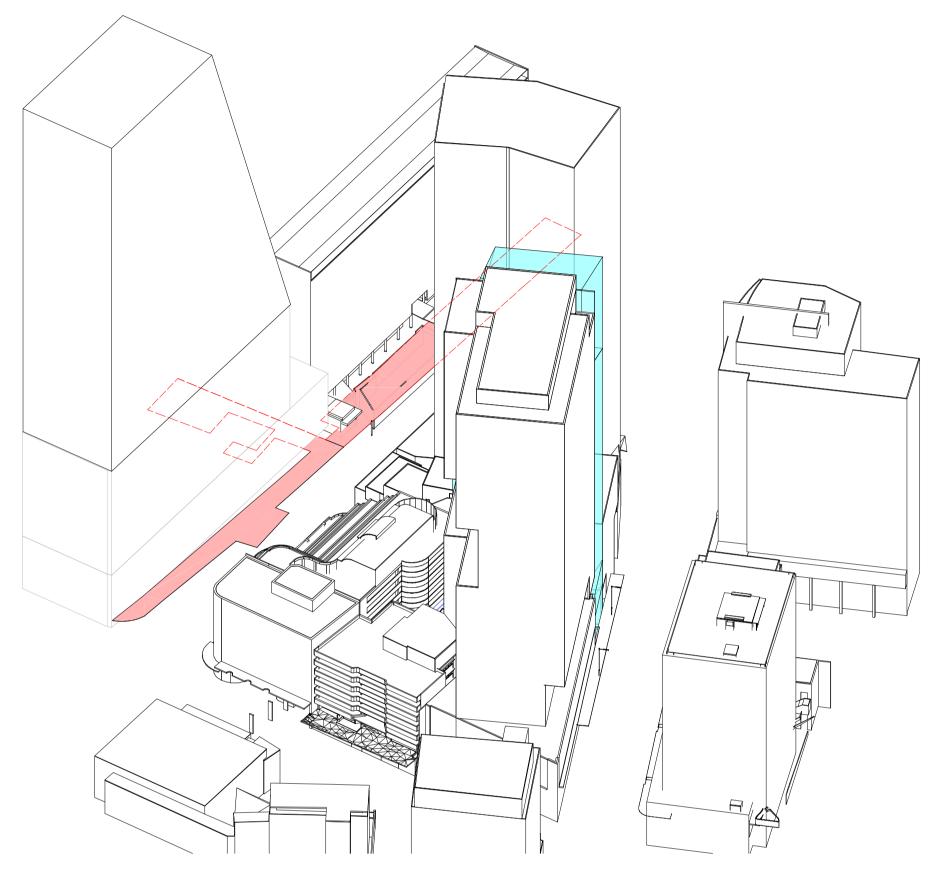
Recent revision history # Status Description Date 1 ISSUE FOR AMENDED DA 29/08/19
GENERAL NOTES • THIS DRAWING TO BE PRINTED IN COLOUR • THIS DRAWING TO BE READ IN CONJUNCTION WITH ALL ARCHITECTURAL SCHEDULES A SPECIFICATIONS GENERAL LEGEND EXISTING CONTEXT DA AMENDMENT MASSING SPECIAL AREAS SPECIAL AREAS SPECIAL AREAS (HIDDEN) THE DA AMENDMENT MASSING IS COLORED TRANSLUCENT IN SUN'S EYE DIAGRAM, THEREFORE ANY SPECIAL AREA (RED) BEHIND TRANSLUCENT COLOUR MEANS OVERSHADOW CAST BY PROPOSED TOWER.
<text><text><image/><text><image/><image/></text></text></text>
Issuer 60 Carrington St, Sydney, NSW 2000 Tel +612 9249 2500 Vodds Bager Moder Bager Mg Approved Size check John Checked Approved Sheet size State MK JF A1 State State size Scale Tel : 2500 Tel : 2500 State Tel : 2500 State Tel : 2500 Tel : 25





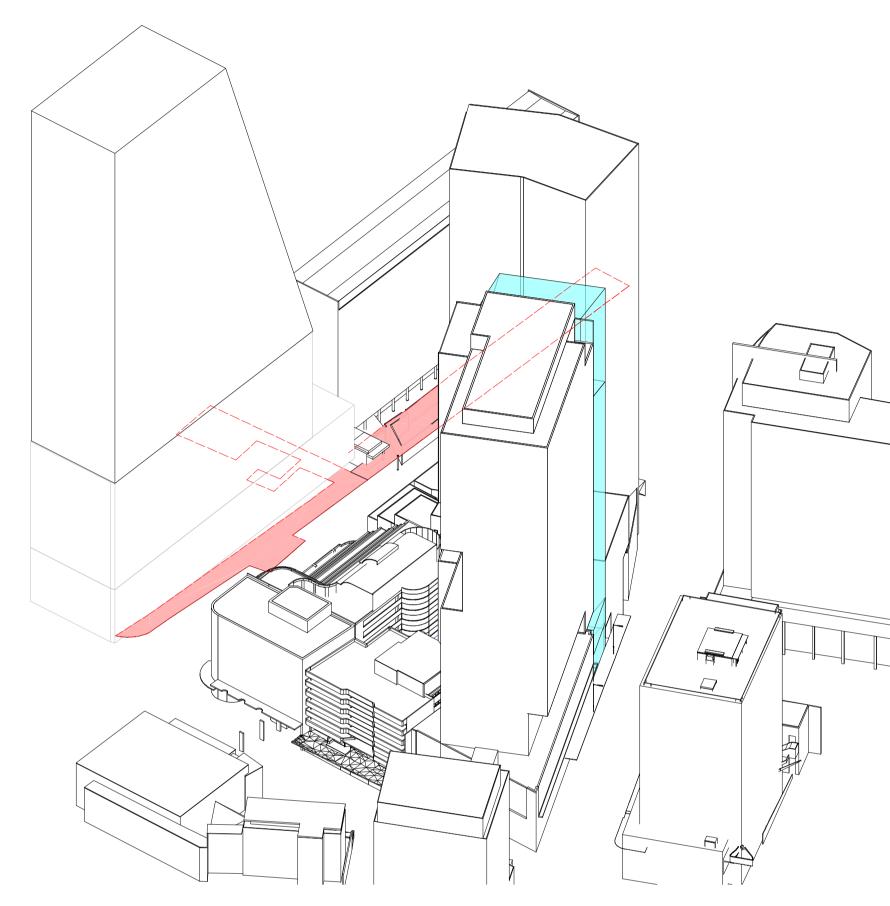




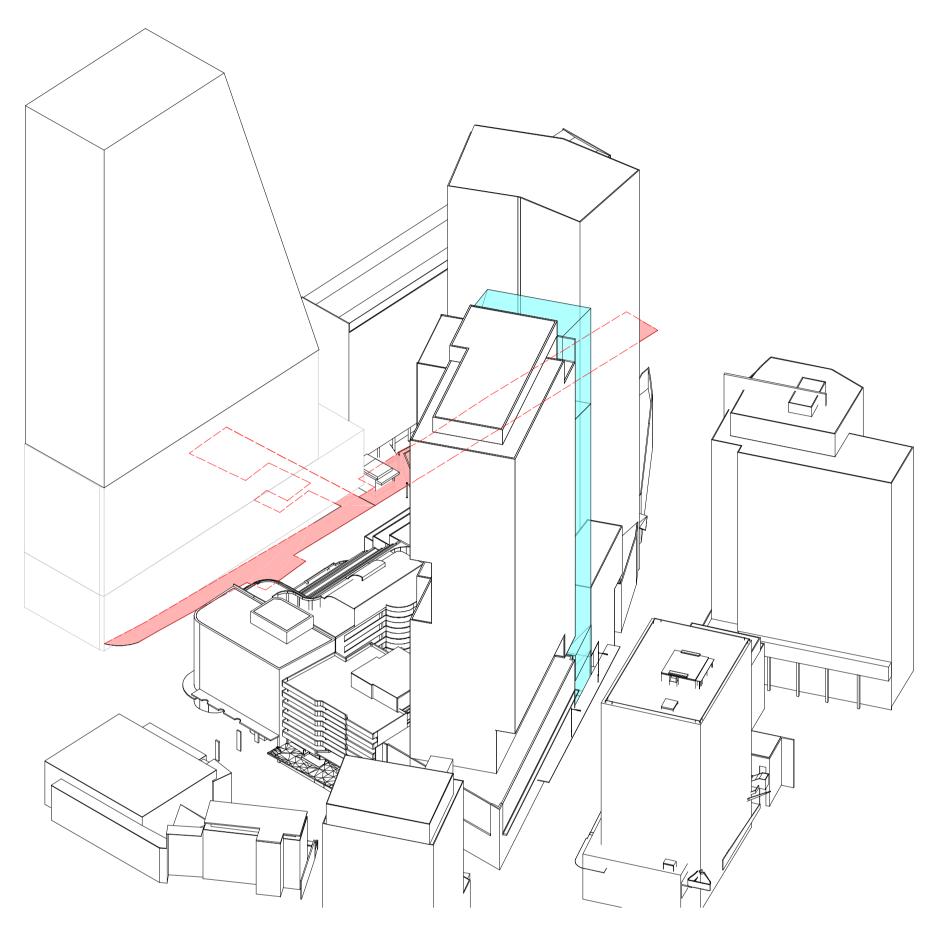




Recent revisio # Status 1	Desc	cription E FOR AMENDED DA	Date 29/08/19
	VING TO BE PRINTE		ALL ARCHITECTURAL SC
GENERAL LI	EXISTING DA AME SPECIAL	G CONTEX NDMENT I _ AREAS _ AREAS (H	MASSING
	THE DA COLORE SUN'S E ANY SPE TRANSL OVERSH	AMENDMI ED TRANSI YE DIAGR ECIAL ARE	ENT MASSIN LUCENT IN AM, THERE A (RED) BEH DLOUR MEA AST BY
Client	Maville	Northbri	nbinna Crescer de NSW 2063 424 144 610
Key Plan	Maville grou	Northbri Tel +61	de NSW 2063
Key Plan	Zone 1	Northbri Tel +61	de NSW 2063 424 144 610
Key Plan	Zone 1 PACIFI NEY	Northbri Tel +61	de NSW 2063 424 144 610
Key Plan Key Plan Project 173 SYD	Zone 1 PACIFI NEY	Northbri Tel +61	de NSW 2063 424 144 610 one 2 VAY NOF
Key Plan Key Plan Project 173 SYD Issuer WOOds Bag Project numbe 1210 Checked MK Sheet title	Zone 1 PACIFI NEY	Northbri Tel +61	de NSW 2063 424 144 610

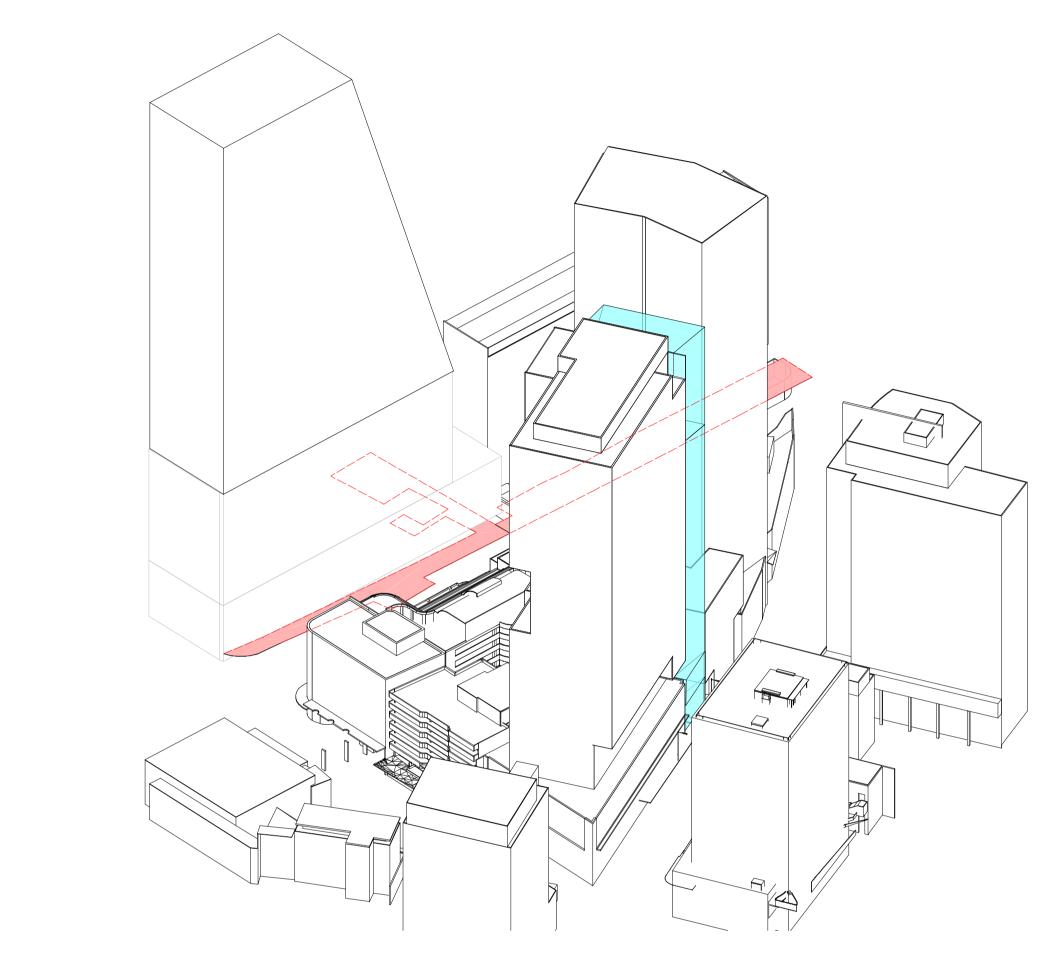


```
1 VIEW FROM SUN_21 Apr 13.30
```



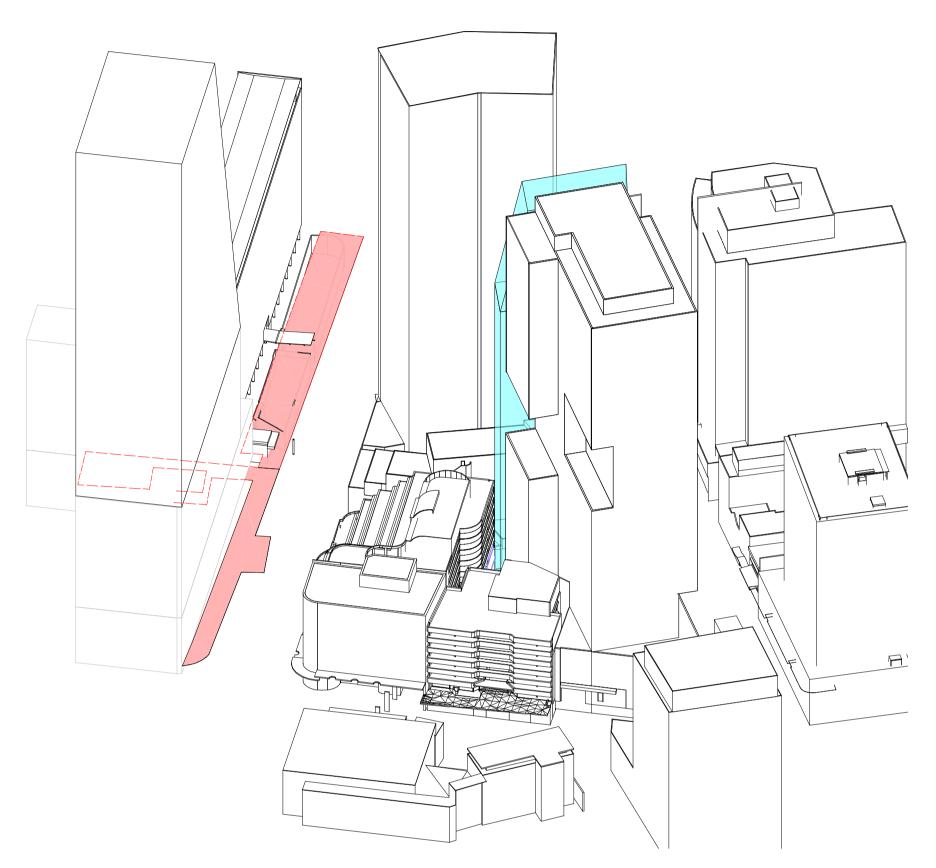


1	Description ISSUE FOR AMENDED DA	Date 29/08/19
GENERAL NOTES • THIS DRAWING TO BE • THIS DRAWING TO BE SPECIFICATIONS GENERAL LEGEND		H ALL ARCHITECTURAL SCHED
EXIS [®] DA A SPEC SPEC THE COLO SUN [®] ANY TRAN OVER	ORED TRANS 'S EYE DIAGF SPECIAL ARE	MASSING HIDDEN) ENT MASSING SLUCENT IN RAM, THEREFO EA (RED) BEHI OLOUR MEAN AST BY
Client	/ille Northb	nbinna Crescent ride NSW 2063 I 424 144 610
Key Plan	Ville Northbu Tel +6'	ride NSW 2063
May	Ville Northbu Tel +6'	ride NSW 2063 424 144 610
Key Plan Zone 1	Ville Northbu Tel +6 z	ride NSW 2063 424 144 610
Key Plan Zone 1	Ville Northbu Tel +6'	ride NSW 2063 424 144 610
Key Plan Key Plan Zone 1 Project 173 PAC SYDNEY ISSUER WOODS Bagot Project number 121089 Checked App	Northbu Tel +6'	ride NSW 2063 424 144 610
Key Plan Key Plan Zone 1 Project 173 PAC SYDNEY Issuer WOODS Bagot Project number 121089 Checked App MK JF Sheet title	Northbu Tel +6'	ride NSW 2063 424 144 610

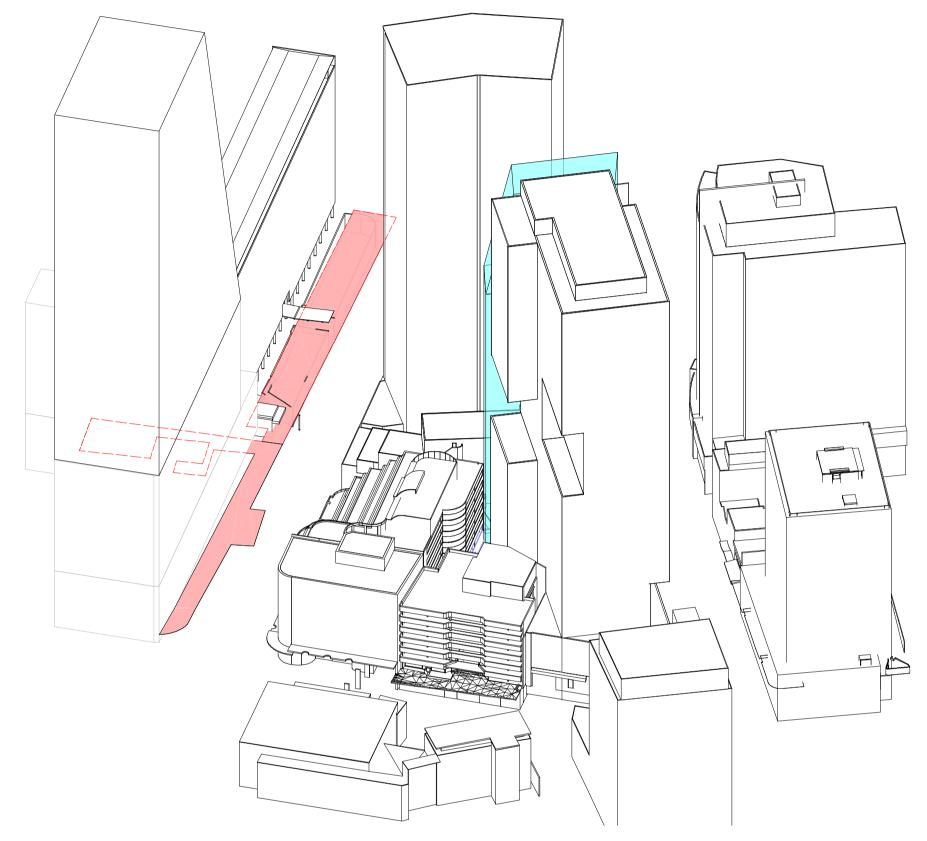


```
1 VIEW FROM SUN_21 Apr 14.00
```

Recent revision history # Status 1	Description ISSUE FOR AMENDED DA	Date 29/08/19
SPECIFICATIONS	READ IN CONJUNCTION WITH #	
	TING CONTEX MENDMENT N	
	CIAL AREAS CIAL AREAS (H	IDDEN)
THE I COLO SUN' ANY S TRAN	DA AMENDME DRED TRANSL S EYE DIAGRA SPECIAL AREA ISLUCENT CC RSHADOW CA	ENT MASSING LUCENT IN AM, THEREFO A (RED) BEHIN DLOUR MEANS
	POSED TOWE	
Client	45 Noon	hinna Croscont
Client	Northbrid	binna Crescent de NSW 2063 424 144 610
Key Plan	Northbrid	de NSW 2063
Mav	Ville Northbrid	de NSW 2063
Key Plan VMHOHOLOU Zone 1 Project	Northbrid Tel +61	de NSW 2063 424 144 610
Key Plan VMHOHOLOU Zone 1 Project	Ville Tel +61	de NSW 2063 424 144 610
Key Plan Zone 1 Project 173 PAC	IFIC HIGHV	de NSW 2063 424 144 610 ne 2 VAY NORT
Key Plan Key Plan Zone 1 Project 173 PAC SYDNEY Issuer VOODS Bagot Project number	IFIC HIGHV	de NSW 2063 424 144 610 ne 2 VAY NORT
Key Plan Zone 1 Project 173 PAC SYDNEY Issuer VOODS Bagot Project number 121089 Checked Appr MK JF	Northbrid Tel +61	de NSW 2063 424 144 610 ne 2 VAY NORT
Key Plan Key Plan Zone 1 Project 173 PAC SYDNEY SydDNEY Concept Con	Northbrid Tel +61	de NSW 2063 424 144 610

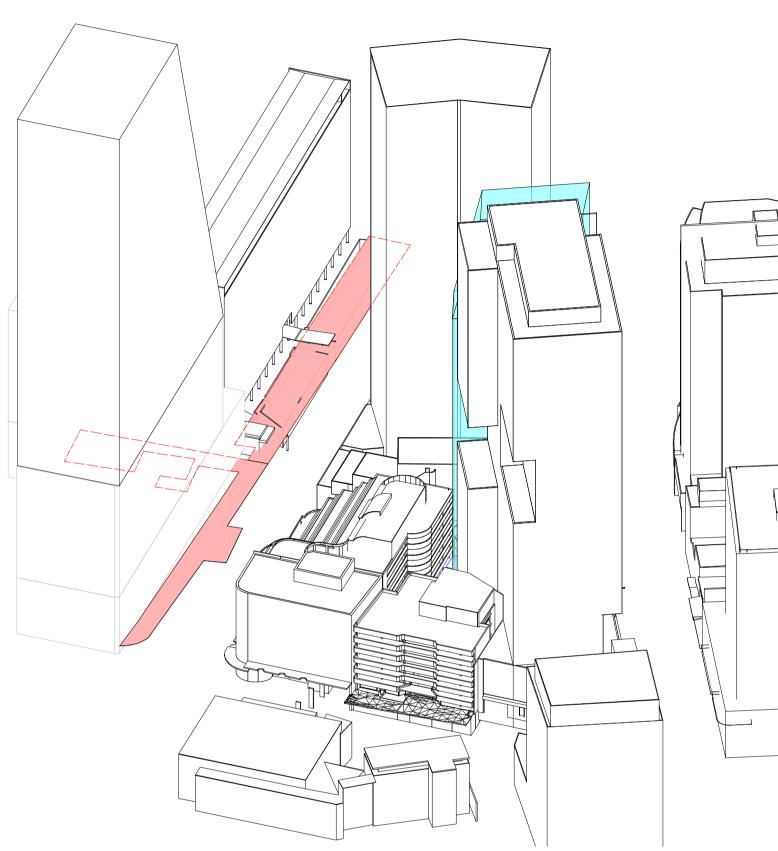


1 VIEW FROM SUN_21 May 12.00

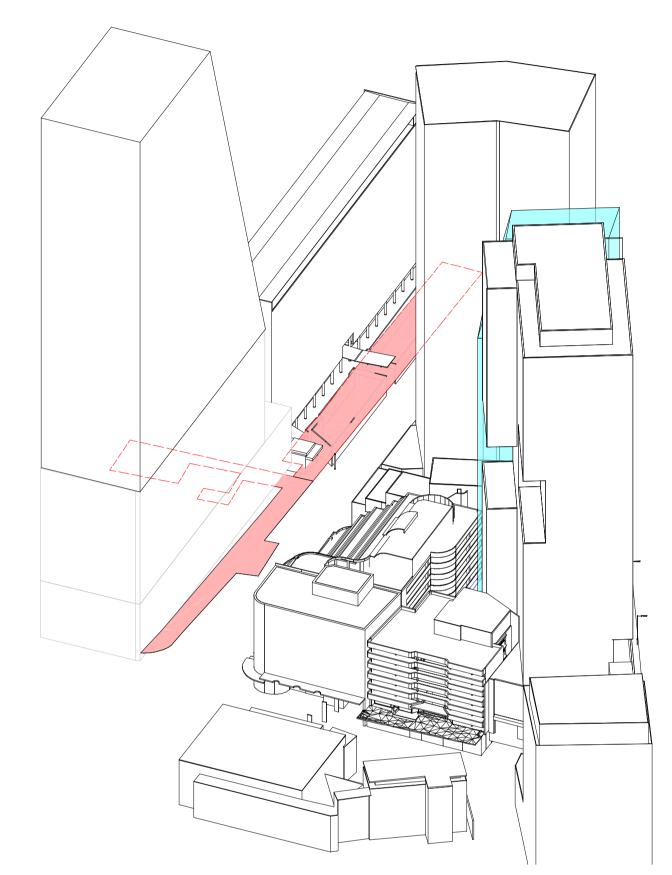


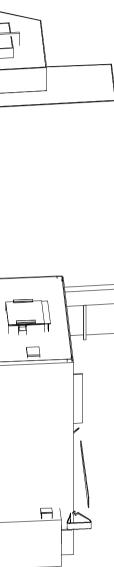


GENERAL NOTES • THIS DRAWING TO BE PRINTED IN COLOUR • THIS DRAWING TO BE READ IN CONJUNCTION WITH ALL ARCHITECTURAL SCH
THE DA AMENDMENT MASSIN COLORED TRANSLUCENT IN SUN'S EYE DIAGRAM, THEREF ANY SPECIAL AREA (RED) BEH TRANSLUCENT COLOUR MEAI OVERSHADOW CAST BY PROPOSED TOWER.



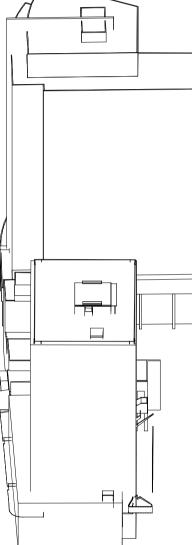
1 VIEW FROM SUN_21 May 12.30

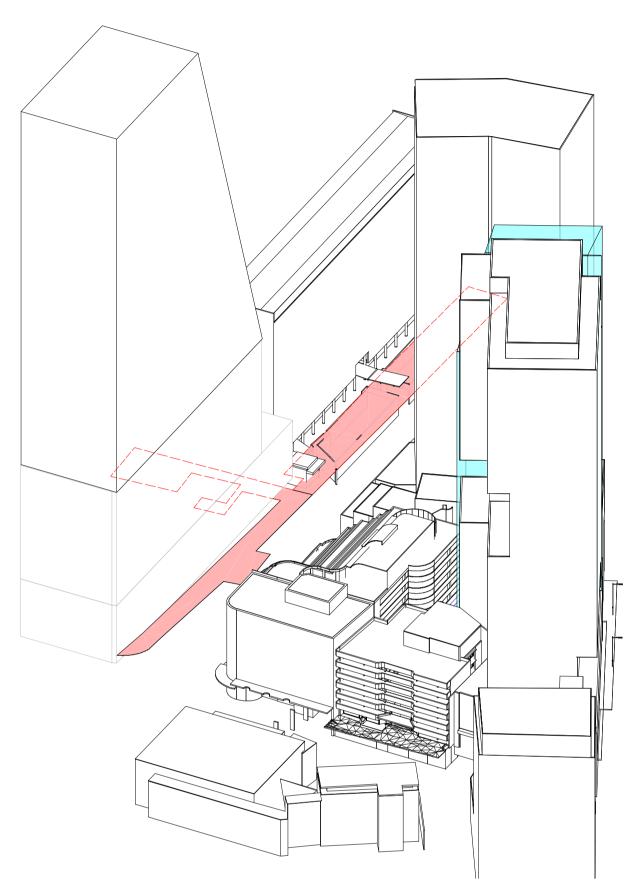




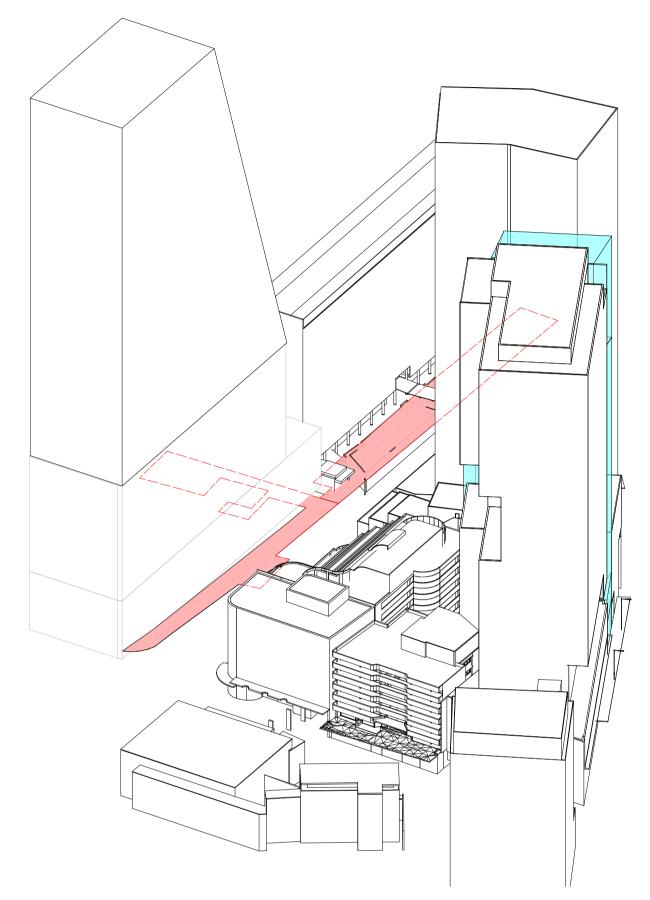


Recent revision history # Status Description Date 1 ISSUE FOR AMENDED DA 29/08/19
GENERAL NOTES • THIS DRAWING TO BE PRINTED IN COLOUR • THIS DRAWING TO BE READ IN CONJUNCTION WITH ALL ARCHITECTURAL SCHEDULES A SPECIFICATIONS GENERAL LEGEND GENERAL LEGEND DA AMENDMENT MASSING DA AMENDMENT MASSING SPECIAL AREAS SPECIAL AREAS SPECIAL AREAS (HIDDEN) THE DA AMENDMENT MASSING IS COLORED TRANSLUCENT IN SUN'S EYE DIAGRAM, THEREFORE ANY SPECIAL AREA (RED) BEHIND TRANSLUCENT COLOUR MEANS
OVERSHADOW CAST BY PROPOSED TOWER.
Client Morthbride NSW 2063 Tel +61 424 144 610 Key Plan Tome 1 Vorter Zone 2 Vorter T73 PACIFIC HIGHWAY NORTH SYDNEY
Issuer BACEOT Woods Bagot Project number 121089 Based Bas
Checked Approved Sheet size Scale MK JF A1 1 : 250 Sheet title VIEW FROM SUN DIAGRAMS FOR 21ST OF MAY Sheet number Revision A-DA-94520 1 Status Status







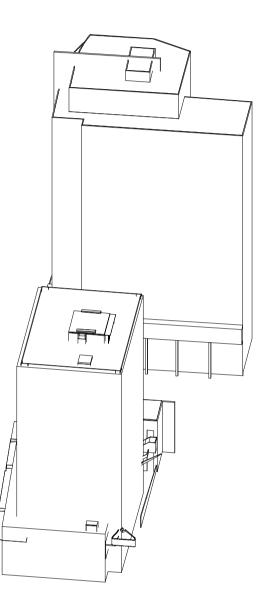


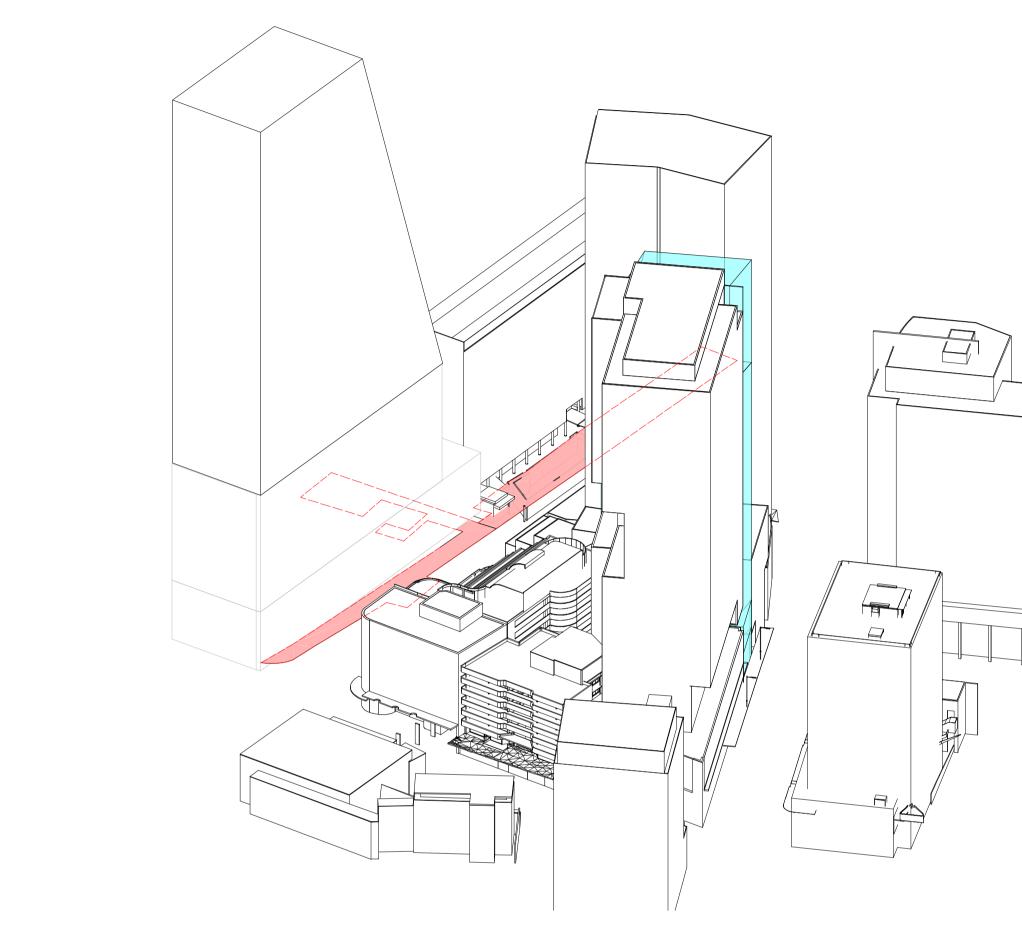


┝╒╤╸╢

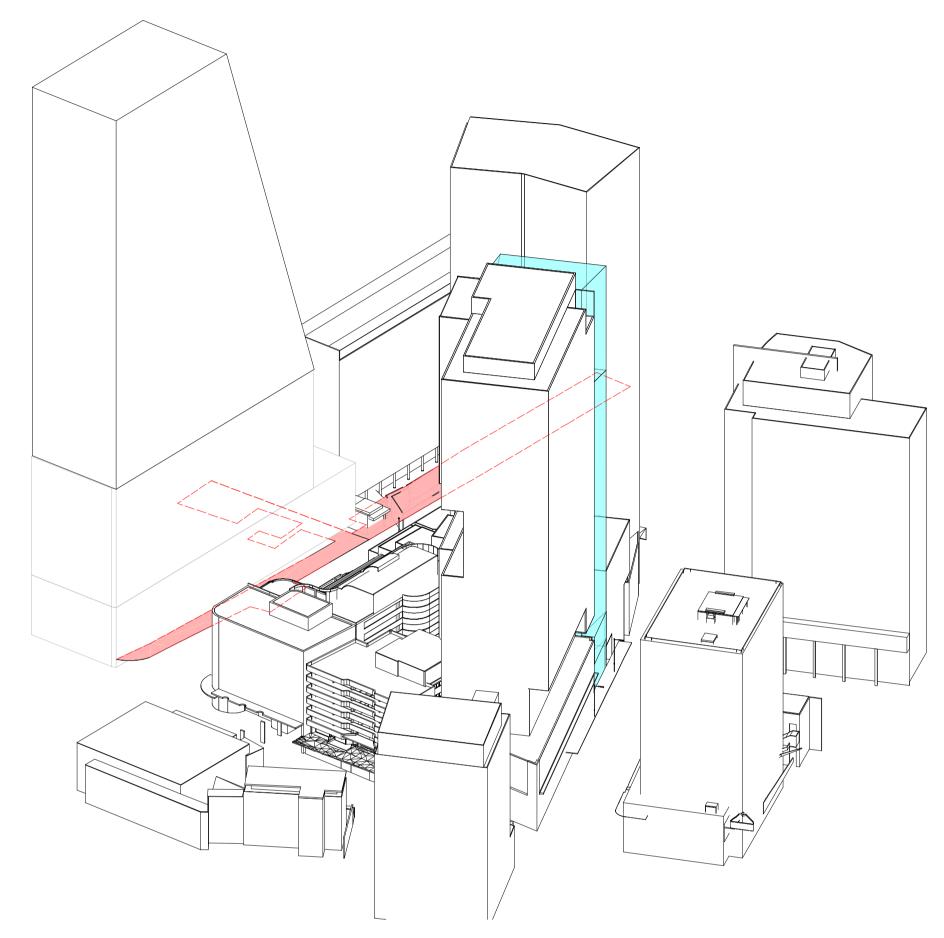


Recent revision history # Status 1	Description ISSUE FOR AMENDED DA	Date 29/08/19
GENERAL LEGEND	TING CONTES MENDMENT LAL AREAS LAL AREAS (H DA AMENDM DRED TRANS S EYE DIAGF SPECIAL ARE	MASSING HIDDEN) ENT MASSING IS LUCENT IN AM, THEREFORE A (RED) BEHIND DLOUR MEANS AST BY
Client		onbinna Crescent ride NSW 2063
Key Plan	Z	one 2
173 PAC SYDNEY	60 Car NSW 2	rington St, Sydney
	A1	 Scale 1 : 250 DIAGRAMS FC
21ST OF Sheet number A-DA-94 Status		Revision 1



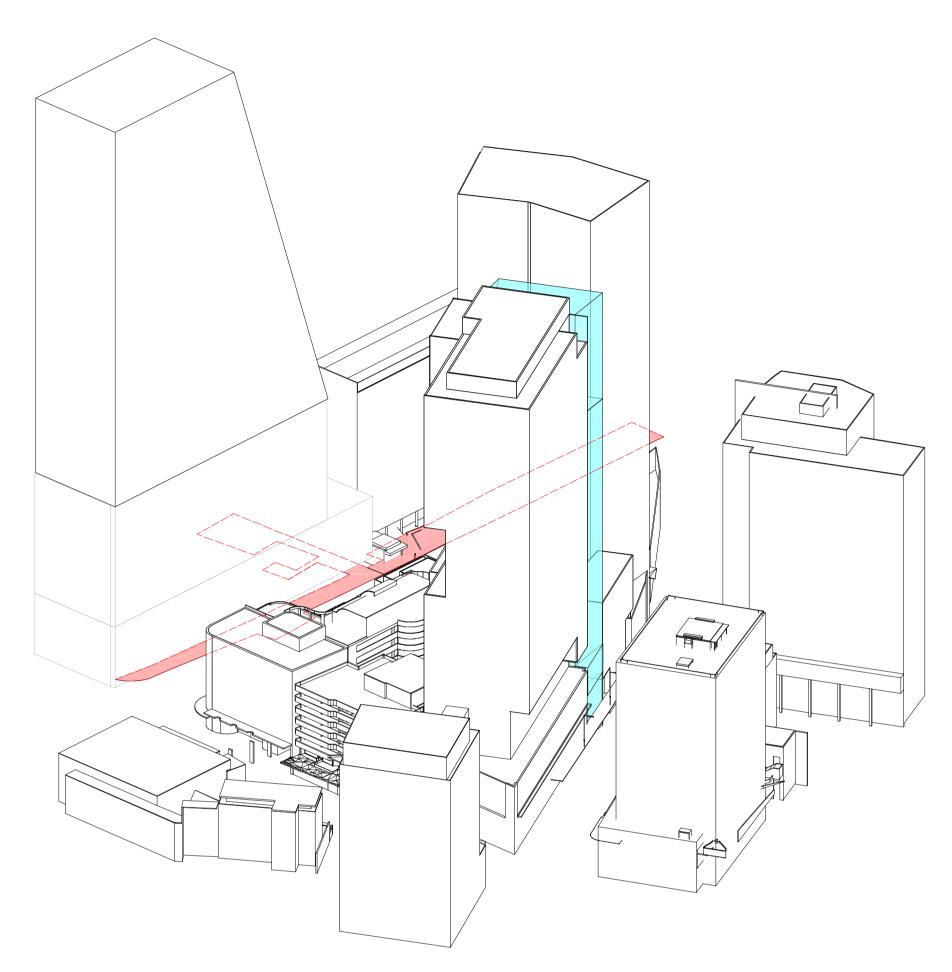






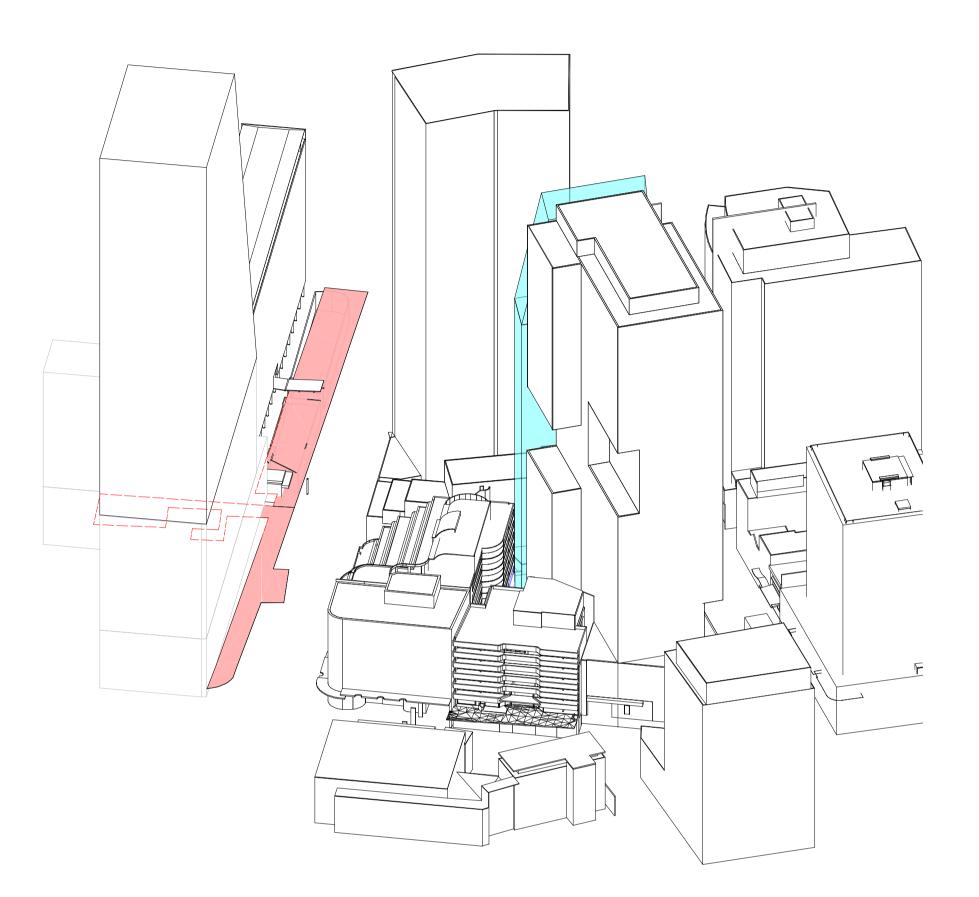


Recent revision history # Status Description Date 1 ISSUE FOR AMENDED DA 29/08/19
Seneral notes • This drawing to be printed in colour • This drawing to be printed in conjunction with all architectural schedules at specifications General Legend EXISTING CONTEXT DA AMENDMENT MASSING SPECIAL AREAS SPECIAL AREAS (HIDDEN) THE DA AMENDMENT MASSING IS COLORED TRANSLUCENT IN SUN'S EYE DIAGRAM, THEREFORE ANY SPECIAL AREA (RED) BEHIND TRANSLUCENT COLOUR MEANS OVERSHADOW CAST BY PROPOSED TOWER.
<image/>
Issuer 60 Carrington St, Sydney, SW 2000 SW 2000 Tel + 612 9249 2500 Ide to the state of the

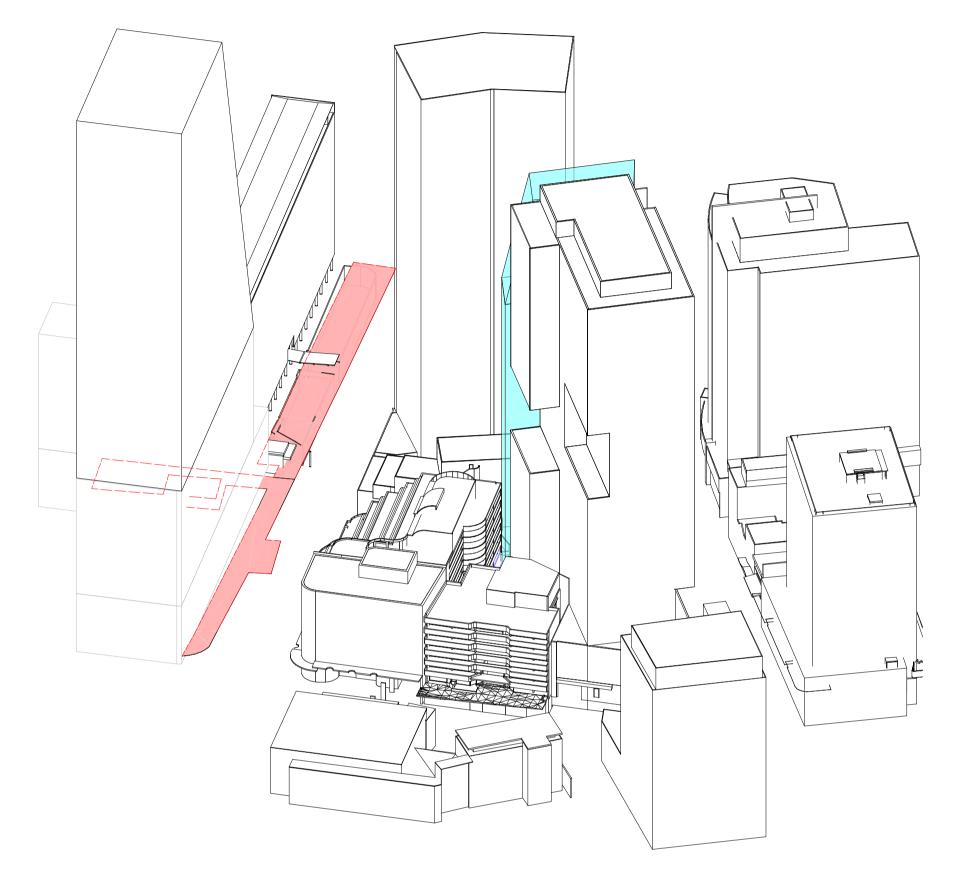


1 VIEW FROM SUN_21 May 14.00

# Status 1	Description ISSUE FOR AMENDED DA	Date 29/08/19
GENERAL NOTES • THIS DRAWING TO BE • THIS DRAWING TO BE SPECIFICATIONS GENERAL LEGEND	PRINTED IN COLOUR READ IN CONJUNCTION WITH	ALL ARCHITECTURAL SCHEDL
DA A	TING CONTEX	
SPEC	CIAL AREAS CIAL AREAS (H DA AMENDME	
COLO SUN ANY TRAN OVER	ORED TRANSI 'S EYE DIAGR SPECIAL ARE NSLUCENT CO RSHADOW CA POSED TOWE	_UCENT IN AM, THEREFC A (RED) BEHIN DLOUR MEANS AST BY
FNO		.n.
Client		
Client	/ille Northbri	nbinna Crescent de NSW 2063 424 144 610
Key Plan	/ille Northbri	de NSW 2063
() May	Northbri Tel +61	de NSW 2063
Key Plan Zone 1 Project	Northbri Tel +61	de NSW 2063 424 144 610
Key Plan Zone 1 Project	Ville Northbri Tel +61	de NSW 2063 424 144 610
Key Plan Zone 1 Project 173 PAC	Northbri Tel +61	de NSW 2063 424 144 610
Key Plan Key Plan Zone 1 Project 173 PAC SYDNEY Issuer WOODS Bagot Project number	Northbri Tel +61	de NSW 2063 424 144 610
Key Plan Zone 1 Project 173 PAC SYDNEY Issuer WOODS Bagot Project number 121089 Checked App MK JF	Northbri Tel +61	de NSW 2063 424 144 610
Key Plan Key Plan Zone 1 Project 173 PAC SYDNEY Issuer WOODS Bagot Project number 121089 Checked App MK JF Sheet title	Northbri Tel +61	de NSW 2063 424 144 610

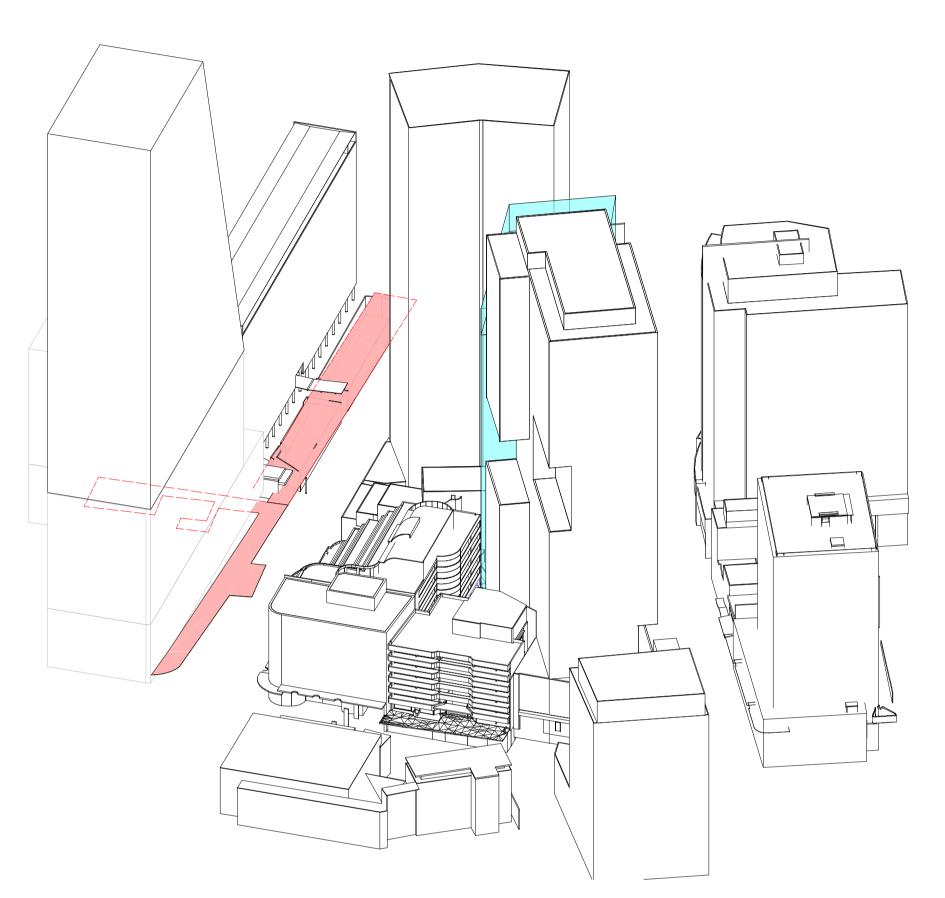


1 VIEW FROM SUN_21 Jun 12.00

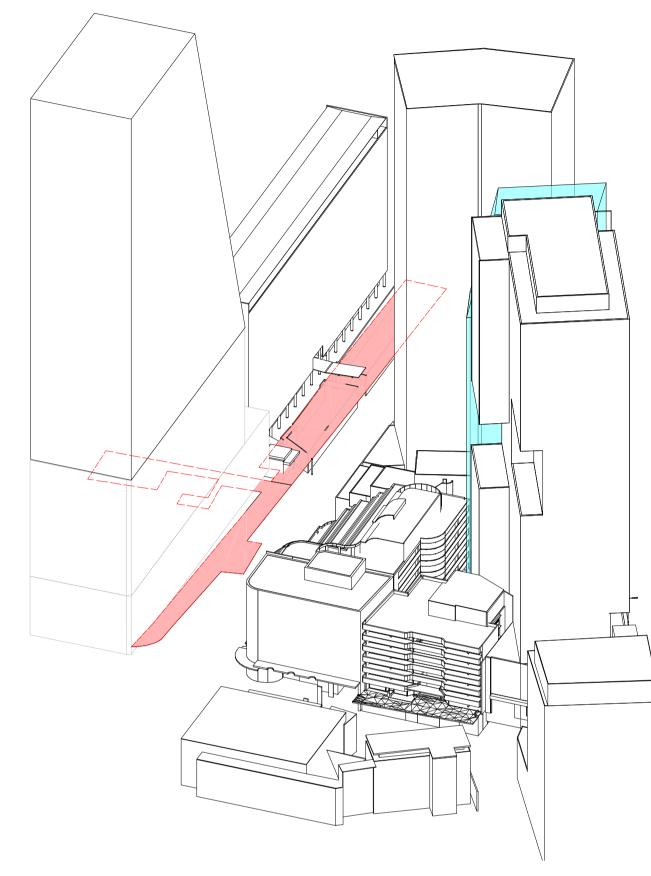




Recent revision history # Status Descrip 1 ISSUE FC	tion R AMENDED DA	Date 29/08/19
DA AMEN SPECIAL / SPECIAL / THE DA A COLOREE SUN'S EY ANY SPEC TRANSLU OVERSHA	CONTEXT	SING EN) MASSING IS ENT IN THEREFORE ED) BEHIND JR MEANS
Client	45 Noonbinn Northbride N Tel +61 424 Zone 2	SW 2063 144 610
Issuer WOODS Bagot Project number 1210899 Checked Approved MK JF Sheet title VIEW FROM 21ST OF JUU Sheet number A-DA-94610 Status	SUN DIAC	<u>ale</u> : 2500

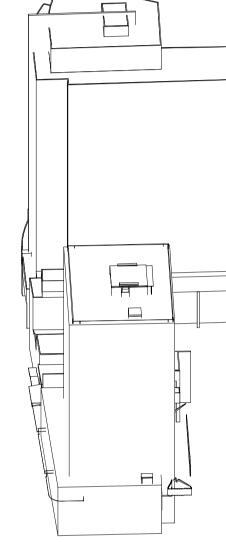






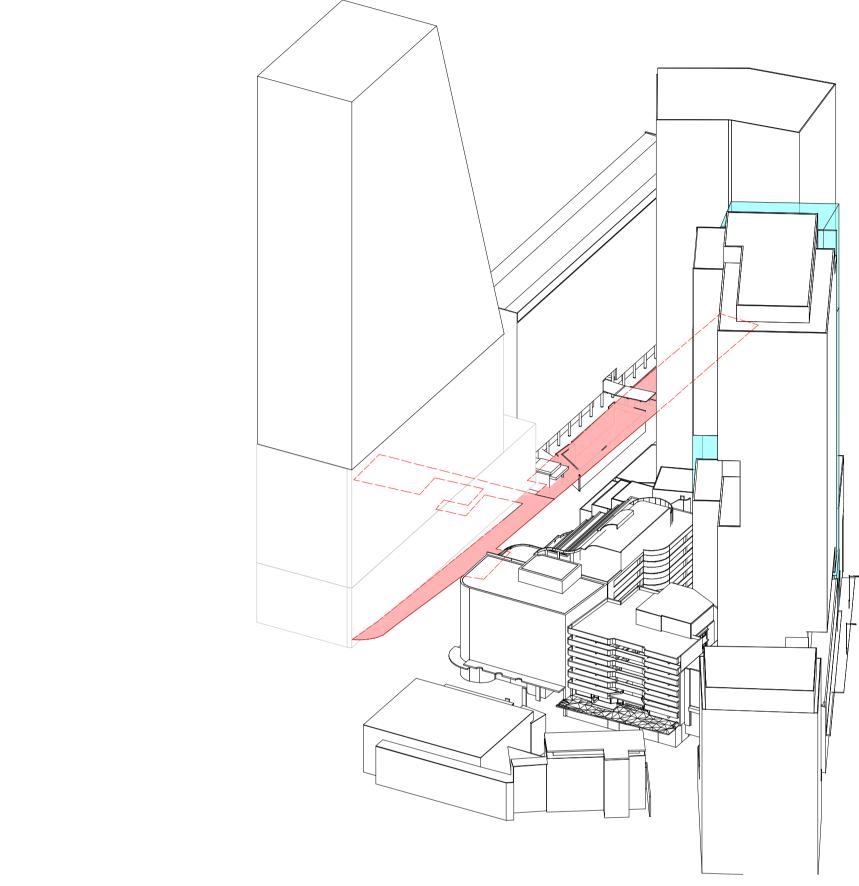


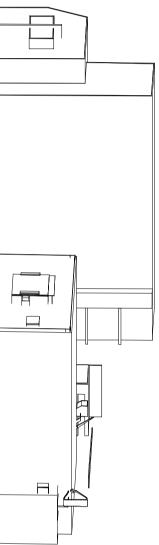
Recent revision history # Status Description Date 1 ISSUE FOR AMENDED DA 29/08/19
CENERAL NOTES • THIS DRAWING TO BE PRINTED IN COLOUR • THIS DRAWING TO BE READ IN CONJUNCTION WITH ALL ARCHITECTURAL SCHEDULES AT SPECIFICATIONS GENERAL LEGEND EXISTING CONTEXT DA AMENDMENT MASSING SPECIAL AREAS SPECIAL AREAS SPECIAL AREAS SPECIAL AREAS (HIDDEN) THE DA AMENDMENT MASSING IS COLORED TRANSLUCENT IN SUN'S EYE DIAGRAM, THEREFORE ANY SPECIAL AREA (RED) BEHIND TRANSLUCENT COLOUR MEANS
OVERSHADOW CAST BY PROPOSED TOWER.
Client
AS Noonbinna Crescent Northbride NSW 2063 Tel +61 424 144 610 Ky Plan Zone 1 Zone 2 Jone 1 Proter TAS PACIFIC HIGHWAY NORTH SYDNEY
Issuer 60 Carrington St, Sydney, NSW 2000 Now 2000 NSW 2000 Tel + 612 9249 2500 Woods Baget Project number Size check 121089 25mm Checked Approved MK JF A1 1: 250 Sheet site Steet title Steet number Le + 612 9249 2500 Steet number Approved Size check MK JF Steet site Scale MK JF Steet site Steet number Steet number A-DA-94620 A Steet site Steet number Steet number Steet numbe





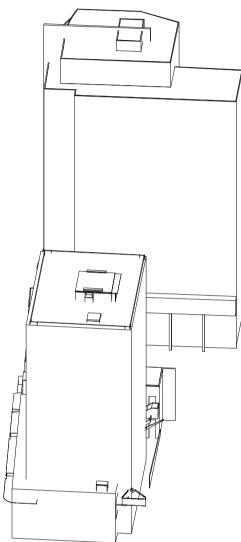


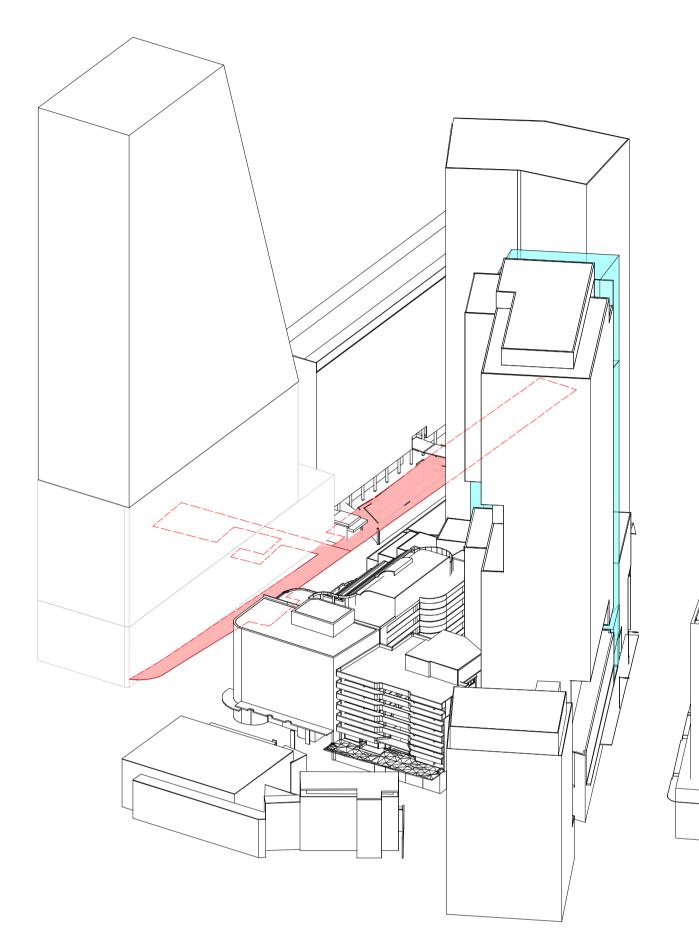




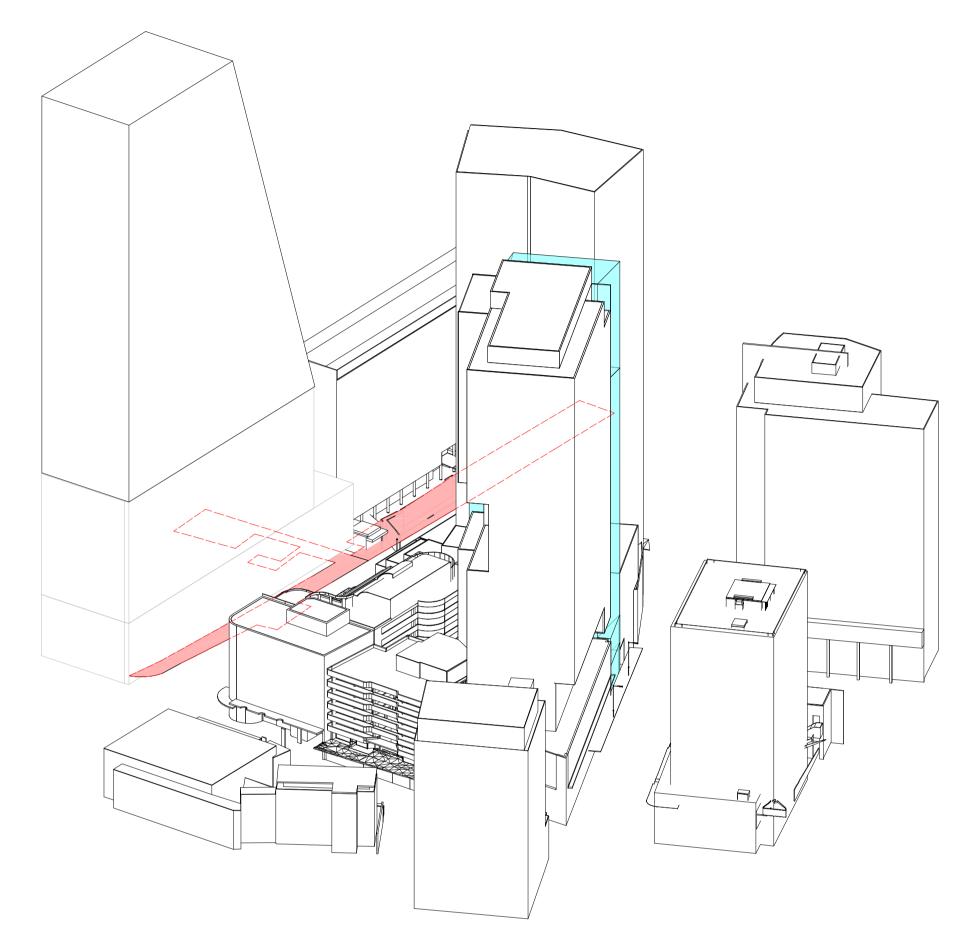


Recent revision history # Status 1	Description ISSUE FOR AMENDED DA	Date 2908/19
GENERAL LEGEND GENERAL LEGEND DA A SPEC SPEC THE COLO SUN ANY TRAN OVEI	PRINTED IN COLOUR READ IN CONJUNCTION WITH ALL TING CONTEXT MENDMENT M/ CIAL AREAS CIAL AREAS CIAL AREAS (HIE DA AMENDMEN ORED TRANSLU SPECIAL AREA SPECIAL AREA SPECIAL AREA SPECIAL AREA SSLUCENT COL RSHADOW CAS POSED TOWER	ASSING DDEN) IT MASSING IS JCENT IN M, THEREFORE (RED) BEHIND OUR MEANS IT BY
Client Client Key Plan Zone 1 Project 173 PAC SYDNEY	IFIC HIGHW	MILERSTR
MK JF	NSW 2000 Tel +612 C Size check 25mm Sheet size A1	D249 2500 () Scale 1 : 250 AGRAMS FC







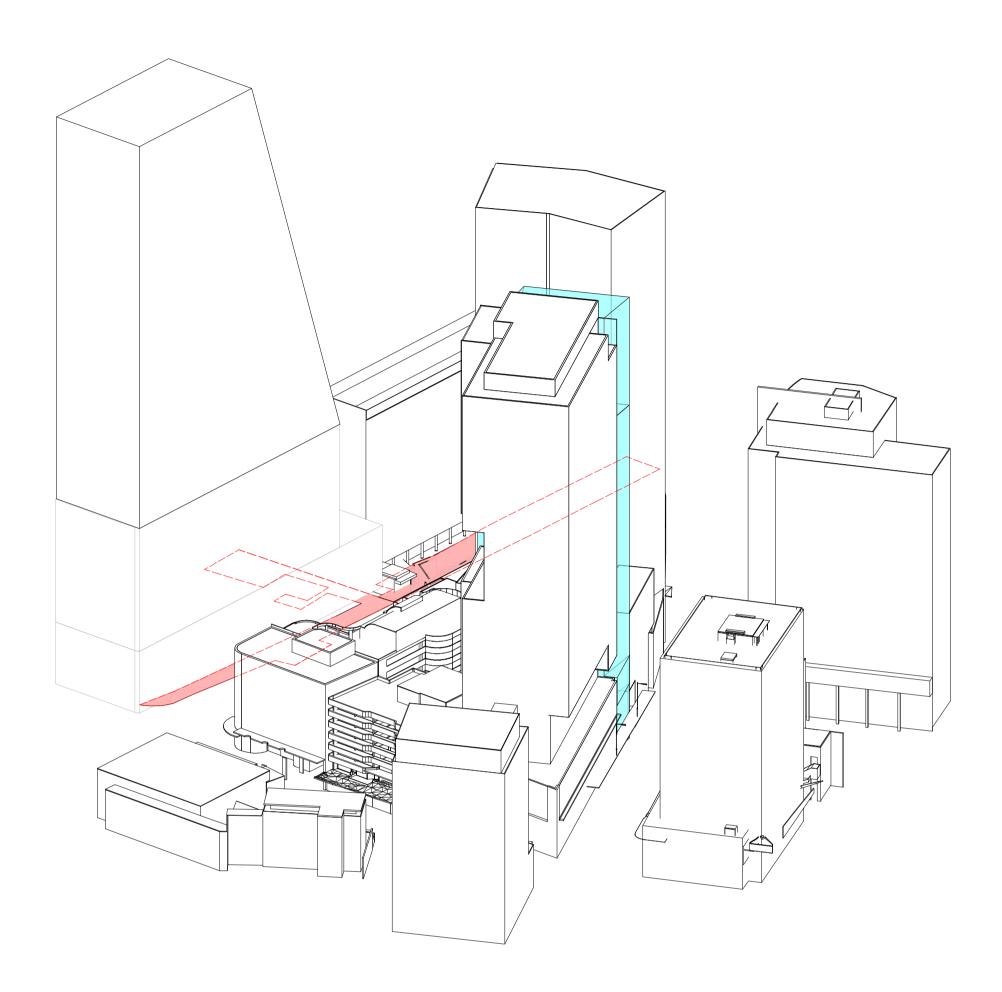




 \square

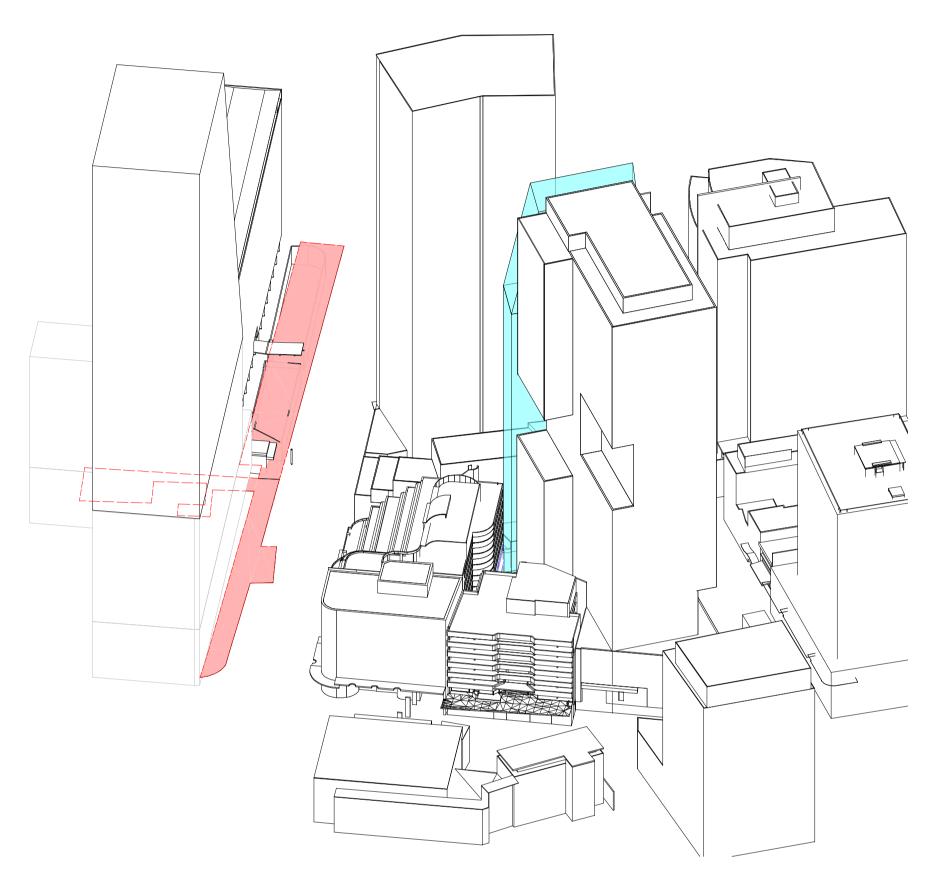


Recent revision history # Status 1	Description ISSUE FOR AMENDED DA	Date 29/08/19
THIS DRAWING TO BE R SPECIFICATIONS GENERAL LEGEND EXIST DA AN SPEC SPEC SPEC THE E COLC SUN'S ANY S TRAN OVER	ING CONTEX MENDMENT N IAL AREAS IAL AREAS (H DA AMENDME DRED TRANSL S EYE DIAGRA SPECIAL AREA SPECIAL AREA SLUCENT CC ISHADOW CA	T /ASSING IDDEN) ENT MASSING IS LUCENT IN AM, THEREFOR A (RED) BEHIND DLOUR MEANS ST BY
Key Plan	Northbrid	binna Crescent de NSW 2063 424 144 610
Project		
	NSW 20	ngton St, Sydney 00 99249 2500
	SUPPORT Series and a series of the series o	I DESCRIPTION COLOR • THIS DRAWING TO BE PRINTED IN COLORE • THIS DRAWING TO BE PRINTED IN COLORE DA AMENDMENT IN SPECIAL AREAS SPECIAL AREAS SPECIAL AREAS SPECIAL AREAS SPECIAL AREAS SUN'S EYE DIAGRA ANY SPECIAL AREAS SUN'S EYE DIAGRA ANY SPECIAL AREAS OVERSHADOW CA PROPOSED TOWER Northbrid TAS PACIFIC HIGHY Your Zone 1 Zone 1 Zone 1 Zone 1 Zone 1

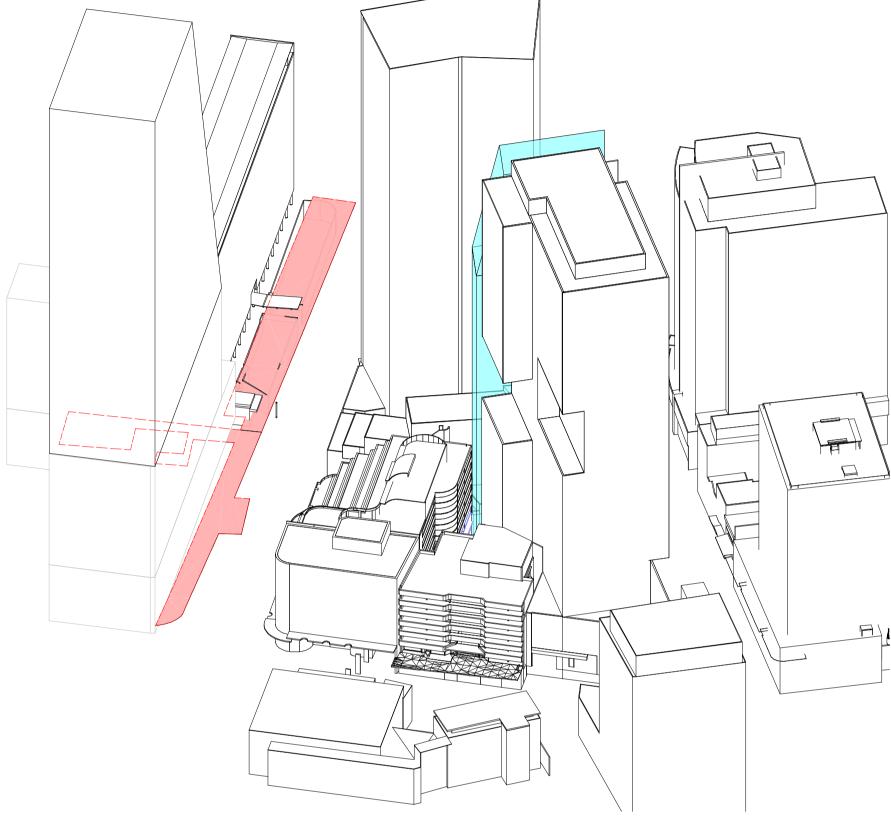




Recent revision history # Status Description ISSUE FOR AMENDED DA Date 29/08/19 GENERAL NOTES • THIS DRAWING TO BE PRINTED IN COLOUR • THIS DRAWING TO BE READ IN CONJUNCTION WITH ALL ARCHITECTURAL SCHEDULES A __SPECIFICATIONS GENERAL LEGEND EXISTING CONTEXT DA AMENDMENT MASSING SPECIAL AREAS SPECIAL AREAS (HIDDEN) THE DA AMENDMENT MASSING IS COLORED TRANSLUCENT IN SUN'S EYE DIAGRAM, THEREFORE ANY SPECIAL AREA (RED) BEHIND TRANSLUCENT COLOUR MEANS OVERSHADOW CAST BY PROPOSED TOWER. Client 45 Noonbinna Crescent Northbride NSW 2063 Tel +61 424 144 610 Key Plan Zone 2 Zone 1 Project 173 PACIFIC HIGHWAY NORTH SYDNEY Issuer 60 Carrington St, Sydney NSW 2000 Tel +612 9249 2500 WOODS BAGOT © Woods Bagot $-\bigcirc$ Size check 25mm Project number 121089 Sheet size Scale A1 1:250 Checked Approved Sheet title VIEW FROM SUN DIAGRAMS FO 21ST OF JUNE Sheet number A-DA-94650 Revision 1 Status

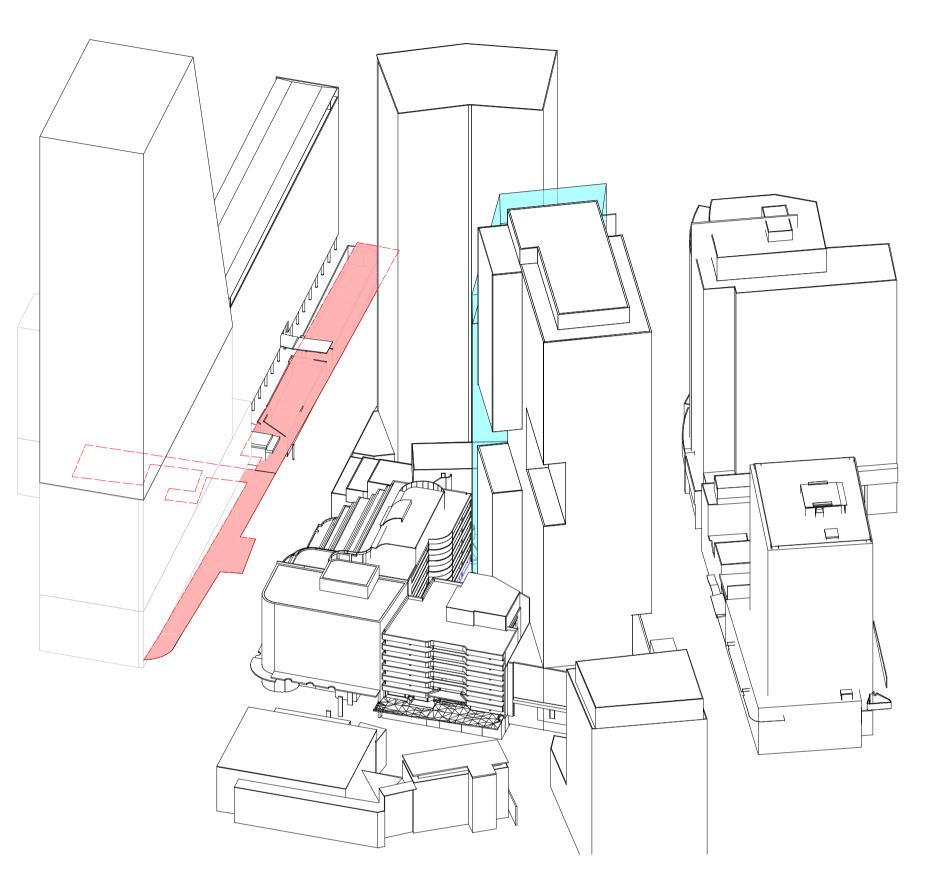


1 VIEW FROM SUN_21 Jul 12.00

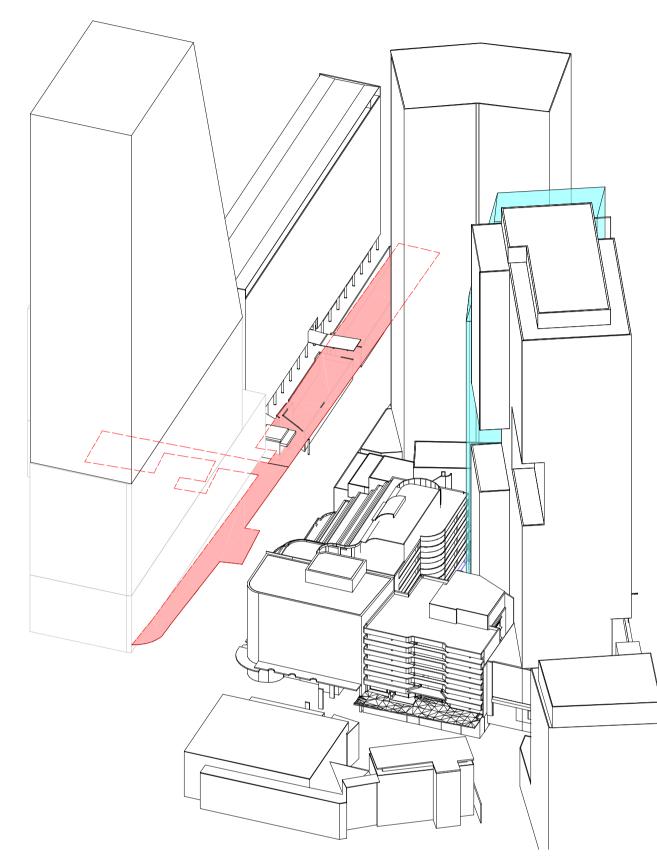




Recent revision history # Status Descrip 1 ISSUE Fr	ption OR AMENDED DA	Date 29/08/19
DA AMEN SPECIAL SPECIAL THE DA A COLOREI SUN'S EY ANY SPEC TRANSLU	CONJUNCTION WITH ALL ARC CONTEXT IDMENT MAS	SING EN) MASSING IS ENT IN THEREFORE ED) BEHIND UR MEANS
Client	45 Noonbinn Northbride N Tel +61 424	SW 2063
Project 173 PACIFIC SYDNEY	Zone 2	MILERSTR
Issuer WOODSBACGOT	60 Carringto NSW 2000 Tel +612 924 Size check	
121089 Checked Approved MK JF Sheet title VIEW FROM 21ST OF JU	A1 1	GRAMS FC
Sheet number A-DA-94710 Status	Revision 1	

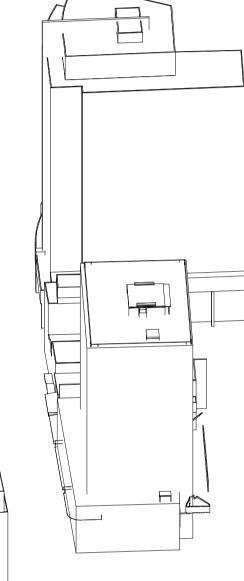


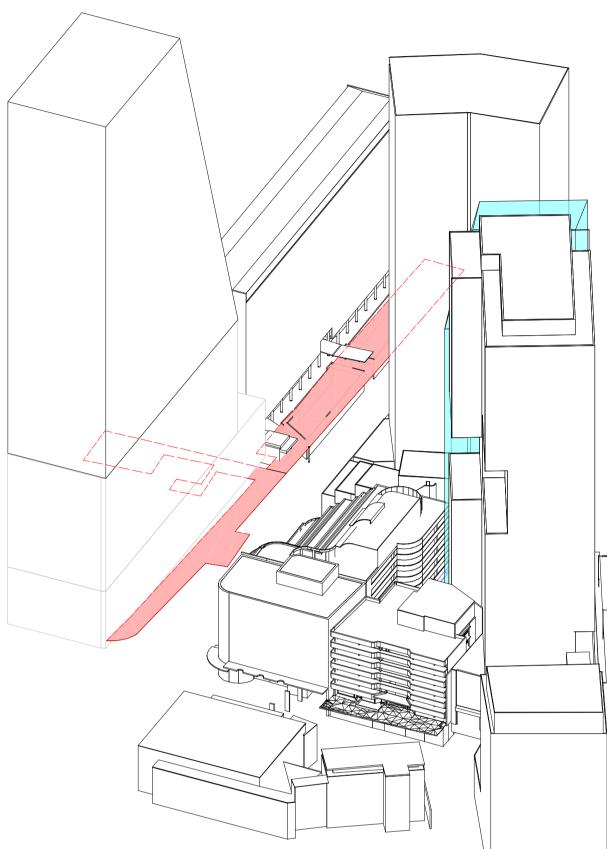
2 VIEW FROM SUN_21 Jul 12.30



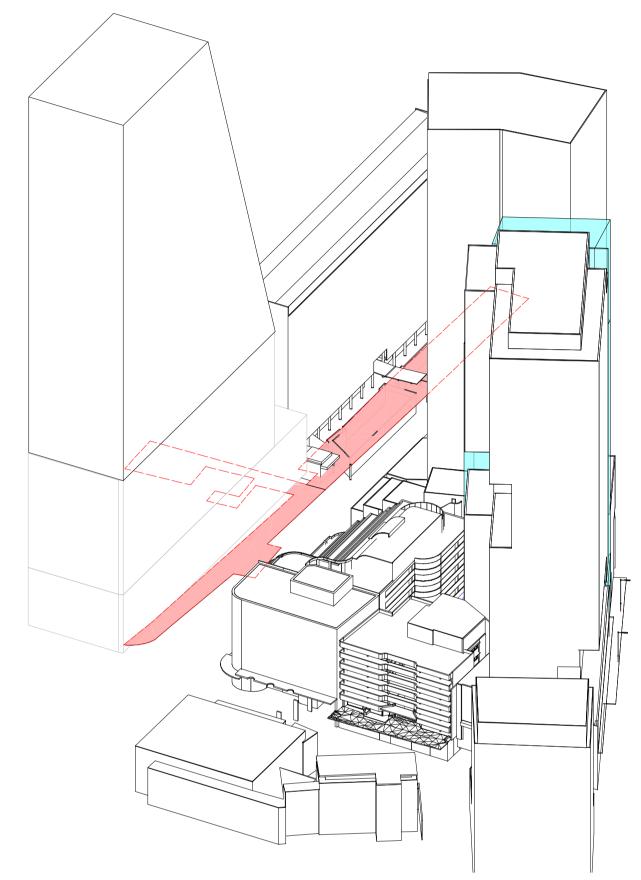


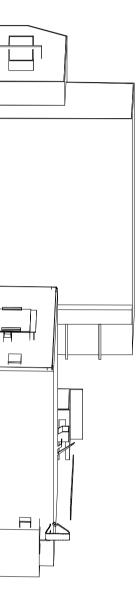
Recent revision history # Status 1	Description ISSUE FOR AMENDED DA	Date 29/08/19
GENERAL LEGEND		
THE COLO SUN ANY TRAN OVER	DIAL AREAS (HI DA AMENDME DRED TRANSLI S EYE DIAGRA	NT MASSING IS UCENT IN M, THEREFORE (RED) BEHIND LOUR MEANS ST BY
Client Client Key Plan Key Plan Zone 1	Ville Northbrid	binna Crescent e NSW 2063 24 144 610
Project 173 PAC SYDNEY		IAY NORTH
Issuer WOODS BAGOT	NSW 200	gton St, Sydney 00 9249 2500
© Woods Bagot Project number 121089 Checked Appr MK JF Sheet title		/ Scale 1:250
VIEW FR 21ST OF Sheet number A-DA-94 Status	JULY	AGRAMS FC







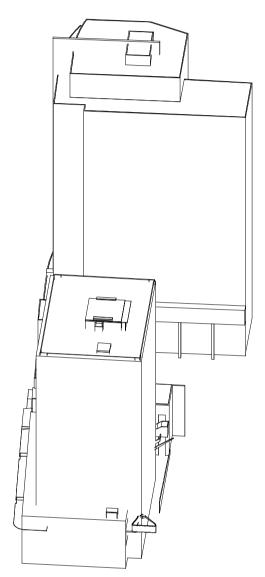


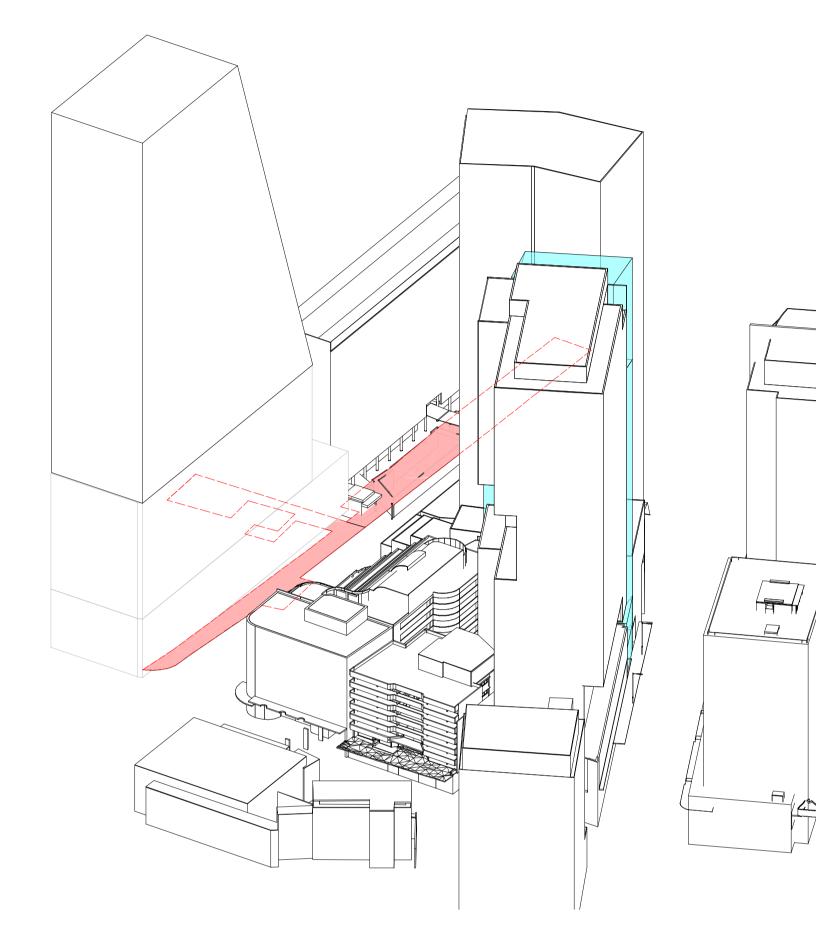


F

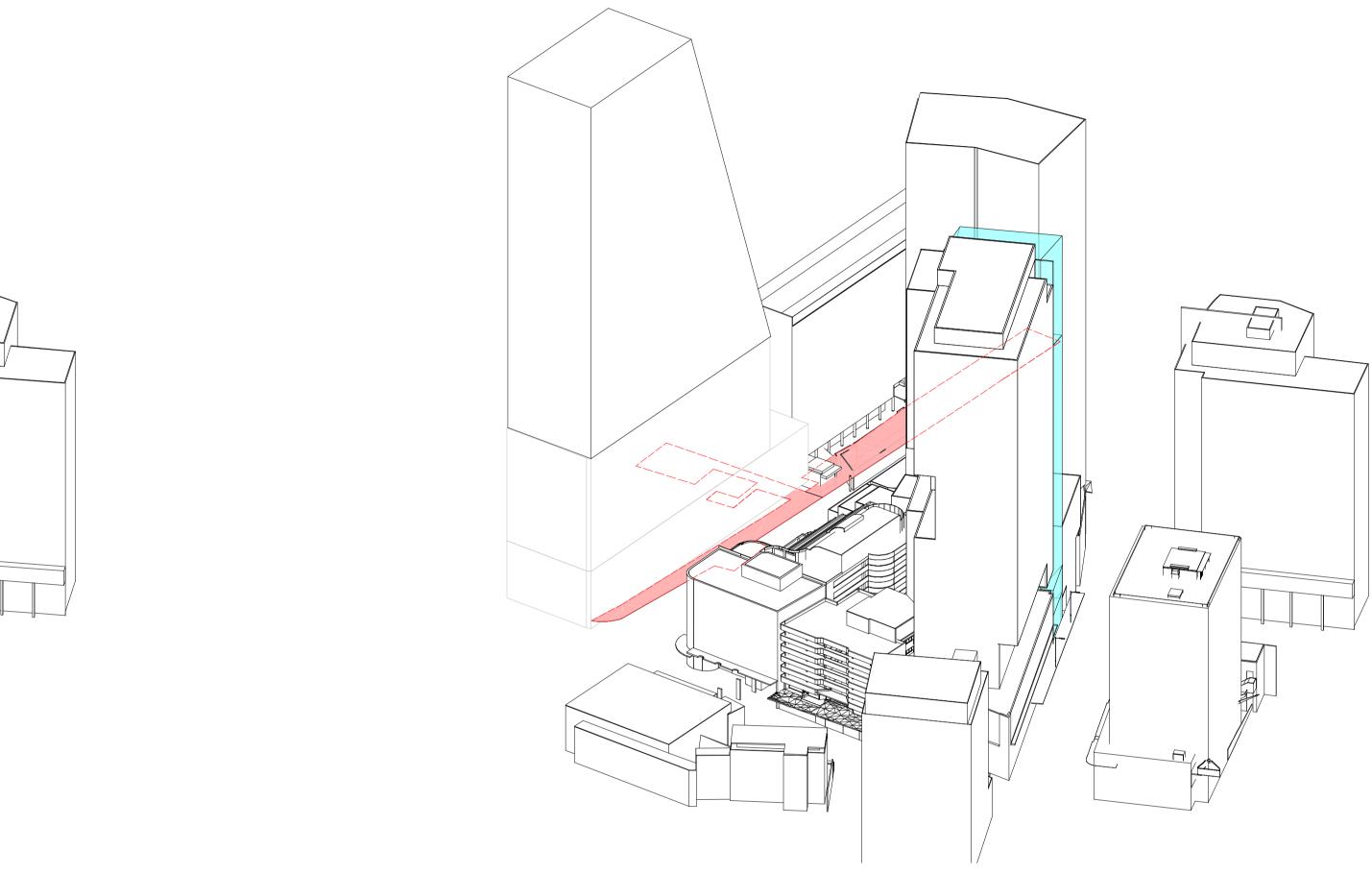



Recent revision history # Status 1	Description ISSUE FOR AMENDED DA	Date 29/08/19
THIS DRAWING TO B SPECIFICATIONS GENERAL LEGEND EXIS DA 4 SPE SPE SPE THE COL SUN ANY TRA OVE	E PRINTED IN COLOUR E READ IN CONJUNCTION WITH ALL STING CONTEXT AMENDMENT MA CIAL AREAS CIAL AREAS	ASSING DDEN) NT MASSING IS JCENT IN M, THEREFORE (RED) BEHIND LOUR MEANS ST BY
Client Client Key Plan AWHOHTOHTOHTOHTOHTOHTOHTOHTOHTOHTOHTOHTOHT	Ville Northbride Tel +61 42	inna Crescent e NSW 2063 24 144 610
SYDNE Issuer WOODS Bagot © Woods Bagot Project number 121089	S 60 Carring NSW 200 Tel +612 0 Size check 25mm proved Sheet size	gton St, Sydney
Sheet title VIEW FF 21ST OF Sheet number A-DA-94 Status	Revis	





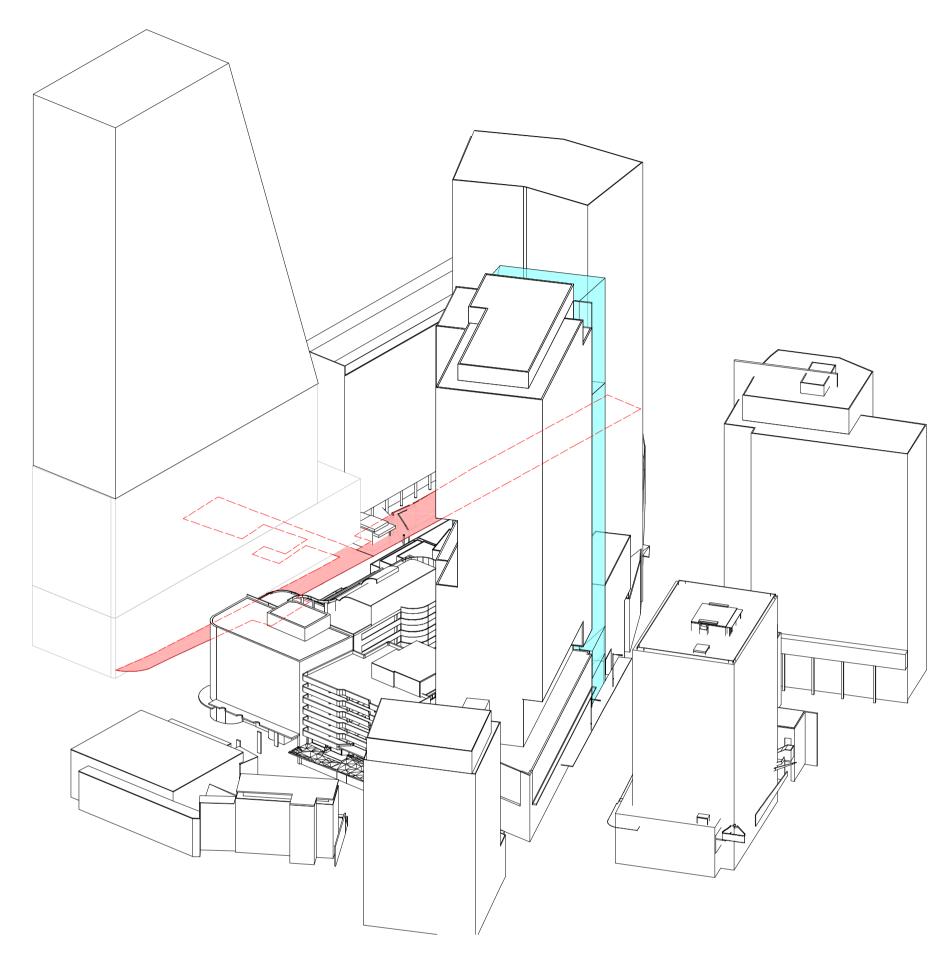






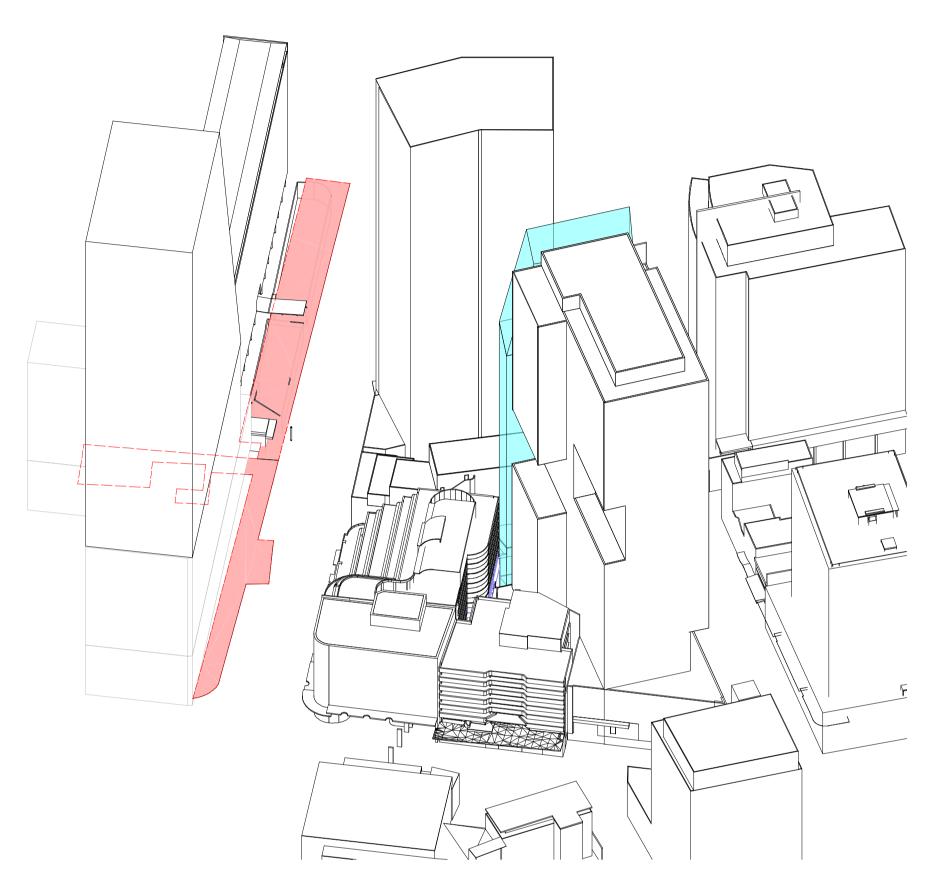


GENERAL LEGEND GENERAL LEGEND EXISTING CONTEXT DA AMENDMENT MASSING SPECIAL AREAS SPECIAL AREAS HIDDEN) THE DA AMENDMENT MASSING COLORED TRANSLUCENT IN SUN'S EYE DIAGRAM, THEREFC ANY SPECIAL AREA (RED) BEHIN	THIS DRAWING TO BE PRINTED IN COLOUR THIS DRAWING TO BE READ IN CONJUNCTION WITH ALL ARCHITECTURAL SCHEDL SPECIFICATIONS EXISTING CONTEXT DA AMENDMENT MASSING SPECIAL AREAS SPECIAL AREAS SPECIAL AREAS (HIDDEN) THE DA AMENDMENT MASSING COLORED TRANSLUCENT IN SUN'S EYE DIAGRAM, THEREFO ANY SPECIAL AREA (RED) BEHIN TRANSLUCENT COLOUR MEANS OVERSHADOW CAST BY	 THE DRAWNE TO BE FRINTED NOLLOW: THE DRAWNE TO BE CALL AREAS EXISTING CONTEXT DA AMENDMENT MASSING SPECIAL AREAS SPECIAL AREAS (HIDDEN) THE DA AMENDMENT MASSING COLORED TRANSLUCENT IN SUN'S EYE DIAGRAM, THEREFO, ANY SPECIAL AREA (RED) BEHIN TRANSLUCENT COLOUR MEANS OVERSHADOW CAST BY PROPOSED TOWER. 	 * INBOMUNE 10 BERNET DACUADE * INBOMUNE 10 BERNET DACUADE CREAL LEGED EXISTING CONTEXT DA AMENDMENT MASSING SPECIAL AREAS SPECIAL AREAS SPECIAL AREAS (HIDDEN) THE DA AMENDMENT MASSING COLORED TRANSLUCENT IN SUN'S EYE DIAGRAM, HEREFO ANY SPECIAL AREA (RED) BEHIN TRANSLUCENT COLOUR MEANS OVERSHADOW CAST BY PROPOSED TOWER. 	"Instruction of the second of the secon	1	cent revision history Status	Description ISSUE FOR AMENDED DA	Date 29/08/19
		45 Noonbinna Crescent Northbride NSW 2063 Tel +61 424 144 610	45 Noonbinna Crescent Northbride NSW 2063 Tel +61 424 144 610	45 Noonbinna Crescent Northbride NSW 2063 Tel +61 424 144 610 Key Plan Zone 1 Zone 2 Zone 2	• 1	HIS DRAWING TO BE P HIS DRAWING TO BE R PECIFICATIONS INFRAL LEGEND DA AN SPEC SPEC SPEC SPEC THE E COLC SUN'S ANY S TRAN OVER	ING CONTE MENDMENT IAL AREAS AAMENDN DA AMENDN DRED TRANS S EYE DIAGI SPECIAL AR SLUCENT C	XT MASSING (HIDDEN) MENT MASSING SLUCENT IN RAM, THEREFO EA (RED) BEHIN COLOUR MEANS CAST BY
		45 Noonbinna Crescent Northbride NSW 2063 Tel +61 424 144 610	45 Noonbinna Crescent Northbride NSW 2063 Tel +61 424 144 610	45 Noonbinna Crescent Northbride NSW 2063 Tel +61 424 144 610 Key Plan Zone 1 Zone 2 June 1 Project 173 PACIFIC HIGHWAY NORT SYDNEY Sworthington St, Sydney NSW 2000 Tel +612 9249 2500				
45 Noonbinna Crescent Northbride NSW 2063 Tel +61 424 144 610 Key Plan Zone 1 Zone 2 Voget T73 PACIFIC HIGHWAY NORT SYDNEY Swort NSW 2000	Project 173 PACIFIC HIGHWAY NORT SYDNEY Issuer Issuer Mice States Mice States States Mice States Mice States States Mice States Mice Sta	Second	121089 25mm Checked Approved MK JF A1 1:250			Voods Bagot voods Bagot voods Bagot voods Bagot voods Bagot voods Bagot voods Bagot voods Bagot ject number 21089 ecked Approv K JF	Northat Tel +6	Prince NSW 2063 1 424 144 610 Zone 2 JUCAY NORT IWAY NORT rrington St, Sydney 2000 12 9249 2500 Scale

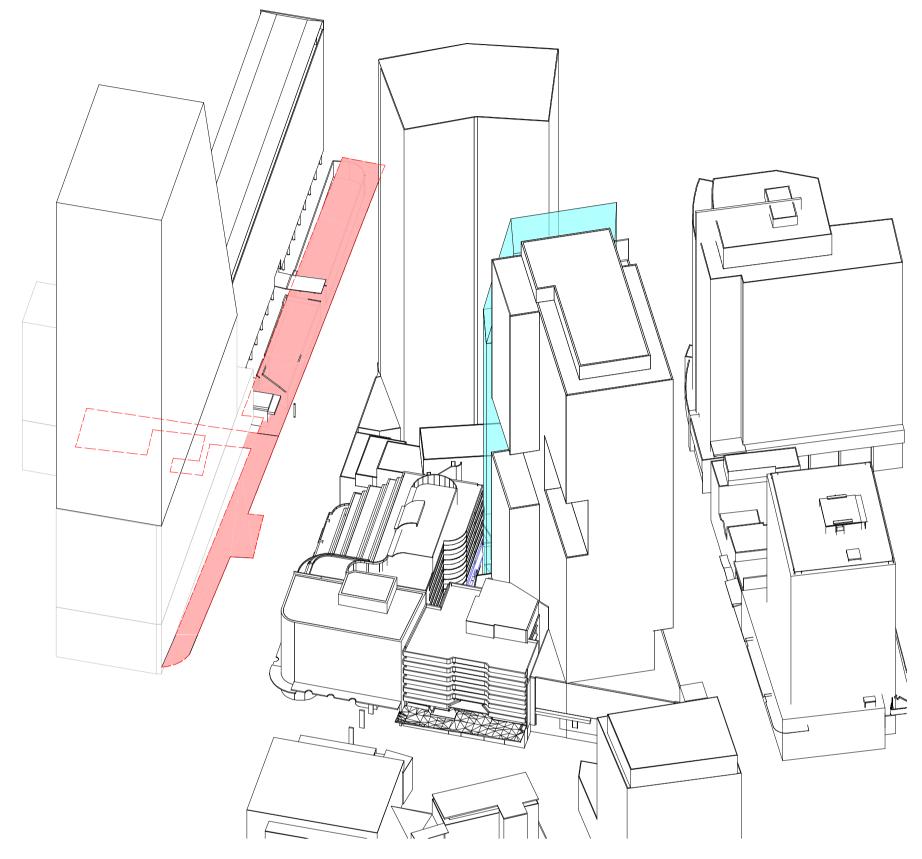




Recent revision history # Status Description ISSUE FOR AMENDED DA Date 29/08/19 GENERAL NOTES
THIS DRAWING TO BE PRINTED IN COLOUR
THIS DRAWING TO BE READ IN CONJUNCTION WITH ALL ARCHITECTURAL SCHEDULES A
SPECIFICATIONS GENERAL LEGEND EXISTING CONTEXT DA AMENDMENT MASSING SPECIAL AREAS SPECIAL AREAS (HIDDEN) THE DA AMENDMENT MASSING IS COLORED TRANSLUCENT IN SUN'S EYE DIAGRAM, THEREFORE ANY SPECIAL AREA (RED) BEHIND TRANSLUCENT COLOUR MEANS OVERSHADOW CAST BY PROPOSED TOWER. Client 45 Noonbinna Crescent Northbride NSW 2063 Tel +61 424 144 610 Key Plan Zone 2 Zone 1 Project 173 PACIFIC HIGHWAY NORTH SYDNEY Issuer 60 Carrington St, Sydney NSW 2000 Tel +612 9249 2500 WOODS BAGOT © Woods Bagot $-\bigcirc$ Project number 121089 Size check 25mm Sheet size Scale A1 1:250 Checked Approved Sheet title VIEW FROM SUN DIAGRAMS FO 21ST OF JULY Sheet number A-DA-94750 Revision 1 Status

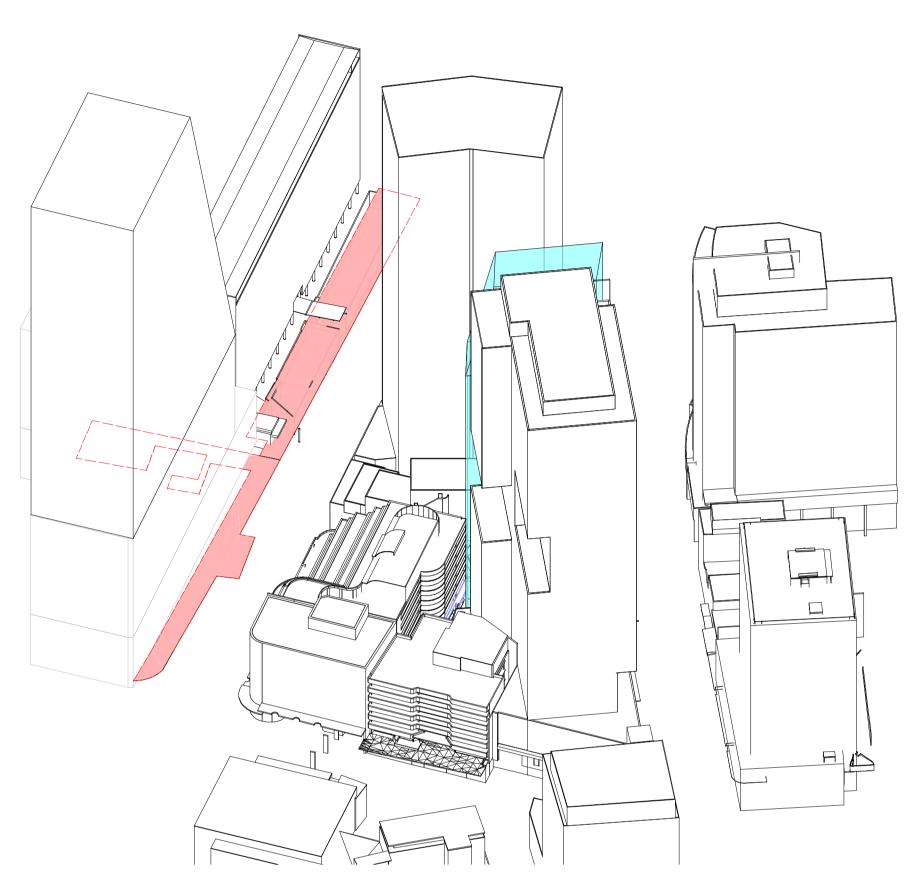


1 VIEW FROM SUN_21 Aug 12.00

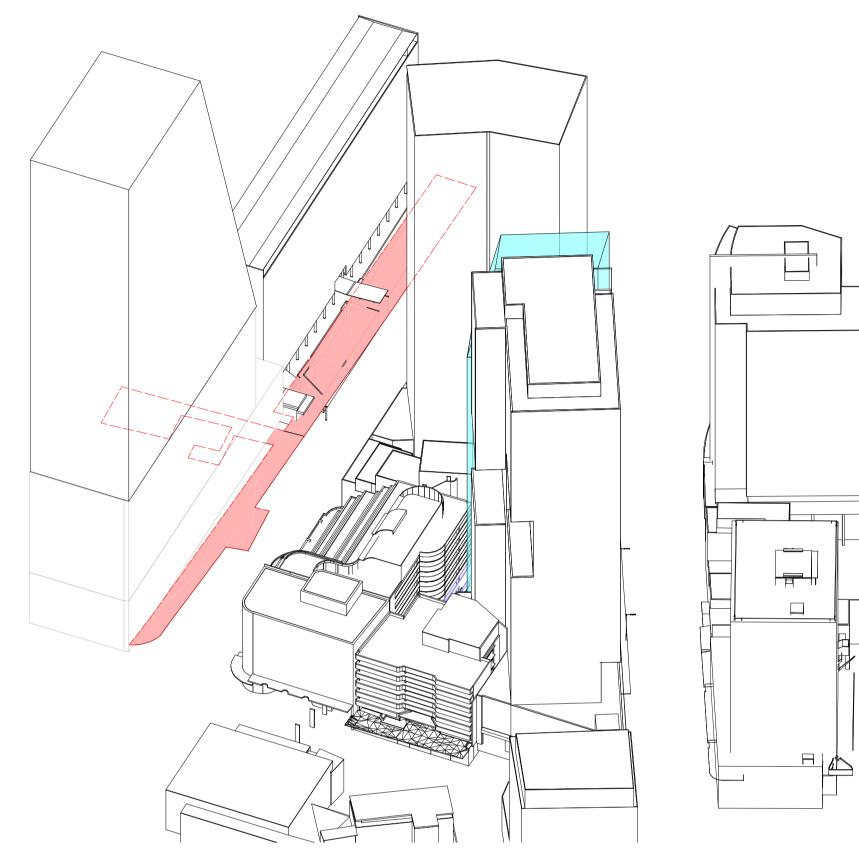




Defension PERFECTION SPECIALIZE CHERAL LEGEND EXISTING CONTEXT DA AMENDMENT MASSING SPECIAL AREAS SPECIAL AREAS SPECIAL AREAS (HIDDEN) THE DA AMENDMENT MASSING IS COLORED TRANSLUCENT IN SUN'S EYE DIAGRAM, THEREFOR ANY SPECIAL AREAS (RED) BEHIND TRANSLUCENT COLOUR MEANS OVERSHADOW CAST BY PROPOSED TOWER.	THIS DRAWING TO BE PRINTED IN COLOUR THIS DRAWING TO BE READ IN CONJUNCTION WITH ALL ARCHITECTURAL SCHEDULES SPECIFICATIONS EXISTING CONTEXT DA AMENDMENT MASSING SPECIAL AREAS SPECIAL AREAS SPECIAL AREAS (HIDDEN) THE DA AMENDMENT MASSING IS COLORED TRANSLUCENT IN SUN'S EYE DIAGRAM, THEREFOR ANY SPECIAL AREA (RED) BEHIND TRANSLUCENT COLOUR MEANS OVERSHADOW CAST BY	 • THIS DRAWING TO BE READ & CONJUNCTION WITH ALL ARCHITECTURAL SCHEDULES BEREAL LEGEN ■ EXISTING CONTEXT ■ DA AMENDMENT MASSING ■ SPECIAL AREAS ■ SPECIAL AREAS (HIDDEN) THE DA AMENDMENT MASSING IS COLORED TRANSLUCENT IN SUN'S EYE DIAGRAM, THEREFOR ANY SPECIAL AREA (RED) BEHIND TRANSLUCENT COLOUR MEANS OVERSHADOW CAST BY PROPOSED TOWER. 	 THE DAWNEY TO BE FRAINE VOCULAR CONTENT EXISTING CONTEXT DA AMENDMENT MASSING SPECIAL AREAS SPECIAL AREAS (HIDDEN) THE DA AMENDMENT MASSING IS COLORED TRANSLUCENT IN SUN'S EYE DIAGRAM, THEREFOR ANY SPECIAL AREA (RED) BEHIND TRANSLUCENT OLOUR MEANS OVERSHADOW CAST BY PROPOSED TOWER. 	1	n history	Description ISSUE FOR AMI	inded da		Date 9/08/19
	45 Noonbinna Crescent Northbride NSW 2063	45 Noonbinna Crescent Northbride NSW 2063 Tel +61 424 144 610	45 Noonbinna Crescent Northbride NSW 2063 Tel +61 424 144 610 Key Plan Vote Project T73 PACIFIC HIGHWAY NORTH SYDNEY Fried 173 PACIFIC HIGHWAY NORTH SYDNES 60 Carrington St, Sydney NSW 2000 Tel +612 9249 2500 KW 200 KW 20 KW 20	THIS DRAW THIS DRAW SPECIFICAT	ING TO BE PR ING TO BE RE ING TO BE RE ING TO BE RE ING SERIO DA AN SPEC SPEC THE E COLC SUN'S ANY S TRAN OVER	ING C MEND IAL AF IAL AF DA AM DRED SEYE SPECI, SLUC	ONTEX MENT M REAS REAS (H ENDME TRANSI DIAGR/ AL ARE ENT CC OW CA	T MASSIN IIDDEN ENT MA LUCEN AM, TH A (RED)LOUR ST BY	NG ASSING IS IT IN IEREFORI)) BEHIND
	45 Noonbinna Crescent Northbride NSW 2063	45 Noonbinna Crescent Northbride NSW 2063 Tel +61 424 144 610	45 Noonbinna Crescent Northbride NSW 2063 Tel +61 424 144 610 Key Plan Vote Project T73 PACIFIC HIGHWAY NORTH SYDNEY Fried 173 PACIFIC HIGHWAY NORTH SYDNES 60 Carrington St, Sydney NSW 2000 Tel +612 9249 2500 KW 200 KW 20 KW 20						

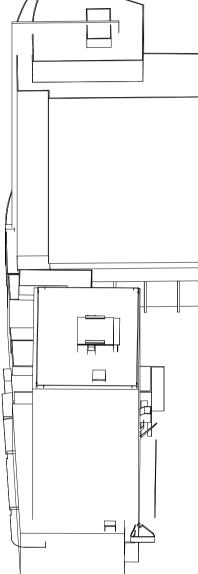


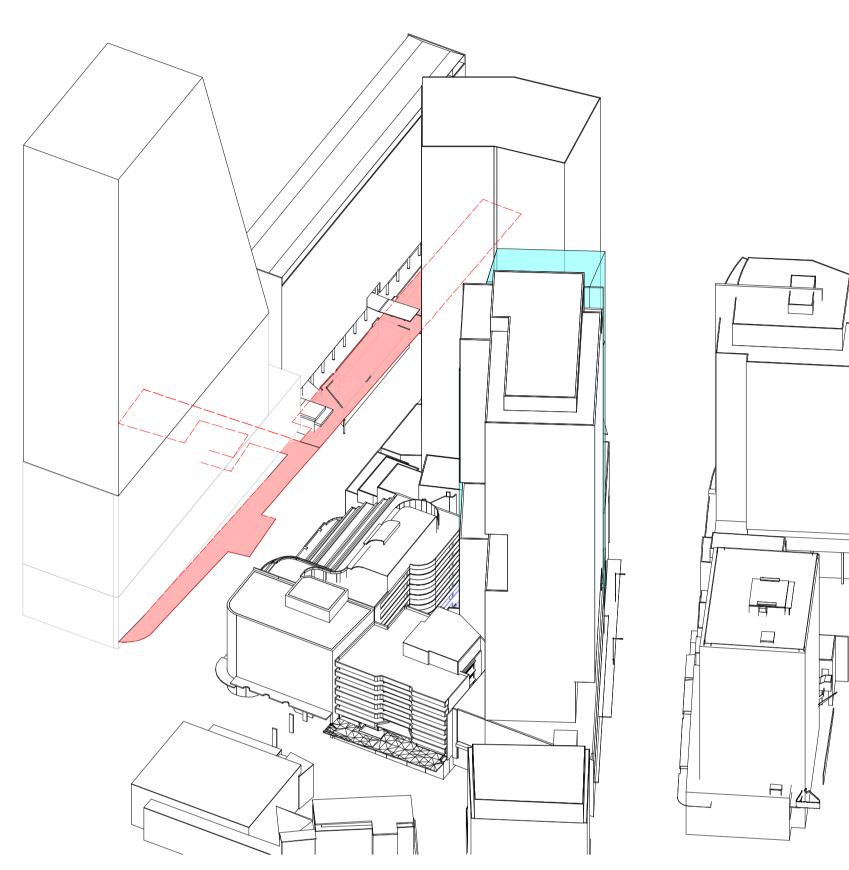




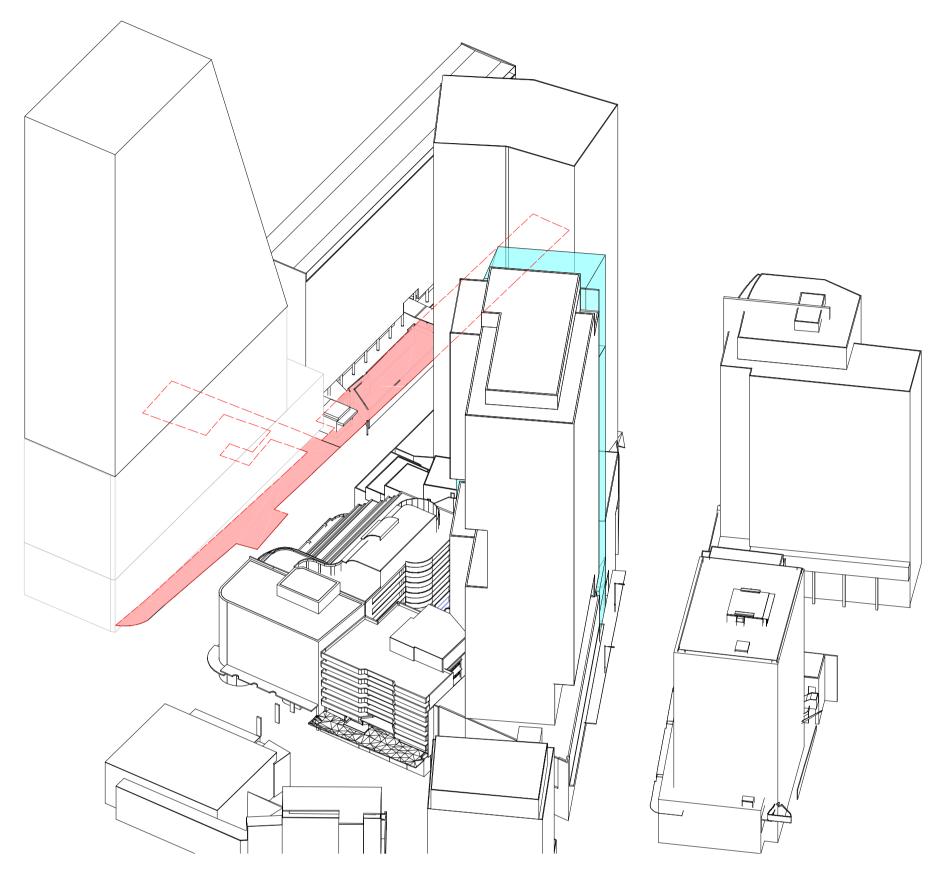


Recent revision history # Status Description Date 1 ISSUE FOR AMENDED DA 29/08/19
Several notes • This drawing to be read in collour • This drawing to be read in conjunction with all architectural schedules a specifications General legend Image: Integend EXISTING CONTEXT Image: Integend DA AMENDMENT MASSING Image: Specific transmitted in the second schedules a specific transmitter in the second schedule and the second schedules a specific transmitter in the second schedule and schedules a specific transmitter in the second schedules a specific transmitter in the second schedules schedules schedules a specific transmitter in the seco
<image/> <text><image/><text></text></text>
Project 173 PACIFIC HIGHWAY NORTH SYDNEY Issuer Subsect Subsect Subsect Subsect Subsect Subsec
Status



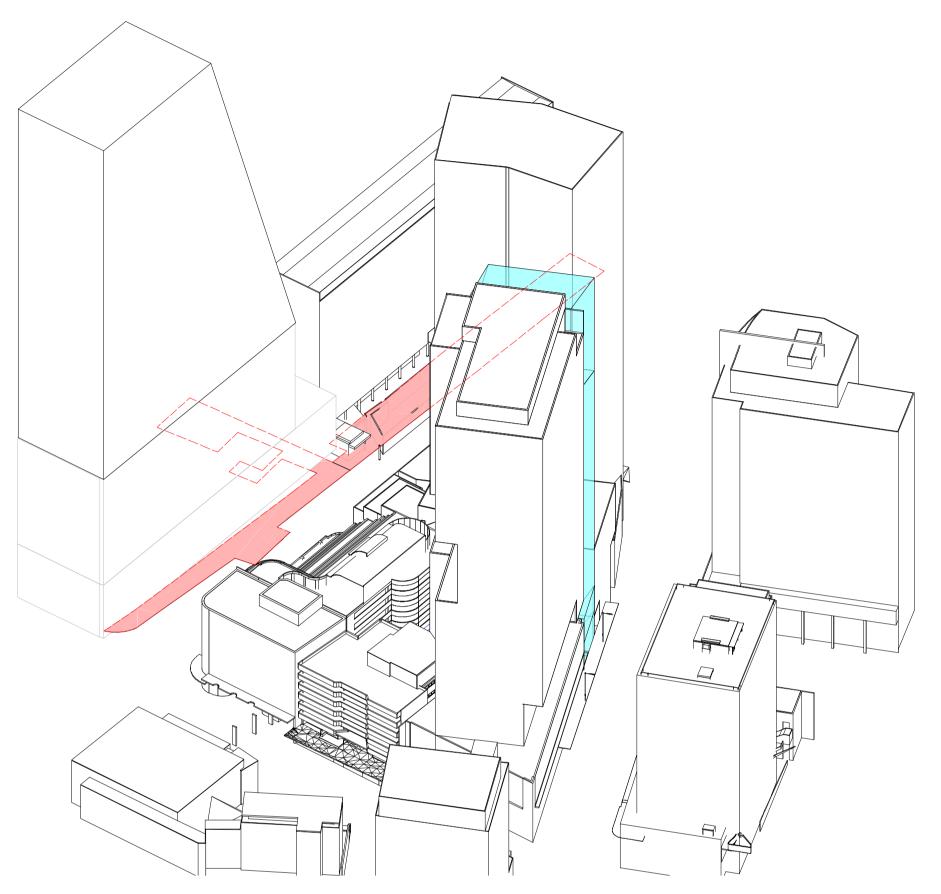




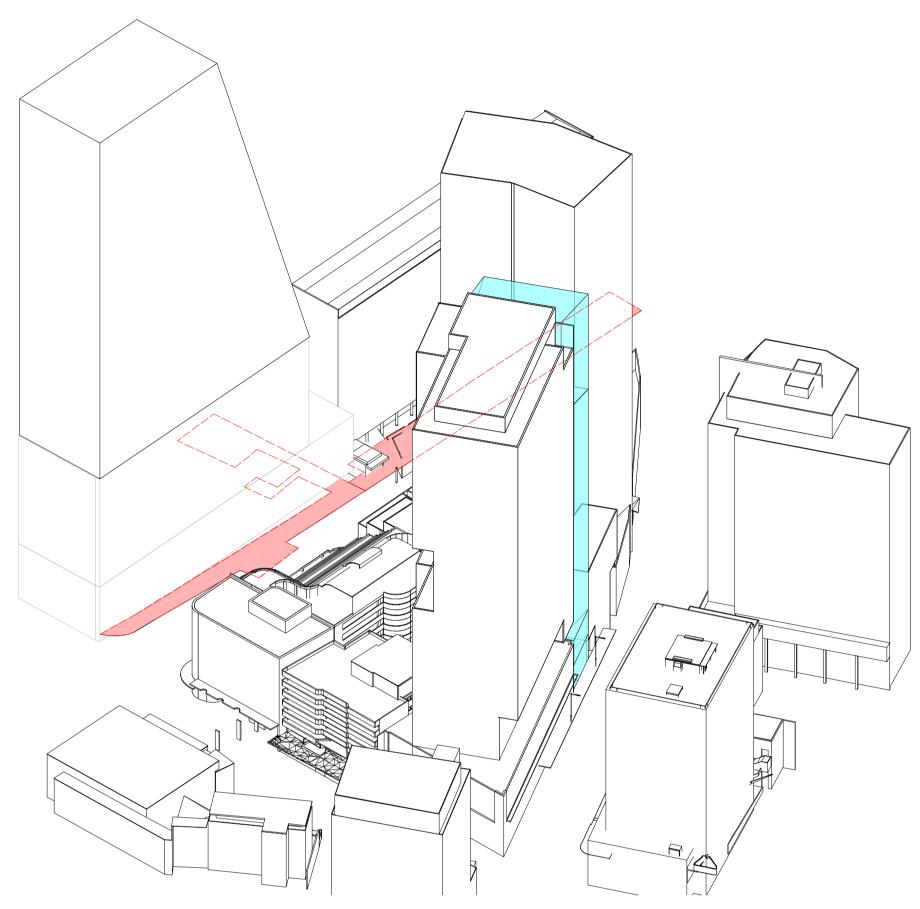




Recent revision history # Status Description Date 1 ISSUE FOR AMENDED DA 29/08/19
Several notes • THIS DRAWING TO BE PRINTED IN COLOUR • THIS DRAWING TO BE READ IN CONJUNCTION WITH ALL ARCHITECTURAL SCHEDULES SEVERAL LEGEND Image: Several Legend I
Clert 45 Noonbinna Crescent Northbride NSW 2063 Tel +61 424 144 610 Key Plan Vorthur Cone 2 Vortuge Zone 1
Project 173 PACIFIC HIGHWAY NORTH SYDNEY Issuer 60 Carrington St, Sydney NSW 2000 Tel + 612 9249 2500 Iste check Issuer
MK JF A1 1:250 Sheet title VIEW FROM SUN DIAGRAMS FOR 21ST OF AUGUST Sheet number Revision A-DA-94830 1 Status

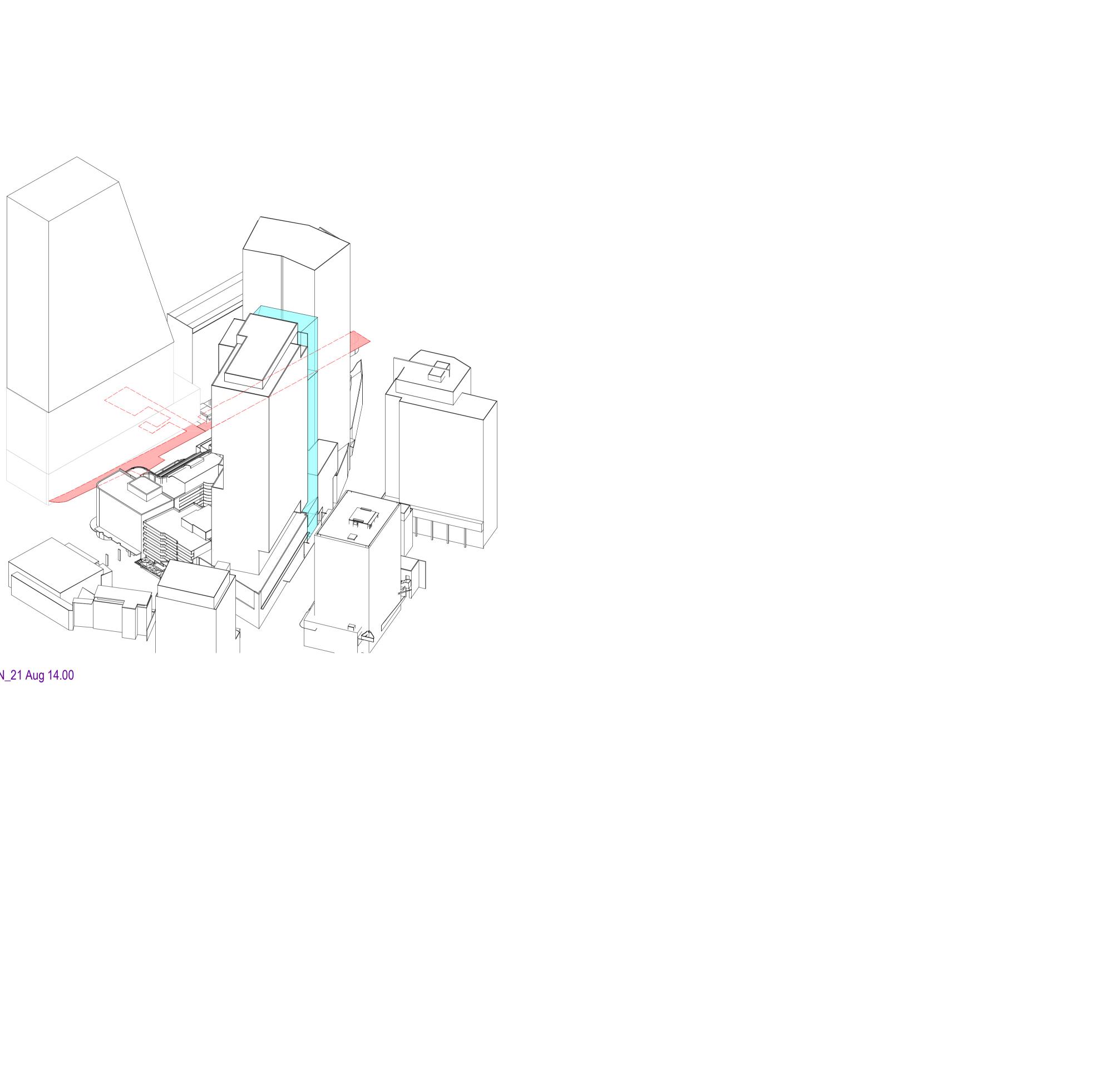






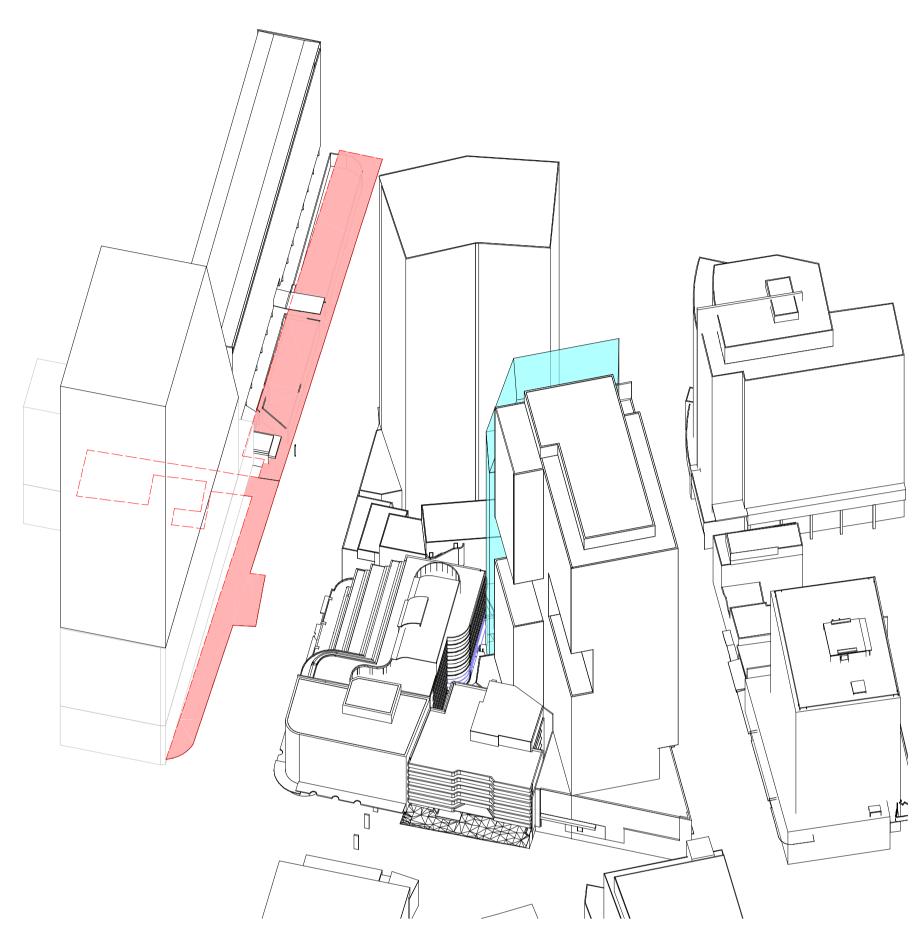
2 VIEW FROM SUN_21 Aug 13.45

GENERAL LEGEND	RINTED IN COLOUR EAD IN CONJUNCTION WITH	ALL ARCHITECTURAL SCH
	ING CONTEX	
THE D COLO SUN'S ANY S TRAN OVER	VENDMENT I IAL AREAS IAL AREAS (H DA AMENDMI DRED TRANS SEVE DIAGR SPECIAL ARE SLUCENT CO SHADOW CA OSED TOWE	MASSING HIDDEN) ENT MASSIN LUCENT IN AM, THEREF A (RED) BEH DLOUR MEA AST BY
Client	e Northbri	nbinna Crescer ide NSW 2063 424 144 610
Key Plan	Za	one 2
173 PACI SYDNEY	FIC HIGH\	VAY NOF
	NSW 20	ington St, Sydn 000 2 9249 2500
© Woods Bagot Project number 121089 Checked Approv MK JF	Size check 25mm ded Sheet size A1	Scale 1:250
Sheet title VIEW FR(21ST OF Sheet number		

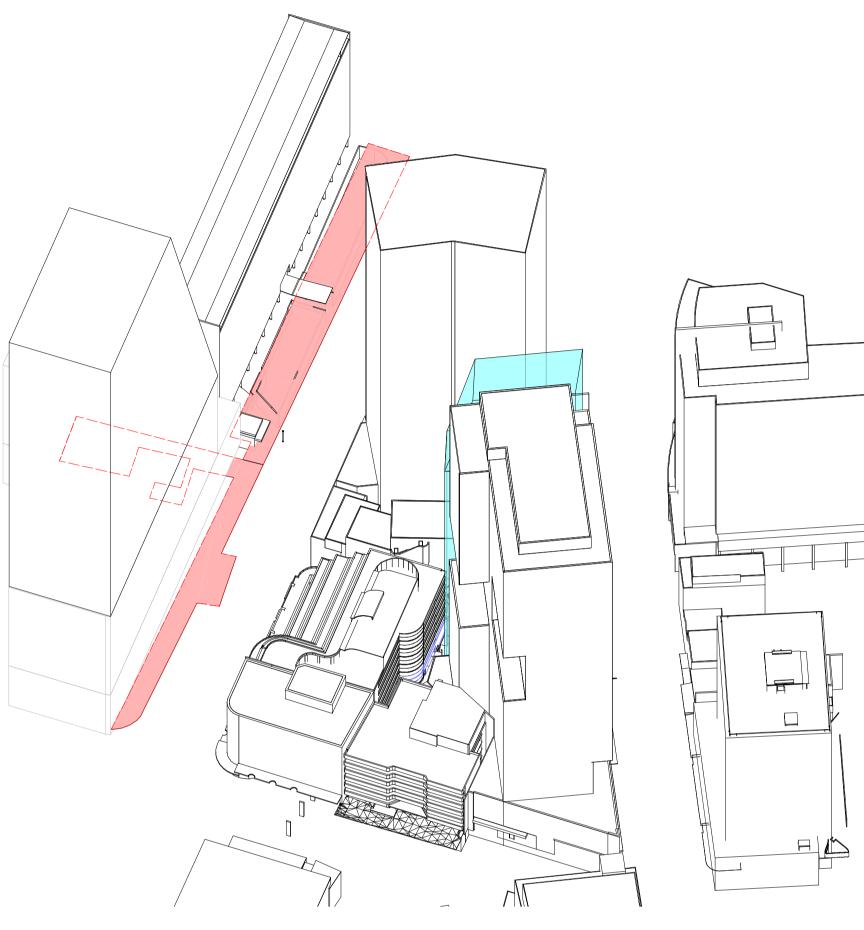


1 VIEW FROM SUN_21 Aug 14.00

Recent revision history # Status Des 1 ISSU	cription E FOR AMENDED DA	Date 29/08/19
GENERAL LEGEND GENERAL LEGEND DA AME SPECIAL SPECIAL SPECIAL THE DA COLORI SUN'S E ANY SP TRANSL OVERSH	G CONTEX NDMENT M AREAS AREAS (H AMENDME ED TRANSL EYE DIAGRA	ASSING IDDEN) NT MASSING IS UCENT IN M, THEREFORE (RED) BEHIND LOUR MEANS ST BY
Client Client Key Plan Key Plan Zone 1	Northbrid Tel +61	binna Crescent de NSW 2063 424 144 610
Project 173 PACIFI SYDNEY Issuer	60 Carrir NSW 20	NAY NORTH
© Woods Bagot Project number 121089 Checked Approved MK JF Sheet title VIEW FROI 21ST OF AU Sheet number A-DA-94850 Status	UGUST _{Re}	Scale 1:250

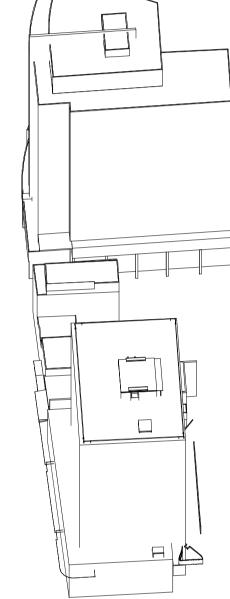


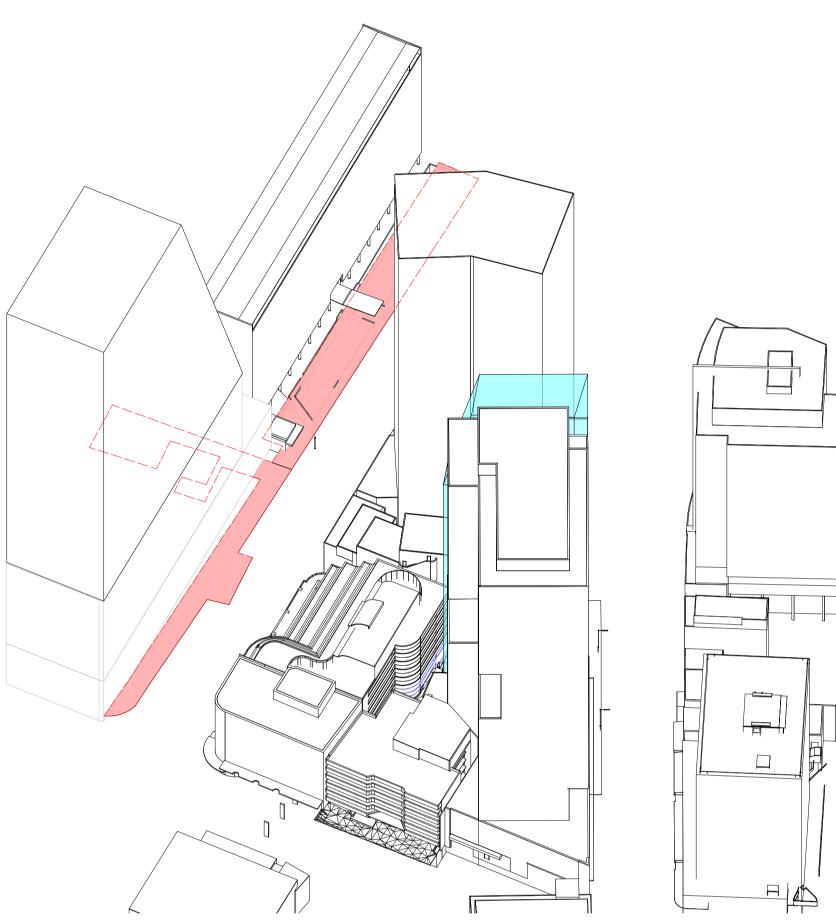
1 VIEW FROM SUN_21 Sep 12.00



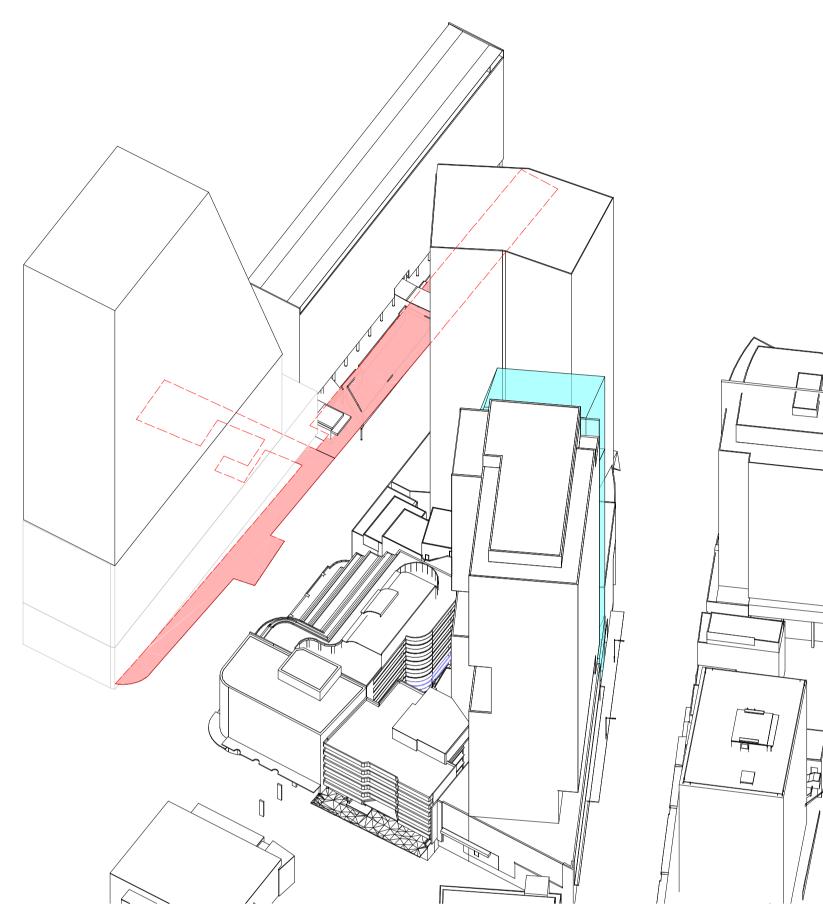
2 VIEW FROM SUN_21 Sep 12.15

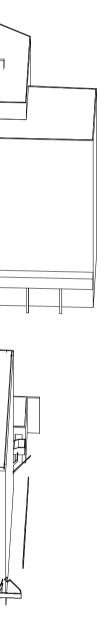
	evision history atus	Description ISSUE FOR AMENDED DA	Date 29/08/19	
• THIS C • THIS C SPECI	AL LEGEND EXIST AL LEGEND AL LEGEND DA A SPEC SPEC THE I COLC SUN' ANY TRAN OVEF	FING CONTE MENDMENT DIAL AREAS DIAL AREAS (I DA AMENDM DRED TRANS S EYE DIAGF SPECIAL ARE	MASSING HIDDEN) IENT MASSING I SLUCENT IN RAM, THEREFOF EA (RED) BEHINI OLOUR MEANS AST BY	IS RE D
Client	Zone 1	Ville Northburgroup Tel +6	onbinna Crescent ride NSW 2063 1 424 144 610	
SY Issuer WGG © Woods Project n	DNEY	60 Car NSW 2 Tel +6' Size check 25mm oved Sheet size	WAY NORTH	4
21S	ST OF	SEPTEM	DIAGRAMS F BER Revision 1	ΞC





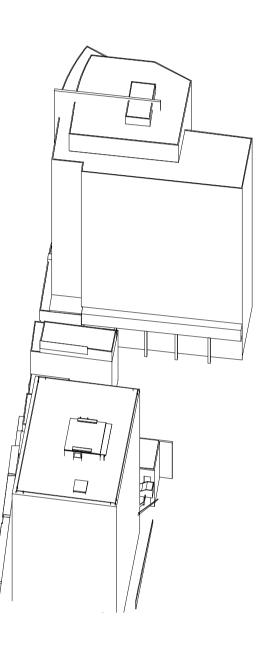


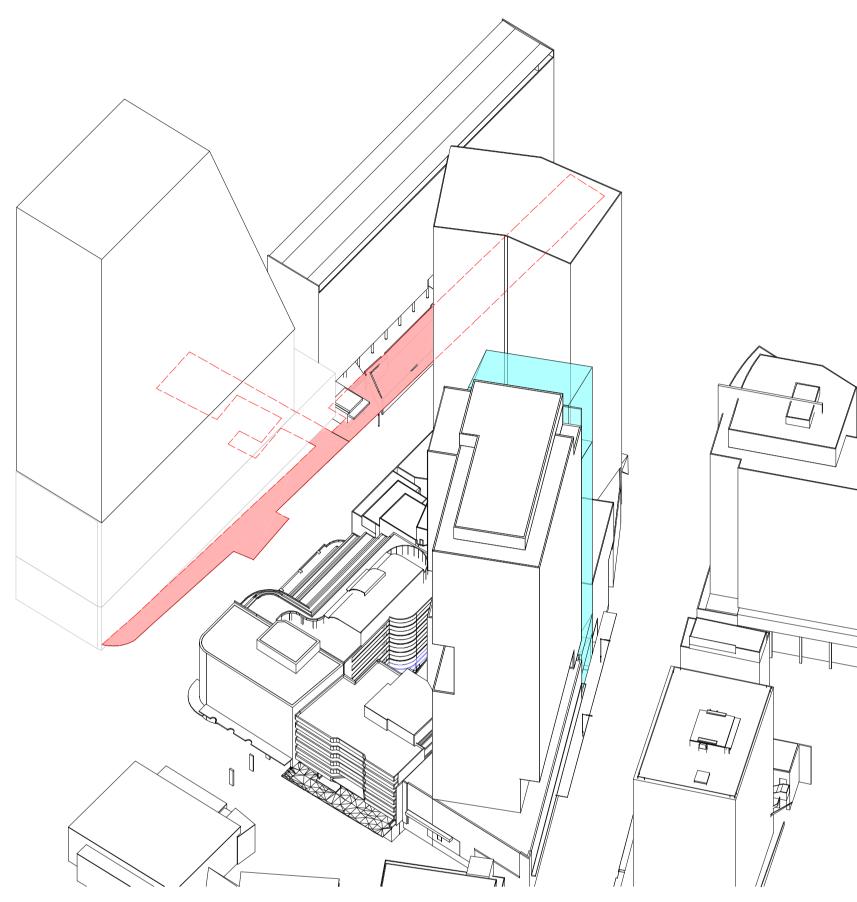




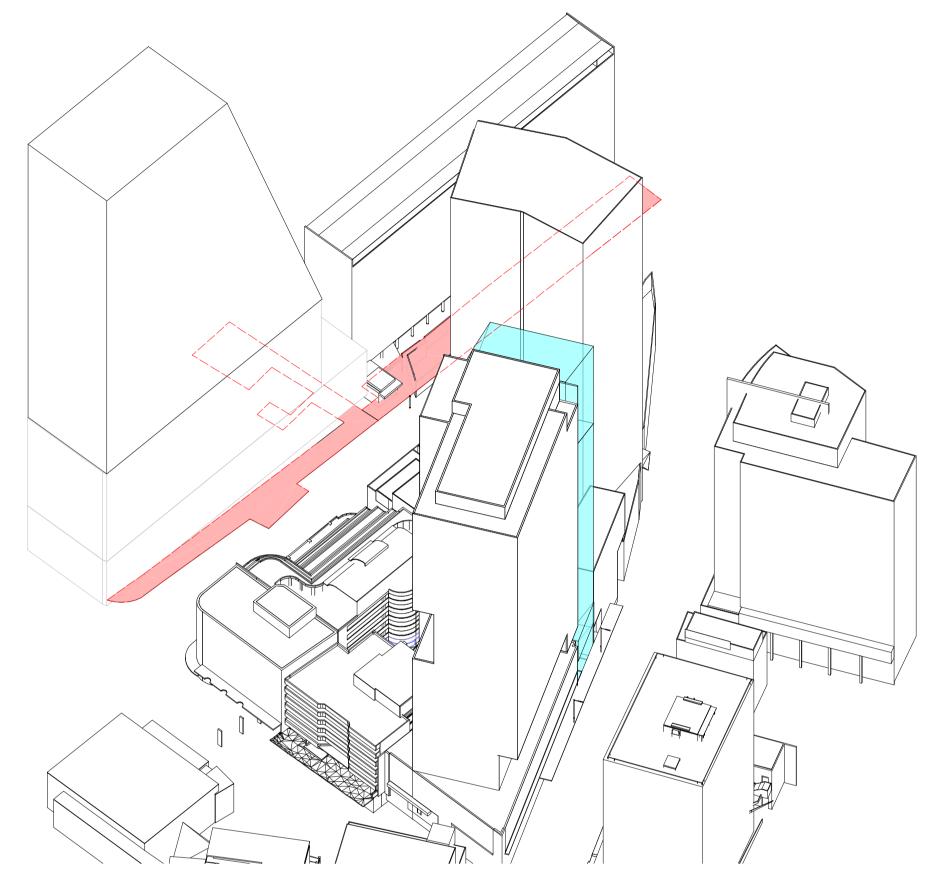



Recent revision history # Status	Description	Date
1	ISSUE FOR AMENDED DA	29/08/19
GENERAL NOTES • THIS DRAWING TO BE PR		
THIS DRAWING TO BE REL SPECIFICATIONS GENERAL LEGEND	AD IN CONJUNCTION WITH	ALL ARCHITECTURAL SCHE
	NG CONTEX 1ENDMENT I	
	AL AREAS AL AREAS (H	
THE D	A AMENDME RED TRANSI	ENT MASSIN
SUN'S ANY S	S EYE DIAGR PECIAL ARE SLUCENT CO	AM, THEREF A (RED) BEH
OVER	SHADOW CA OSED TOWE	AST BY
Cilent	le Northbri	nbinna Crescen de NSW 2063 424 144 610
	le Northbri	
Key Plan	le Northbri	de NSW 2063
Mavil	Northbri Tel +61	de NSW 2063
Key Plan	Northbri Tel +61	de NSW 2063 424 144 610
Key Plan Key Plan Zone 1 Project 173 PACIF	Northbri Tel +61	de NSW 2063 424 144 610
Key Plan	Northbri Tel +61	de NSW 2063 424 144 610
Key Plan Zone 1 Project 173 PACIF SYDNEY	Northbri Tel +61	de NSW 2063 424 144 610
Key Plan Zone 1 Project 173 PACIF	FIC HIGHV	de NSW 2063 424 144 610
Key Plan Key Plan Zone 1 Project 173 PACIF SYDNEY ISSUER WOODS	FIC HIGHV	de NSW 2063 424 144 610
Key Plan Zone 1 Project 173 PACIF SYDNEY IT3 PACIF SYDNEY	Northbri Tel +61	de NSW 2063 424 144 610
Key Plan Key Plan Zone 1 Project 173 PACIF SYDNEY ISSUER ISSUER COMOODS Bagot Project number 121089	Northbri Tel +61	de NSW 2063 424 144 610
Key Plan Zone 1 Project 173 PACIF SYDNEY ISSUER Control of the second Project number 121089 Checked Approve MK JF Sheet title	Northbri Tel +61	de NSW 2063 424 144 610 ome 2 ////////////////////////////////////
Key Plan Zone 1 Project 173 PACIF SYDNEY IT3 PACIF SYDNEY	Northbri Tel +61 Constant FIC HIGHV 60 Carri NSW 20 Tel +61 Size check 25mm ad Size check 25mm Sheet size A1	de NSW 2063 424 144 610 ome 2 ////////////////////////////////////
Key Plan Zone 1 Project 173 PACIF SYDNEY IT3 PACIF SYDNEY	Northbri Tel +61 Constant FIC HIGHV 60 Carri NSW 20 Tel +61 Size check 25mm ad Size check 25mm Sheet size A1	de NSW 2063 424 144 610





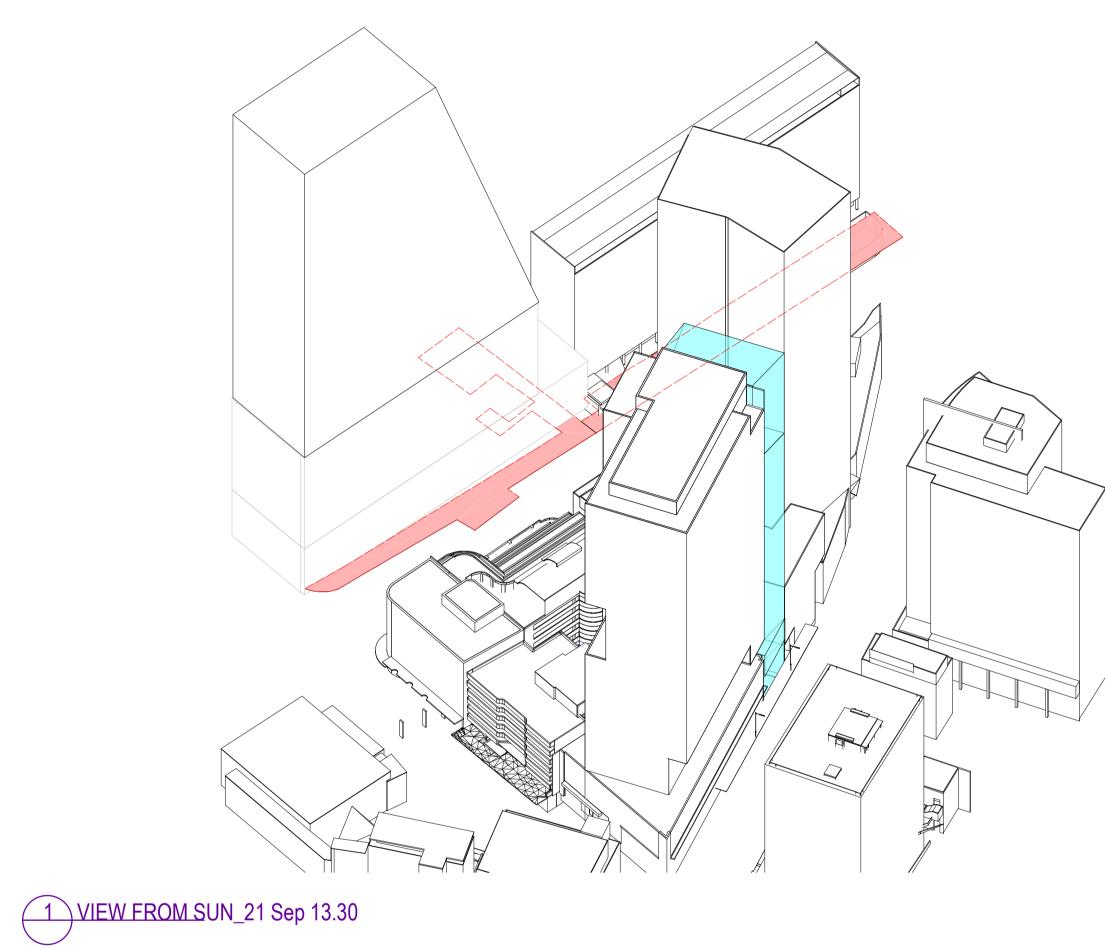


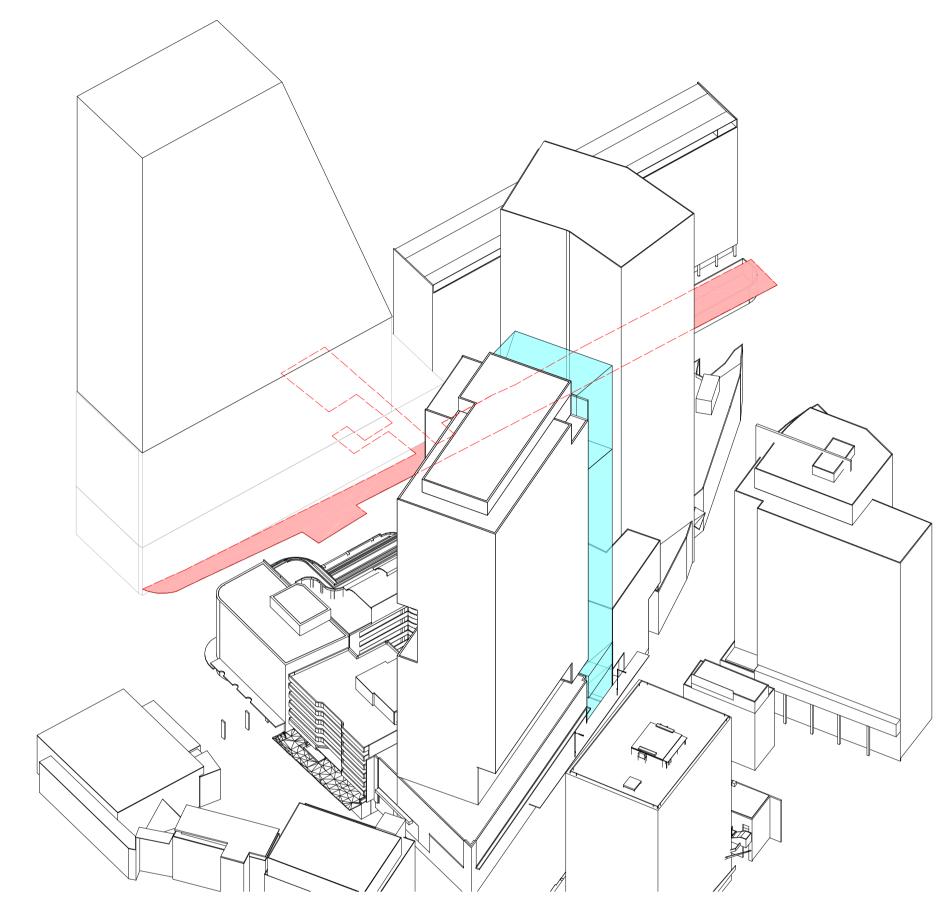






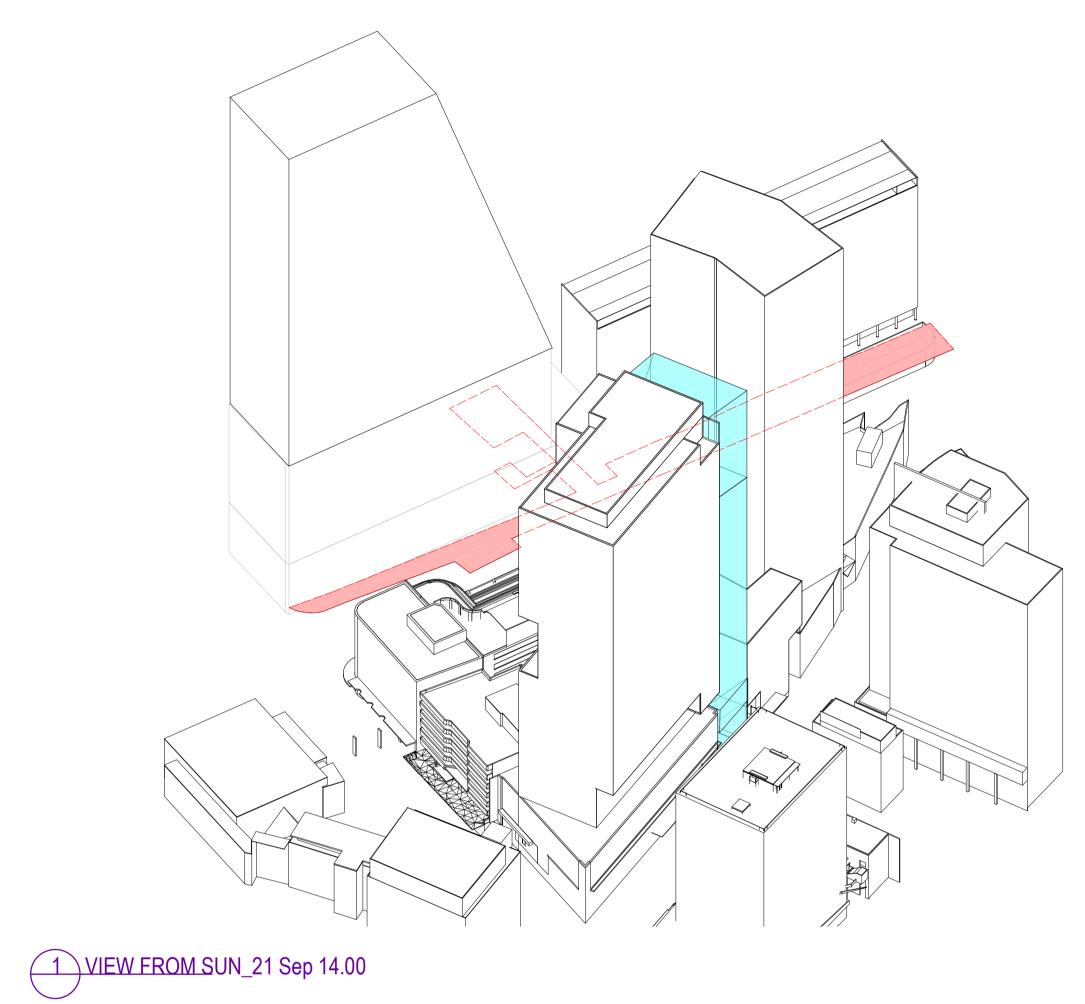
GENERAL LEGEND	PRINTED IN COLOUR READ IN CONJUNCTION WITH A TING CONTEXT MENDMENT M CIAL AREAS CIAL AREAS CIAL AREAS (H DA AMENDME ORED TRANSL ORED TRANSL SPECIAL AREA SPECIAL AREA SPECIAL AREA SPECIAL AREA SPECIAL AREA SPECIAL AREA SPECIAL AREA	T IASSING IDDEN) NT MASSIN UCENT IN M, THEREF A (RED) BEH LOUR MEAN ST BY
Client	/ille Northbrid	binna Crescent le NSW 2063 124 144 610
	Northbrid Tel +61 4	le NSW 2063
Key Plan Zone 1 Project	Ville Northbrid Tel +61 4 Zor Zor	le NSW 2063 424 144 610
Key Plan Zone 1 Project 173 PAC	Northbric Tel +61 4 Zon Zon Zon Zon Zon Zon Zon Zon Zon Zon	he NSW 2063 424 144 610 he 2 VAY NOR
Key Plan Key Plan Zone 1 Project 173 PAC SYDNEY ISSUER ISSUER VOODS Bagot Project number 121089	Northbric Tel +614	he NSW 2063 424 144 610 he 2 VAY NOR








	ascription Sue For Amended da	Date 29/08/19
SPECIFICATIONS GENERAL LEGEND DA AMI DA AMI SPECIA SPECIA THE DA COLOF SUN'S ANY SF TRANS OVERS	IG CONTEXT ENDMENT M L AREAS L AREAS (HIE AMENDMEN ED TRANSLU EYE DIAGRAI PECIAL AREA	DDEN) IT MASSING IS JCENT IN M, THEREFORE (RED) BEHIND OUR MEANS IT BY
Client	Ə Northbride	inna Crescent NSW 2063 24 144 610
Key Plan	Zone	AY NORTH
Issuer WOODSBACCOT. © Woods Bagot Project number 121089 Checked Approved	NSW 200	gton St, Sydney 0 9249 2500 /
MK JF	A1 M SUN DIA EPTEMBE	AGRAMS FO



Recent revision history # Status Descr 1 ISSUE	iption FOR AMENDED DA	Date 29/08/19
DA AMEN SPECIAL SPECIAL THE DA A COLORE SUN'S E ANY SPE TRANSLU OVERSH	CONJUNCTION WITH AL CONTEXT NDMENT M AREAS AREAS (HI AMENDME D TRANSLI YE DIAGRA	- IASSING DDEN) NT MASSING IS UCENT IN M, THEREFOR (RED) BEHIND LOUR MEANS ST BY
Client	Northbrid	pinna Crescent le NSW 2063 24 144 610
Key Plan	Zor	MILERSPR
SYDNEY	NSW 200	gton St, Sydney 00 9249 2500
© Woods Bagot Project number 121089 Checked Approved MK JF Sheet title VIEW FROM 21ST OF SE		

Date generated 29/08/2019 1:34:44 PM C:\Users\sydmkk\Documents\Autodesk\Revit\RAC2018\121089_116Miller_DA_R18_Mahsa.Karkhaneh.rvt



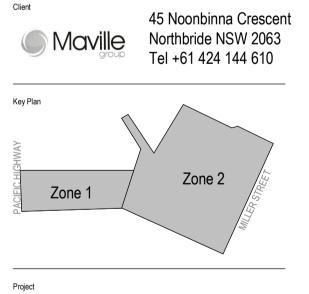
Rec	ent revision histor
# 1	Status

 Description
 Date


 ISSUE FOR DEVELOPMENT APPLICATION
 01/03/19

 ISSUE FOR AMENDED DA
 29/08/19

GENERAL NOTES • THIS DRAWING TO BE PRINTED IN COLOUR • THIS DRAWING TO BE READ IN CONJUNCTION WITH ALL ARCHITECTURAL SCHEDULES A __SPECIFICATIONS GENERAL LEGEND



173 PACIFIC HIGHWAY NORTH SYDNEY





 Clert
 45 Noonbinna Crescent

 Nothbride NSW 2063
 Tel +61 424 144 610

 Standard Standard
 Standard Standard

 Key Pen
 Zone 1
 Zone 2

 Votor Standard
 Zone 2
 Zone 2

 Votor

Recent revision history # Status

GENERAL LEGEND


Description ISSUE FOR DEVELOPMENT APPLICATION ISSUE FOR AMENDED DA

GENERAL NOTES

THIS DRAWING TO BE PRINTED IN COLOUR

THIS DRAWING TO BE READ IN CONJUNCTION WITH ALL ARCHITECTURAL SCHEDULES A
__SPECIFICATIONS_____

Date 01/03/19 29/08/19



Status